

FOR RECOMMENDATION

PUBLIC

OPEN SESSION

TO: UTM Campus Affairs Committee

SPONSORS: Luke Barber, Acting Chief Administrative Officer,

CONTACT INFO: cao.utm@utoronto.ca

PRESENTER: Mark Overton, Assistant Principal, Student Services & Dean of Student Affairs

mark.overton@utoronto.ca

DATE: February 1, 2024 for February 8, 2024

AGENDA ITEM: 2

ITEM IDENTIFICATION:

Capital Project (Level 3): Report of the Project Planning Committee for University of Toronto Mississauga Residence (Phase IX) – Project Scope and Sources of Funding

JURISDICTIONAL INFORMATION:

Pursuant to section 5.6.2 of the UTM Campus Affairs Committee's (UTM CAC) *Terms of Reference*, "the Committee considers reports of project planning committees for UTM capital projects and recommends to the UTM Council approval in principle of projects (i.e. site, space plan, overall cost and sources of funds) with a capital cost as specified in the *Policy on Capital Planning and Capital Projects*. The Business Board is responsible for approving any financing for individual projects and authorizing their execution within the approved costs."

According to section 1 a and b of the *Policy on Capital Planning and Capital Projects*, the UTM bodies will recommend approval to the Academic Board. For Level 3 capital projects, the Executive Committee of the Governing Council will then consider the recommendation of the Academic Board for endorsement and forwarding to the Governing Council for approval.

GOVERNANCE PATH:

- A. Project Planning Report, Total Project Cost, and Sources of Funding
 - 1. UTM Campus Affairs Committee [For Recommendation] (February 8, 2024)
 - 2. UTM Campus Council [For Recommendation] (March 4, 2024)
 - 3. Academic Board [For Recommendation] (March 7, 2024)
 - 4. Business Board [For Approval, Financing] (March 13, 2024)
 - 5. Executive Committee [For Endorsement and Forwarding] (March 26, 2024)
 - 6. Governing Council [For Approval] (April 4, 2024)

B. Execution of the Project:

1. Business Board [For Approval] (March 13, 2024)

PREVIOUS ACTION TAKEN:

UTM Campus Affairs Committee - Report of the Project Planning Committee for University of Toronto Mississauga Residence (Phase IX) – Total Project Cost and Sources of Funding

None.

HIGHLIGHTS:

Previous Action Taken by Administration

At the November 30, 2018, meeting of the Capital Project and Space Allocation (CaPS) Executive Committee, the project was brought forward, and Terms of Reference approved. At the June 8, 2020, CaPS Executive Committee meeting, the project was brought forward, and Request for Consultant Fees was approved to retain Consultants for Schematic Design through to Construction Documentation. At the February 23, 2023, CaPS Executive Committee meeting, the project was brought forward, and Request for Additional Consultant Fees was approved to continue design services and initiate Construction Management Pre-Construction Services required to complete the Construction Documents through to the Tender Phase. At the November 24, 2023, CaPS Executive Committee meeting, the project was brought forward, and the request for Early Works was approved to initiate demolition and site preparation for construction.

Background

The University of Toronto Mississauga (UTM) is a 225-acre campus located within the Regional Municipality of Peel, an area of significant population and economic growth. An increase in campus residential need is a result of a significant increase in student enrolment over the past decade, paired with increased interest in on-campus accommodation among a growing international student cohort. UTM's student population grew by ~4,600 headcount or 42%, with international students accounting for 60% of the growth. While this period saw expansion of physical infrastructure, there has been no new residence construction since the completion of Oscar Peterson Hall (OPH), or Residence Phase VIII, in 2007.

Student Housing & Residence Life (SHRL) at UTM can currently house approximately 10% of UTM's total undergraduate students. While it will remain primarily commuter, the UTM campus' attractiveness to students from beyond traditional commuter boundaries continues to grow, and additional residence capacity is necessary to enroll many of these academically talented students. At the same time, UTM wishes to maintain a healthy mix of first year and upper-years students for the mentorship experiences that strengthen community and facilitate success.

In 2016 Student Housing & Residence Life (SHRL) at UTM completed a <u>Student Housing Master Plan</u>. The Focus 15 Plan details the long-term capital renewal plan for our residence facilities. Consultation for the master plan included SHRL Staff, University of Toronto Mississauga Student Union, residence students, and staff from various departments at UTM which included the Chief Administrative Officer and the Vice-President and Principal. It also details the expected demand for residence spaces long-term and outlines plans for residence expansion. Simultaneously, the University of Toronto Mississauga has been strategically planning for overall campus development through the <u>UTM Campus Master Plan 2021</u>. The Campus Southwest Precinct, as outlined in this master plan, includes lands fronting onto Residence Road between the northern and central access points to campus, with significant frontage along Mississauga Road. The existing precinct contains low-rise townhouse units, low and mid-rise campus housing buildings, and surface parking lots, including notable residences such as Schreiberwood Residence, Roy Ivor Hall, McLuhan Court Residence, Oscar Peterson Hall, and the P6 and P7 parking lots.

The Campus Southwest Precinct, with its potential for increased density and ongoing redevelopment initiatives, aligns seamlessly with our proposal for a new residence building. This strategic location, north of Oscar Peterson Hall, not only adheres to the Campus Master Plan's vision for increased density but also enhances the streetscape design and open spaces within the precinct. As part of our commitment to meeting the evolving needs of the university community, our proposed residence building contributes to the positive and inclusive living experience for both upper-year and graduate students. By aligning our residence facilities with the broader vision outlined in the Campus Master Plan, we ensure that our campus development integrates seamlessly with the University of Toronto Mississauga's overarching goals and aspirations.

The development of the residence building at UTM serves as an embodiment of the <a href="https://www.ncbi.nlm.nih.google-color: bull-nih.google-color: bull-nih.

SHRL has been able to meet the University of Toronto's commitment to a first-year residence guarantee. However, with increasing first-year enrollment there are limited residence spaces available for upper year students and fewer for graduate students.

Residence space at UTM plays a very important role in U of T's internationalization strategy with more than 50% of the residence population being international students. In addition, UTM has approved the enrollment of an additional 100 international students in the 2023-2024 academic year. Historically, UTM was able to offer a 4-year international housing guarantee. This offering is no longer practical given our first-year guarantee commitment.

With the proposed residence construction, UTM anticipates continuing its ability to offer a first-year guarantee for the medium-term. Research has shown that living in residence has a positive impact on grades, better retention to 2nd year, and higher persistence to graduation. Graduation rates for international students at UTM residences 14% higher than their international peers living off-campus.

Highlights

UTM is proposing a new 6-storey 400-resident building (6,538 nasm / 10,088 gsm), adjacent to Oscar Peterson Hall (OPH) to cluster first-year residence housing to make efficient use of the existing cafeteria, residence services desk and staff offices. The style will be traditional, designed around bringing first-year students together in communities. The building will help continue UTM's first-year guarantee and will provide better availability for upper-year students as well. The building is anticipated to have 50% double rooms and 50% single rooms. Student residence dons will occupy single rooms and work in a ratio of one don per 25 students. The space planning for the residence will support SHRL's increased emphasis on living-learning communities, interaction/engagement and supporting student learning outside the classroom.

The project space requires demolition of one row of townhouses consisting of 36 dormitories (Schreiberwood G) for a net gain of 364 beds. This demolition work is planned to begin during an early works phase scheduled for early 2024.

The new dormitories consist of 115 single bedrooms at 14.5 nasm per room, 135 double bedrooms at 12.9 nasm per room as well as 15 don bedrooms which are 14 nasms per room. All single dormitories as well as the don bedrooms will be fully accessible.

Residence floors will include lounge and study areas on every level for a total of 942 nasm. Amenity spaces on the ground/main floor will include residence support spaces that will be used by residents across UTM's Student Housing & Residence Life system: a 120-person multi-purpose event space for community gatherings, special events, and regular programming, plus a main lobby, a music room, vending and laundry facilities, a modest community kitchen and lounge, and storage for programming materials, recycling, and waste. The main level amenities total 767 nasm.

The residence building has been designed to achieve at a minimum LEED® Silver best practice shadowing with a

UTM Campus Affairs Committee - Report of the Project Planning Committee for University of Toronto Mississauga Residence (Phase IX) – Total Project Cost and Sources of Funding

desire to meet the new building performance targets set out in this standard. The following sustainability features have been incorporated into the design of the residence building:

- High performance triple pane glazing with thermally broken frames.
- Optimized shading across the entire façade and building massing with long side facing south.
- High performance lighting design (space-by-space lighting power densities 20% lower than those prescribed by ASHRAE 90.1-2013 for all spaces, except bedrooms).
- Advanced occupancy-based lighting controls, daylight dimming, and demand control ventilation in common spaces.
- Decoupled systems to address ventilation and zone sensible loads more efficiently.
- Enthalpy recovery wheels with 85% overall effectiveness.
- On a per-bed basis, the proposed building has 50% lower energy and 70% lower greenhouse gas
 emissions compared to the archetype, representing a more efficient use of resources. The low energy use
 intensity is primarily a result of aggressive targets for lighting energy, heating energy, cooling energy and
 domestic hot water.

The project delivery method for the residence is Construction Management. Input from the Construction Manager is intended to mitigate some cost and schedule risks.

Currently, the City of Mississauga is reviewing the Site Plan Application.

Schedule

The targeted project schedule is as follows:

CaPS Exec Approval for Consultant Fees

RFP & Consultant Selection

Consultant Award

Design & Construction Documents

Municipal Approval start

Construction Documents 50% Completion

CaPS Exec Approval for additional consultant fees and CM fees

Full Governance Approval submission (Cycle 4)

Subcontractor and Supplier Tender Early Works / Site Preparation

Construction Start

Occupancy

June 8, 2020

July – December 2020

December 2020

January – September 2021

December 2022 (Pre-Site Plan

Application Submission)

January 2023

February 23, 2023

January 26, 2024

February 2024 February 2024

April 2024

August 2026

FINANCIAL IMPLICATIONS:

Discussion of overall costs and sources of funds can be found in the *in-camera* (Item 11) document for this project.

RECOMMENDATION:

Be It Recommended:

THAT the project scope of the University of Toronto Mississauga (UTM) Residence (Phase IX), as identified in the Report of the Project Planning Committee for the UTM Residence (Phase IX), dated January 26, 2024, be approved in principle; and,

UTM Campus Affairs Committee - Report of the Project Planning Committee for University of Toronto Mississauga Residence (Phase IX) – Total Project Cost and Sources of Funding

THAT the project totaling 6,538 net assignable square metres (nasm) and 10,088 gross square metres (gsm), be approved in principle, to be funded by UTM Residence Construction Reserve, UTM Operating Reserve, and Financing.

DOCUMENTATION PROVIDED:

 Report of the Project Planning Committee for the University of Toronto Mississauga Residence (Phase IX) (January 26, 2024)

Report of the Project Planning Committee for University of Toronto Mississauga Residence (Phase IX)

January 26, 2024

Office of University Planning - University Planning, Design and Construction UTM Facilities Management & Planning

I.Executive Summary

Student Housing and Residence Life (SHRL) at UTM, has seen an increase in residence demand over the past number of years. While overall demand has slightly fallen due to the COVID-19 pandemic, SHRL saw its highest application numbers to date with 2,444 applications for 1,179 available residence spaces during the 2021-2022 academic year. SHRL is anticipating demand to continue to increase due to the low availability of off-campus housing, UTM enrollment to increase, and a higher percentage of on campus housing inventory that is fully renovated.

The bulk of this growth is from out-of-province and international students that seek on-campus student housing and related supports to help in transitioning to the local community. The University has a first-year residence guarantee that supports students in their transition to university studies by placing them near their academic activities, library resources, support services and engaging programs.

Residence Phase IX (RPHIX) will focus on a first-year residence student population in order to maintain its commitment to UofT's first-year residence guarantee for newly admitted high school students. UTM is anticipated to fall short of meeting UofT's guarantee of on-campus housing for first-year students as of Fall 2024. The 2021-2022 academic year was the first year that students remained on the waitlist into January, at which time SHRL was forced to cancel those outstanding applications. Students indicated they still needed housing as the inventory for off campus housing in Mississauga is limited.

The new 400 bed residence (6,538 nasm, or 10,088 gsm) will consist of 95% first-year students, with a modest number of additional spaces allocated to upper-year students employed by Student Housing & Residence Life in a supervisory, mentoring, and community development capacity, primarily as student dons.

The proposed program consists of 400 beds with a mix of 50% double rooms and 50% single rooms. Student dons will occupy single rooms and work in a ratio of one don per 25 students. In addition, there is one live-in Residence Life professional who oversees the dons and residence programming and will respond to emergencies as they arise. The ground floor includes residence support spaces that will be used by residents across UTM's Student Housing & Residence Life system, including a 120-person multipurpose event space for community gatherings, special events, and regular programming. It will also include common laundry facilities. The building does not include dining or administrative service spaces as occupants will access these facilities in the adjacent Oscar Peterson Hall.

In 2020, the University retained Brook McIlroy (BMI) to prepare an updated Campus Master Plan, a long-term (10-15 year) vision for the UTM campus. The Master Plan, which was completed in 2021, is a critical resource to help guide capital projects and phasing decisions. The proposed massing studies and location of site included in this report are consistent with the Master Plan.

The proposed site is adjacent to Oscar Peterson Hall (OPH), occupying the existing P6 Parking Lot to the northwest as well as one row of existing townhouses (Shreiberwood Residences Townhouse Complex G), both of which will be demolished for the anticipated project. The main entrance of RPHIX will be off Residence Road. The entry doors are located under the covered passageway which allows for more than one "front door", providing access to a 120 person event space and enables wider-community oriented programs of the building in addition to more academic areas. There is also an existing pedestrian network around the project that relies heavily on a path that connects Parking Lot #6/OPH with the Campus Core. This pedestrian path gives the proposed residence the potential to act as a gateway to the residential sector of the campus.

Table of Contents

I.	Executive Summary	2
	Table of Contents	3
II.	Project Background	5
II.	Project Background	5
	a) Membership	
	o Previous Contributing Members:	
	b) Terms of Reference	
	c) Occupant Profile	
	d) Background Information	7
III.	Project Description	8
	a) Vision Statement	8
	b) Statement of Academic Plan	
	c) Space Requirements, Program and Functional Plan	9
	o Space Requirements	9
	O Space Program	9
	o Non-assignable Space	11
	o Functional Plan	11
	d) Building Considerations	
	o Standards of construction	
	 Key Building Components and Systems. 	
	Mechanical / Electrical and Data	
	o Sustainability design and energy conservation	
	o Utility Performance Requirements for Capital Projects	
	o Energy	
	o Accessibility	
	o Personal safety and security	
	O Building Access Systems	
	o CCTV and Related Systems	
	o Environmental Health and Safety	
	o Servicing (including Garbage, Recycling and Deliveries)	
	o Acoustics	
	o Signage, donor recognition	
	O Non-Assignable Space	
	e) Site Considerations	
	O Site context	
	Master Plan Zoning Regulations	
	D '11' C' C 'C II ' O A 1 1 ' 1 A	
	T 1 10 0 P	
	Candscape and Open Space Requirements Soil Condition	
	Noise and Vibration Restrictions	
	Fibre Connectivity	
	f) Site Access	
	Main Entry and Pedestrian Routes	
	Vehicular Access	40

	0	Servicing and Fire Access	40
	0	Hazardous Waste Disposal	41
	g) Campu	s Infrastructure Considerations	41
	0	Utilities (district energy system, gas, electrical service, emergency power, water)	41
	0	District Energy System (Heating and Cooling)	
	0	Gas Service	42
	0	Emergency and Back-up Power	42
	0	Domestic Water	
	0	Vehicular Parking	43
	0	Bicycle parking	44
	h) Second	lary Effects	44
	i) Schedu	ıle	45
IV.	Resource	Implications	45
		Project Cost Estimate	
		ing Costs	
	c) Fundin	g Sources	46
I.	Appendic	es	46
	L L -11-01-0		

II. Project Background

a) Membership

Deborah Brown, Chief Administrative Officer, Office of the Vice President & Principal, UTM

Mark Overton, Dean of Student Affairs & Assistant Principal, Student Services (Co-Chair)

Chad Nuttall, Assistant Dean of Students and International Initiatives, UTM

Brian Cunha, Director, Student Housing & Residence Life, UTM*

Vicky Jezierski, Executive Director, Hospitality & Ancillary Services, UTM

Christine Burke, Assistant Vice-President, University Planning, UPDC

David Sasaki, Managing Director, University Planning, UPDC*

Jordan Breccia, Planner, University Planning, UPDC

Ed Bush, Project Management Consultant, UPDC*

Luke Barber, Executive Director, Digital & Physical Infrastructure, UTM FMP & I&ITS

Ahmed Azhari - Managing Director, Operations, Sustainability, and Asset Management, UTM FMP

Muhanad Sidek, Managing Director, Planning, Design and Construction, UTM FMP*

Jason Kwok, Director, Construction and PMO, UTM FMP*

Monika Farrell, Assistant Director, Planning and Design, UTM FMP

Bernard Hau, Senior Facilities Planner, UTM FMP*

Maria Codispoti, Manager, Project Administration and Technical Services, UTM FMP*

Previous Contributing Members:

Saher Fazilat, Chief Administrative Officer (Co-Chair), Office of the Vice President & Principal, UTM

Tammy Cook, Executive Director, Facilities Management & Planning (FMP), UTM

Susan Senese, Interim Chief Administrative Officer, Office of the Vice President & Principal, UTM

Lorretta Neebar, Registrar, Director of Enrollment Management, UTM

Saba AlSaady, Planning Specialist, UTM FMP

Ashwin Rodrigues, Senior Project Manager, UTM FMP*

Simisolacluwa Ogunsina, Undergraduate Student, UTM

Adam Snyder, Undergraduate Student, UTM

Sarah Hinves, Senior Planner, University Planning, UPDC

Sean O'Molloy, Senior Project Manager, UPDC

Maroun Abou Chacra, Senior Project Manager, UPDC*

b) Terms of Reference

- 1. Make recommendations for a detailed space program and functional layout for the new residence building.
- 2. Demonstrate that the proposed space program will be consistent with the Council of Ontario Universities' and the University's own space standards and guidelines.

^{*} Denotes that the member was added since the initial TOR Approval in 2019 by the CaPS Executive Committee

- 3. Demonstrate that the proposed space program will be consistent with accepted standards in campus housing.
- 4. Determine the secondary effects of the project, including site elements, space reallocations, and the impact on the delivery of programs, activities, and services during construction.
- 5. Address campus-wide planning directives as set out in the UTM Campus Master Plan, open space plan, urban design criteria and site conditions.
- 6. Identify all equipment, furnishing necessary to the project and their related costs.
- 7. Identify all data, networking, AV and communications requirements and their related costs.
- 8. Identify all security, occupational health and safety and accessibility requirements and related costs
- 9. Project approval will be conditional upon cost of project and financing model. Consider alternative financing structuring options, demonstrating through a cost/benefit analysis the tradeoffs of various financial models.
- 10. Demonstrate a formal comparison of project needs, costs per bed, and projected balance of first and upper year student occupancy.
- 11. Identify specific sustainability goals, including energy efficiency goals for this project.

 Recommendations for goals should also be cost effective and incorporate proven best practices.
- 12. Determine a total project cost estimate [TPC] including costs of implementation in phases if required, identified secondary effects, and any requirements for improvements to services and infrastructure upgrades to the site.
- 13. Identify all sources of funding for capital and operating costs.
- 14. Complete Project Planning Report by November 2023.

c) Occupant Profile

UTM's new residence will focus on a first-year residence student population in order to maintain its commitment to UofT's first-year residence guarantee for newly admitted high school students. The new 400 bed residence will house 95% first-year students, with a modest number of additional spaces allocated to upper-year students employed by Student Housing & Residence Life in a supervisory, mentoring, and community development capacity, primarily as student dons. The building will be traditional in style with a mix of 50% double rooms and 50% single rooms. Student dons will occupy single rooms and work in a ratio of one don per 25 students. There will be one live-in Residence Life professional who oversees the dons and residence programming, and will respond to emergencies as they arise.

The ground floor will include residence support spaces that will be used by residents across UTM's Student Housing & Residence Life system, including a 120-person multi-purpose event space for community gatherings, special events, and regular programming. It will also include common laundry facilities. The building does not include dining or administrative service spaces as occupants will access these facilities in the adjacent Oscar Peterson Hall.

The residence will be designed around bringing first-year students together in 25-person communities. The space planning will support SHRL's increased emphasis on living-learning communities, interaction/engagement and supporting student learning outside the classroom.

d) Background Information

The University of Toronto Mississauga (UTM) is a 225-acre campus located within the Regional Municipality of Peel, an area of significant population and economic growth. An increase in campus residential need is a result of a significant increase in student enrolment over the past decade, paired with increased interest in on-campus accommodation among a growing international student cohort. UTM's student population grew by ~4,600 headcount or 42%, with international students accounting for 60% of the growth. While this period saw expansion of physical infrastructure, there has been no new residence construction since the completion of Oscar Peterson Hall (OPH), or Residence Phase VIII, in 2007.

Student Housing & Residence Life (SHRL) at UTM can currently house approximately 10% of UTM's total undergraduate students. While it will remain primarily a commuter campus, the UTM campus' attractiveness to students from beyond traditional commuter boundaries continues to grow, and additional residence capacity is necessary to enrol many of these academically talented students. At the same time, UTM wishes to maintain a healthy mix of first-year and upper-year students for the mentorship experiences that strengthen community and facilitate success.

In 2016 Student Housing & Residence Life (SHRL) at UTM completed a Student Housing Master Plan. The Focus 15 Plan details the long-term capital renewal plan for our residence facilities. It also details the expected demand for residence spaces long-term and outlines plans for residence expansion. SHRL has been able to meet the University of Toronto's commitment to a first-year residence guarantee. However, with increasing first-year enrollment there are limited residence spaces available for upper year students and fewer for graduate students. Studies suggest that upper year students can still benefit from living in residence. The research also shows that they can have positive impacts on the residence community, including peer support, mentorship and modelling positive behaviours.

At the November 30, 2018 meeting of the Capital Project and Space Allocation (CaPS) Executive Committee, the project was brought forward and the Terms of Reference approved.

Student Housing and Residence Life (SHRL) at UTM has seen an increase in residence demand over the past number of years. While the demand fell during the years of 2019-2020 and 2020-2021 due to the COVID-19 pandemic, SHRL is anticipating demand to continue to increase due to the low availability of off campus housing, the increase of UTM student enrollment, and a higher percentage of on campus housing inventory that is fully renovated.

At the June 8, 2020, Capital Project and Space Allocation (CaPS) Executive Committee meeting, the project was brought forward, and Request for Consultant Fees was approved to retain Consultants for Schematic Design through to Construction Documentation.

In January 2021, Montgomery Sisam Architects, Christensen & co. along with sub-consultants were retained to prepare Schematic Design through to Construction Documentation.

At the February 23, 2023, Capital Project and Space Allocation (CaPS) Executive Committee meeting, the project was brought forward, and Request for Additional Consultant Fees was approved to continue design services and initiate Construction Management Pre-Construction Services required to complete the Construction Documents through to the Tender Phase.

At the November 24, 2023, Capital Project and Space Allocation (CaPS) Executive Committee meeting, the project was brought forward, and Request for Early Works Services was approved to maintain a

prompt schedule and allow sufficient time to prepare a robust Project Execution Plan, inclusive of a detailed project schedule and construction cost estimate.

Residence space at UTM plays a very important role in UofT's internationalisation strategy, with more than 50% of the residence population being international fee-paying students. Historically, UTM was able to offer a 4-year international housing guarantee. This offering is no longer practical given our first-year guarantee commitment.

UTM is anticipated to fall short of meeting UofT's guarantee of on-campus housing for first-year students as of Fall 2023. Given residence's importance as a positive recruitment factor, particularly for those from out of province or out of country, an inability to meet the guarantee with actual on-campus housing is likely to have significant detrimental recruitment impacts, particularly on prospective new international students. The alternatives of meeting the guarantee through off-campus hotel-based housing and/or buying out students holding a guarantee (to incentivize renting off-campus or remaining in family homes), when used in similar situations elsewhere at UofT, have had negative consequences in enrolment, retention, and engagement.

With the proposed new residence construction, UTM anticipates the continued ability to offer a first-year guarantee for the medium-term. Research has shown that living in residence has a positive impact on grades, better retention to 2nd year, and higher persistence to graduation. Graduation rates for international students at UTM residences are 14% higher than their international peers living off-campus.

III. Project Description

a) Vision Statement

An extensive list of core principles for the building has been developed to help guide this project. These principles have been developed to focus the project on design elements that will best develop student communities. These principles have informed the space program to ensure appropriate spaces for engagement, learning outside the classroom and living in a community.

The principles focus the project on the single function of this building as a student residence. The design should:

- serve first-year students and facilitate the associated supports and services they need
- ensure appropriate community spaces
- leverage the context of the site
- ensure residents feel safe and secure
- incorporate universal design principles to ensure an inclusive environment where students with disabilities have full access to the building amenities and services.

Central to life in the building is the floor lounge. These common rooms and kitchens will be centrally located, on each floor, to encourage interaction and community development.

b) Statement of Academic Plan

"The University's purpose in relation to student housing is to encourage the development of high-quality communities on and off-campus that support the academic and educational aims of the University community. To this end, student housing shall be administered in a manner that promotes safe, secure and stimulating environments that are conducive to students' academic success and personal growth, and foster a sense of community, civic responsibility, and an appreciation of the diversity of the University community."

UofT Policy on Student Housing, Preamble, 2006

There is a significant demand for undergraduate housing at UTM. A recent analysis indicated sufficient demand to build up to 900 beds. The bulk of this demand growth is from out-of-province and international students that seek on-campus student housing and related supports to help in transitioning to the local community. The University also has a first-year residence guarantee that supports students in their transition to university studies by placing them in close proximity to their academic activities, library resources, support services and engaging programs.

UTM currently houses first-year students in all building types – traditional dormitory, apartment or suite style and townhouses. Student Housing & Residence Life aims to house as many first-year students as possible in residence halls, which provide a more appropriate first-time residence experience.

The construction of this residence will increase the number of residence spaces at UTM by 364 beds. The new building will house 400 beds while 36 existing beds will be demolished from the Shreiberwood Townhouses.

c) Space Requirements, Program and Functional Plan

Space Requirements

Precedent studies were conducted and buildings such as Roy Ivor Hall, Erindale Hall, Oscar Peterson Hall and a recent residence completion at the University of Waterloo were analyzed to determine the best ratio of dormitories to dons, as well as the number of supporting spaces per dormitory. Based on the existing UofT residences across the 3 campuses, the analysis found that on average, residence spaces such as dormitories make up 66.31% of a residence building while service spaces take up 6.32%. Common spaces were low at only 0.20% and non assignable spaces taking up another 25.57% on average. The new Waterloo University precedent contained more favorable ratios of common spaces to living spaces as the building provides many opportunities for students to meet, socialize and create communities. Residence spaces at Waterloo make up 46.87% of the building while common areas are increased to 15.82%. The remaining service spaces and non assignable spaces make up 2.51% and 23.72% respectively.

Space Program

COU

The typology of the spaces and their size for this project was calculated by the number of users and precedent studies of residences across the university campuses. The Council of Ontario Universities (COU) guidelines were not incorporated as dormitories fall under living spaces and do not reside in any

academic subheadings. The remainder of the support space nasm was calculated based on precedent studies.

Space

The total project area is 6,538 nasm, or 10,088 gsm with a gross-up factor of 1.54.

Private Dorms & Shared Amenities include; Bedrooms, Accessible Bedrooms, Study Rooms (Quiet & Informal) and Standard and Accessible Washrooms assigned for building users (students use) only. These rooms are located away from common spaces and occupy the upper levels of the building.

Room	Description	Nasm per Room	# of Rooms	Total Area (nasm)	Bed Count
Dormit	ory Bedrooms				
17.1	Single Bedroom (Accessible)	14.5	115	1,668	115
17.1	Don bedroom Single (Accessible)	14	15	210	15
17.1	Double Bedrooms	12.9	135	1,747.2	270
	SUBTOTAL – Dormitory		266	3,971	400
<u>Dormit</u>	ory Washrooms				
17.2	Standard Bath / Washrooms	6.8	85	576	
17.2	Accessible Bath / Washrooms	11.4	15	171	
	SUBTOTAL - Dorm Washrm		100	747	
Don's	Amenities				
17.1	Living / Meeting Room - Don	7.4	15	111	
	SUBTOTAL - Don Amenity		15	111	

Common spaces to be used by the residents and student guests will consist of the Main Lobby, an Event Space, two Conference Rooms, a Music Room, and a Laundry Room assigned for building occupants only.

Building Support Spaces, such as Storage and Garbage Rooms, will be located on the first level and will require direct access to the exterior.

Room	Description (continued)	Nasm per Room	# of Rooms	Total Area (nasm)	Bed Count
Common Facilities / Communications					
17.2	Common Room	117.6	5	588	
14.2	Study Room - Quiet	18.1	10	181	
14.2	Study Room - Informal	27.2	5	136	
12.1	Communications Closet	7.4	5	37	
	SUBTOTAL - Common Space		25	942	
Main L	evel Amenities				

7.1	Vending Machine Area	4	1	4	
11.1	Conference Room	22.5	2	45	
11.2	Student/Event Space	223	1	223	
11.2	Event Space Storage	15	1	15	
12.1	Communications Room	27	1	27	
12.1	Security Closet	15	1	15	
12.2	Storage	84	1	84	
17.1	Staff Apartment	56	1	56	
17.2	Main Lobby - Common Lounge	164	1	164	
17.2	Music Room	42	1	42	
17.2	Laundry Room	46	1	46	
17.2	Garbage Room	46	1	46	
	SUBTOTAL - Main Level		13	767	
Total I	Building (NASM)			6,538	
Total Building GSM			1.54	10,088*	

^{*} The GSM does not include the penthouse.

The building is slab on grade and does not contain any below grade spaces. However, due to the sloped topography of the site, a portion of the ground floor which houses the Electrical, Mechanical, and Water Entry Rooms is sunken below the exterior grade.

Non-assignable Space

Included in the project are non-assignable elements that are not specifically described in the Space Program. Non-assignable spaces include: corridors, stairs, elevators, mechanical spaces, etc. These areas are listed in Non-Assignable Space section of this document and included in the gross-up factor of 1.54.

Functional Plan

The building is composed of a ground floor level that houses common spaces, five (5) upper levels of private quarters, and a penthouse for mechanical and electrical utilities. It is preferable to have the high-voltage electrical room placed on the first level for easy connection to the main campus infrastructure.

Placing all the private suites in the levels above provides privacy and security to the residents. The Don's suites, common rooms, study rooms, and kitchens are oriented on each level to maximize interaction and reinforce community. Considerations for quiet spaces provide students the ability to study outside their dormitories.

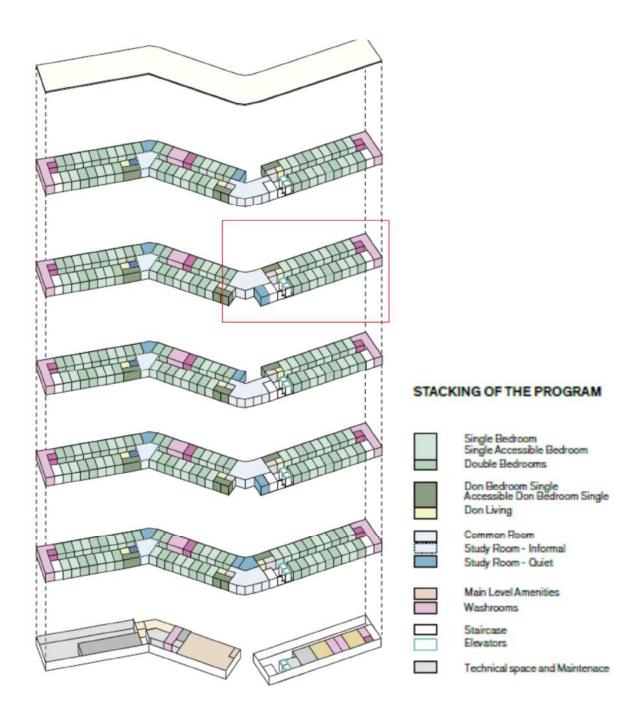


Figure 1.3 Building Stacking Opportunities (Christensen & Co/ Montgomery Sisam)

Washroom facilities are located at the two ends, as well as the middle, of the building and provide stacking opportunities as shown in the stacking diagrams.

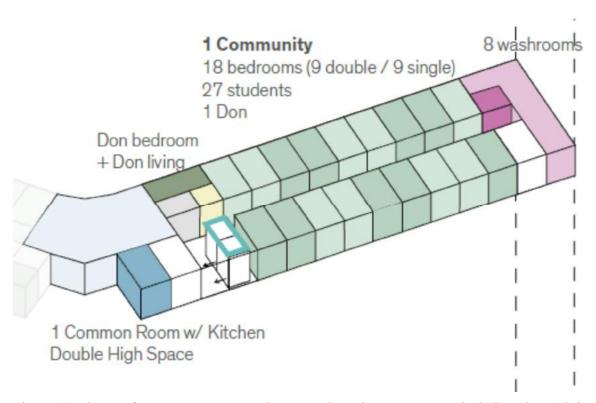
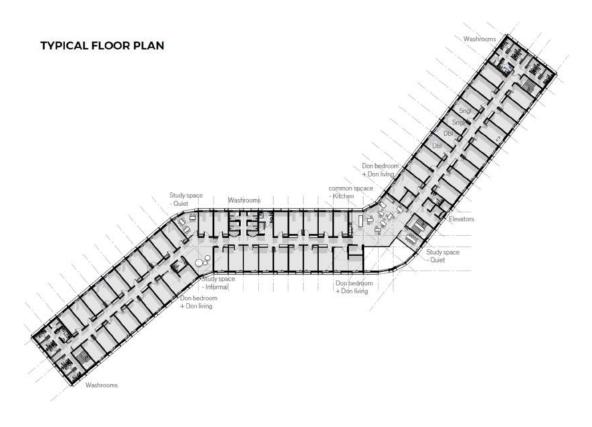
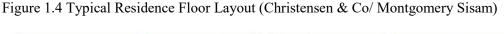


Figure 1.3 Cluster of Common Rooms, Bedrooms and Washrooms on a Typical Floorplate (Christensen & Co/ Montgomery Sisam)





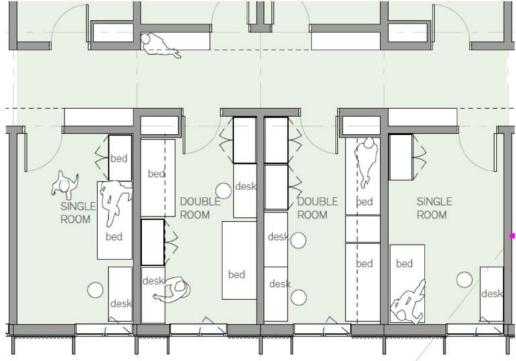


Figure 1.5 Suite Typologies; Single, Double and Accessible Suite Layouts (Christensen & Co/Montgomery Sisam)

d) Building Considerations

Standards of construction

UTM's recently constructed buildings (the Maanjiwe nendamowinan Building, Deerfield Hall, the Innovation Complex, the Instructional Centre, the Terrence Donnelly Health Sciences Complex, and the Hazel McCallion Academic Learning Centre) and those that are currently in design and construction (the F2 Building and the New Science Building), have evolved from basic, functional forms that are evident in earlier structures, such as the existing William G. Davis Building and the former North Building. These recent buildings consistently demonstrate design excellence and can be considered as not only architectural benchmarks, but also as representative of the general standards of construction quality and level of finish for the New Student Residence building.

Durability and functionality of interior spaces are critical. The Claudette Millar Hall at the University of Waterloo (opened in 2017) served as an example for spatial planning and for construction. Composed of hollow core slab and steel beam structure, the building was built on time and budget. The partitions throughout the building consist mainly of Concrete Masonry Units for durability and acoustics. Note: many student residences built in the Ontario post-secondary system use concrete block construction to reduce sound transmission and add durability. It is the intent of Residence Phase IX (RPHIX) to use a cast-in-place reinforced concrete structural system with concrete block construction as much as possible. Similarly, exposed ceiling slabs are preferred in areas where minimal services are run in the ceiling

spaces. For planning and costing purposes, it was assumed that the New Student Residence will be of a quality similar to that found in the design and finishes of the Claudette Millar Hall.

Key Building Components and Systems

UTM has developed detailed specifications and standards for architectural design, mechanical and electrical design, and building automation systems. As well, UTM's Information and Instructional Technology Services division and Campus Safety maintain standards and specifications for their systems.

These specifications and standards are reviewed and updated on a regular basis. All of UTM's design standards and specifications, and policies and procedures are available through UTM's Facilities Management and Planning and will be made available to all invested parties as required.

Mechanical / Electrical and Data

The project has been designed to connect to the Central Utilities Plant (CUP-1) on opening day for all heating and cooling systems as shown in *Figure 2.0 Central Utilities Plant Connection*. This system allows the project to meet UTM's sustainability design requirements, UTM's design standards, and the requirements of all associated municipal, regional, provincial and federal regulatory agencies.

Upon completion of the F2 Building, the project will connect to CUP-2 which is the expansion of the system along Outer Circle Road.

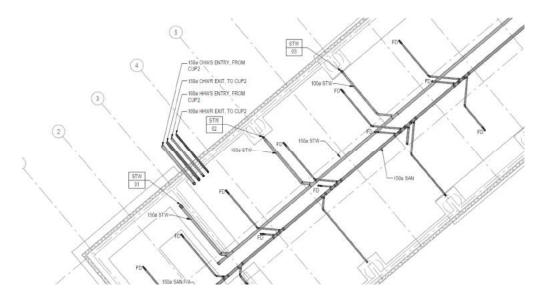


Figure 2.0 Central Utilities Plant Connection

UTM's Facilities Management & Planning has established and regularly updates specifications and standards for architectural design, mechanical and electrical design, and building automation systems. As well, UTM's Information and Instructional Technology Services division and Campus Safety maintain standards and specifications for their systems.

All of UTM's design standards and specifications, and policies and procedures are available through UTM's Facilities Management and Planning.

Tenants require excellent Wi-Fi coverage based on the latest I&ITS Wi-Fi and structured cabling standards, and Wi-Fi design criteria. This will include a predictive survey based on CAD drawings as part of the project, presuming a fully occupied furniture plan for residence rooms, and common areas, both indoor and outdoor (laundry, lounges, patios, picnic benches, etc.)

This wireless experience will require a true home Internet experience, with Wi-Fi that is capable of supporting consumer IoT devices such as gaming consoles and personal assistants.

Wired Internet connectivity in the common lounge areas to support communal entertainment activities such as gaming or viewing of Smart TV and similar devices.

The building must meet new fiber masterplan specifications – fiber ingress AND egress as "pass through", as well as all design criteria for inter-building fiber specified in the UTM structured cabling standards. Given the centrality of this building at that end of campus, we will require 2x48 strands of fiber via geographically distinct paths.

This building will become the new fiber distribution point for the southwest portion of campus and would therefore require connectivity to nearby consolidation points (yet to be installed), and a demarcation room for fiber distribution, in addition to typical in-building comms rooms. This room must be separate and apart from the communications room on that floor of the building (presumably the ground floor or basement, wherever fiber comes into the building). The specifications of this room would be similar to our communications room standard of a four-rack configuration. The new residence building must also have fiber access back to Oscar Peterson Hall.

For further information see: Section e) Site Considerations and Section g) Campus Infrastructure Considerations.

Sustainability design and energy conservation

The University of Toronto is committed to reducing its scope 1 and 2 greenhouse gas (GHG) emissions by at least 37% below its 1990 level of 116,959 tonnes eCO₂ by 2030, targeting a better than net-zero climate positive) institution by 2050. To accomplish this, the University has retired the previous Energy Performance and Modelling Standard (April 1, 2019) and introduced this now-governing Tri-Campus Energy Modelling & Utility Performance Standard (refer to links listed at the end of this section). This new standard provides project-specific energy and water efficiency targets, used to calculate energy and GHG project budgets, and necessary to achieve the 2030 goal, while also introducing a streamlined modelling and documentation submission approach.

This standard is meant to inspire innovative designs based on energy and GHG targets that are used to calculate energy and GHG performance budgets according to when the building is going to be constructed and building programming. The targets become more stringent over time as cost-effective technologies and delivery methods improve in conjunction with regulatory compliance changes.

The tool used to define the targets and budgets is called the "Charter" and completed by U of T staff

before design procurement commences. The energy and GHG performance targets for new construction are defined for the year that occupancy is scheduled in the project planning reports. The energy modelling procedures defined in the Tri-Campus Energy Modelling and Utilities Performance Standard will be used to calculate the energy and GHG performance for the designs and compared to the Charter targets throughout the design stages.

These Standards and resulting models are not post-occupancy energy or GHG predictions. They are to be used to establish and track the compliance of energy and GHG indices during the design process and as a comparative tool for building baseline and performance evaluation. Post-occupancy evaluation will be completed (12 – 14 months post-occupancy) by the U of T facilities staff and compared to the final performance model results.

All applicable Codes, Guidelines or Standards referenced in the standard are to be applicable to the current regulations within the project timeframe defined in the Charter. Estimates of the impact of any foreseeable future standards, codes and guidelines may be required and shall be presented to the U of T Implementation Team for consideration. In all cases, higher performance targets shall be the preferred targets.

Utility Performance Requirements for Capital Projects

Energy

New construction projects and Major Renovation Projects must meet the project-specific energy performance targets established in the Charter. The requirements will be calculated using the Charter's archetype targets and project information, including: planned building space use, year of occupancy, presence of a connection to the U of T district steam or low temperature heating, and district chilled water energy systems. For buildings with mixed uses, the targets are area-weighted using the Charter to determine a set of performance targets that are representative of the building programming.

The renovation of existing buildings plays a critical part in U of T's plan to achieve its established 2030 GHG emissions reduction target. UofT's Standard also identifies utility performance requirements and targets for renovation projects of varying scopes and complexities through a prescriptive pathway for minor renovations and performance pathway for major renovation projects.

For Feasibility Studies, the Charter will be developed within the scope of the feasibility study to inform design feasibility decision making. The developed Charter(s) will be calibrated to the predictive timeline(s) of construction included in the project costing and feasibility report.

The Project Consultant Team must complete and submit to UofT all the deliverables listed in the *Project Charter Submissions Checklist* including energy simulation files and report, key performance indicators (e.g. % EUI reduction, TEUI, TEDI, GHGI) with associated documentation at each stage of the design process to demonstrate ongoing compliance with these performance targets. At the completion of the commissioning, the energy model simulation must be updated to reflect the as-constructed building characteristics. This will form the basis of the project's baseline performance.

The targets will be revisited and adjusted regularly to ensure U of T remains in a leadership position. The progression of targets depends on numerous factors, many of which are outside U of T's direct control (e.g., the rate at which new technologies come to market). However, projects should anticipate the adjustments to the targets for 2022-2026 and 2026-2030 for all key performance indicators included in the standard to account for increased capabilities of designers, technologies and industry practices to meet net zero targets by 2030 in many jurisdictions, including the City of Toronto.

Beyond energy, additional performance levels may include:

- 50% reduction in indoor water use over the LEEDTM version 4 baseline;
- 60% reduction in outdoor water use over the LEEDTM version 4 baseline; and
- Complete whole-building air tightness testing following the US Army Corps of Engineers Air Leakage Test Protocol for Building Envelopes and submit air leakage testing report. (Refer to links listed at the end of this section).

The above targets are combined with project-specific information to establish unique energy and water efficiency targets for every building based on floor area and different space use types. The project-specific goals are established as part of the Project Planning Report (PPR) using the separately enclosed Charter. The Charter outlines key project information, performance targets, and serves as a reference point throughout the project to ensure the performance goals are clearly understood by all involved parties and ultimately achieved.

To further ensure projects are developing in accordance with these performance requirements, documentation must be completed by the Project Consultant Team and/or the U of T Implementation Committee at each project stage. For each documentation item, the expectations and responsible parties are outlined in the Standard.

In addition to the energy performance, utilities performance and water efficiency targets mandated by the University through this standard, other regulatory authorities and certification processes will be included within the planning, design and implementation of all projects. The intent of these additional regulatory processes is to ensure that the high-performance building required by the energy and water performance targets of this standard is part of a holistic approach to sustainable building practices.

The following Certifications and regulations will be mandatory for all New Construction and Renovation projects: LEEDTM Silver minimum (non-certified). The minimum requirements for these certifications and regulations are not to supersede the energy, utilities and water efficiency performance targets of this standard. The consultant is required to provide a memo demonstrating LEEDTM Silver minimum (non-certified) shadowing.

On-site renewable energy requirements included in the Charter will be determined on a project-to-project basis in consultation between the Project Planning Committee and the Facilities and Services Sustainability Office. Considerations of the affordances of the capital project (i.e., roof area, exposure) and campus wide energy planning and utilities master plans may impact the decision for inclusion of photovoltaics, wind turbines, and other on-site renewables. The following is the definition of on-site renewable energy generation included in the Tri-Campus Energy Modelling and Utilities Performance Standard:

Site Renewable Energy Generation:

Energy generated on site from renewable sources, such as solar photovoltaics (PV), wind, or solar thermal. Where a site is not able to send energy off-site (e.g. connected to the electricity grid), only energy that can be consumed (or stored and then ultimately consumed) on site shall be counted as Site Renewable Energy Generation. Site Renewable Energy Generation can be used to reduce Site Energy Use before calculating TEUI and GHGI. The U of T is not considering the purchase of renewable energy or other carbon offset packages.

In the case that excess on-site renewable energy generation (or heat recovery) beyond the building's demand can be exported to surrounding buildings or district energy systems, that exported energy will be counted as a credit to the TEUI and GHGI metrics.

Geo-exchange and other heat exchange strategies and technologies may be considered as on-site renewable if used in conjunction with other on-site renewable energy generating initiatives of the above listed items. Consultation with the Facilities and Services Sustainability Office on the proposed on-site renewable strategy will be required.

Other Considerations

New construction will increasingly include multiple uses and occupancies resulting in "mixed use buildings". As indicated, the energy performance targets and resulting budgets will be based on the area weighted aggregate as calculated by the Charter. Care is required when assigning the use areas when completing the Charter. Coordination between University Planning, the end users and Facilities and Services Sustainability Office is to determine the appropriate assignment of Charter Archetypes to the space program.

District Energy Systems (DES) includes heating and cooling energy supplied from our central or nodal plants. For networks supplied from low temperature heating sources (heat pumps, heat reclaim energy) the non-district system targets and factors will be used. **The Facilities and Services Sustainability**Office (F&S SO) is to inform the PPC and University Planning of the project's connection (or not) to a DES. The intent of the charter is to determine energy use at time of occupancy. Coordination with the F&S SO is required to ensure that the capital project will meet future energy and carbon planning targets.

The Project Planning Committee is to review the City of Toronto Green Standard and City of Mississauga By-Laws for Electric Vehicle parking requirements for appropriateness and alignment with our vision, use, campus Master Plans, and utilities as well as project capital and operating budgets for the project.

The decision to pursue full certification or higher levels of LEEDTM and TGS or additional standards such as WELLTM Building Standard will be at the discretion of the Project Planning Committee in consultation with University of Toronto Facilities and Services. The decision to include the above is to be included in the Project Planning Report for inclusion in the Capital Project's scope of work and preliminary costing.

Photovoltaic-ready initiatives are to be considered where possible to allow for the future installation of photovoltaics where current project scope may not allow for the full installation of a photovoltaic array. Considerations of structural loading and provision of electrical conduit and servicing may be included in the capital project scope.

Project Planning, Implementation and Consultant teams are encouraged to address the embodied energy, embodied carbon and other emissions associated with building materials. Reporting of the embodied emissions of the building's structural and envelope materials using life-cycle assessment (LCA) software in compliance with the Canadian Green Building Council's recommended methodology is to be **reviewed** in consultation with University of Toronto Facilities and Services on a project to project basis. The decision to include the above is to be included in the Project Planning Report for inclusion in the Capital Project's scope of work.

The University of Toronto Facilities and Services is to be contacted to provide historical utilities data to the consultant team for the purposes of life cycle costing and energy modelling.

Please refer to the City of Toronto Green Roof Bylaw No. 583-2009, Chapter 492 for specific green roof requirements.

The University of Toronto Sustainability Standards

The University of Toronto Environmental Standard [University of Toronto Design Standards: Part One / Environment / Environment (draft revision)] was developed in 2011 and revised in 2018. A new and expanded University of Toronto Sustainable Building Design Standard is currently under development and targeted for release in the winter of 2023/2024. The new sustainability standard uses several external standards as a baseline from which to take a leadership position in holistic sustainable building design. The Project Planning Committee and consultants are encourage to **consult with the University of Toronto Facilities and Services Sustainability Office** to ensure that longer term project planning is anticipatory and inclusive of the new sustainable building design standard requirements, Tri-Campus Energy Modelling and Utility Performance Standard requirements, and Toronto Green Standard requirements.

The new sustainable design standard will supersede the requirement for LEED™ Silver minimum (non-certified) described above.

Sustainable strategies to be considered during the design phase to achieve the Charter targets may include:

- Envelope
 - o High performance envelope and glazing
 - o Improved air tightness. For renovations with limited envelope scope, qualitative envelope assessment and targeted sealing and/or aerosolized envelope sealant technology to be considered.
 - o Low window to wall ratio at building facades with Low-E triple glazed insulated glazing units
- Water
 - o Rainwater harvesting systems for flushing toilets and urinals, and for landscape watering systems
 - o Water-efficient fixtures and combined water fountains/bottle-filling stations
- Heat Recovery
 - Exhaust air heat recovery actively using heat pumps (preference for ventilation rates –
 e.g. lab buildings) or passively
 - o Heat recovery chiller for simultaneous heating and cooling loads

- o Heat recovery ventilation
- Wastewater heat recovery

Energy efficiency

- o DLC-rated LED lighting with central lighting controls and advanced control strategies including daylight harvesting, occupancy sensing, scheduling, zoning, high-end trim.
- o Energy Star appliances, office equipment, electronics, and commercial food service equipment
- o Building automation systems integrated into the University's EMRS
- o Demand control ventilation based on CO₂ or contaminant sensors in lab spaces
- o Occupancy sensors controlling HVAC and lighting
- o Zoned HVAC control where possible
- O Ultra-low flow, energy efficient fume cabinets in laboratories (with variable volume air flow and automated sashes)
- o Thermal or battery storage for resiliency and peak shaving

• Renewable energy

- o Geothermal
- o Solar thermal, Photovoltaic including Building Integrated Photovoltaics
- o Wind
- o RNG

Roofs and landscaping

- O Green roofs (to improve rainwater absorption, mitigate local heat island effect, decrease the building's solar heat gain, and to increase the available habitat and help offset the impact of habitat loss associated with the new building)
- o Roofs suited to the incorporation of solar thermal water and/or photovoltaic arrays and 'Solar Ready' provisions for future installation if not included in project scope.
- o Low maintenance native plantings

o Materials

- o Durable, local materials with renewable and/or recycled content
- o Low-embodied carbon building materials
- Provision of recycling depots for source-separation of waste throughout the building to meet the needs of the University's recycling and waste reduction programs and vehicular access to these sites
- o life cycle analysis (LCA) and embodied carbon reporting

Other Standards and Certifications to consider

- o Passive House
- o WELLTM Building Standard Certification / Shadowing
- o Toronto Green Standard tiers above minimum requirement
- o LEEDTM Certification and/or shadowing above minimum requirement
- o CAGBC's Zero Carbon BuildingTM Standard / Shadowing

Other considerations

- Transportation (i.e. support of active and lower carbon commuting (e.g. cycling)
- Location (i.e. Landscaping, Biodiversity, Light Pollution, Trees, Heat Island)
- Indoor Environment (i.e. Air, Lighting, Acoustics)
- Equity, Diversity & Inclusion (i.e. safe spaces, inclusive design)

• Health & Well-Being

UofT Climate Positive Campus

https://climatepositive.utoronto.ca/

UofT Tri-Campus Energy Modelling & Utility Performance Standard:

https://www.fs.utoronto.ca/wp-content/uploads/2022/06/Tri-Campus-Energy-Modelling-Utility Performance-Standard-July-2020.pdf

UofT Overall Design Standards:

https://www.fs.utoronto.ca/projects/design-standards-and-project-forms/

Toronto Green Standard Version 4:

https://www.toronto.ca/city-government/planning-development/official-plan-guidelines/toronto-green-standard/toronto-green-standard-version-4/

Discussion on Final Performance Targets

The project has now reached 100% CD and the consultants provided the Energy Analysis Report which outlines how the targets were exceeded or not met and provided an overall assessment. The complete report can be found in the appendix, however, an explanation of how the targets arrived at their final numbers can be seen below:

The energy model demonstrates that the building is performing very well overall, although it is only meeting the Charter on only the GHGI and C-TEDI metrics. The TEUI performance is marginally high, but on the H-TEDI metric the proposed building exceeds the Charter by about 17%. Below is a summary of why the building performance is high and additional details on areas where it falls short of the Charter targets.

Summary of High-Performance Features

The low energy use intensity is primarily a result of aggressive targets for lighting energy, heating energy, cooling energy, and domestic hot water. The following building features contribute to the project's current modelled energy performance:

- 1. High performance triple pane glazing with thermally broken frames
- 2. Optimized shading across the entire façade and building massing with long side facing south
- 3. High performance walls with an assembly performance of R-14 effective
- 4. High performance lighting design (space-by-space lighting power densities 20% lower than those prescribed by ASHRAE 90.1-2013 for all spaces except bedrooms)
- 5. Advanced occupancy-based lighting controls, daylight dimming, and demand control ventilation in common spaces
- 6. Decoupled systems to address ventilation and zone sensible loads more efficiently
- 7. Enthalpy recovery wheels with 85% overall effectiveness
- 5.Increase in Heating TEDI from 100% DD

While most performance metrics have stayed approximately the same since 100% DD, TEDI has increased. This is due to a few reasons:

- Detailed envelope thermal bridging was performed. These calculations showed a decrease in wall R value from R-18 to R-14.
- Average glazing U value increased from 0.23 to 0.265 using the performance of the specified aluminum frame triple glazed windows.
- Laundry was previously anticipated to make use of condensing dryers. The decision to use non-condensing dryers added a makeup air requirement and associated heating load. More details about this impact are available in section 5.3 of the corresponding report.
- Air infiltration was increased to account for leakage through the roof assembly instead of only façade. However, an improved air tightness target was added, and the impacts ended up cancelling out.

The TEDI is fundamentally still performing well for a building of a student residence typology, with a particularly high density of occupants, and with a shallow floorplate with only exterior occupied/living zones. See section 5.4 of the corresponding report for more information.

Accessibility

The University is committed to equitable access to all building facilities by the whole campus community. New buildings and renovations will incorporate equity, diversity and inclusion as well as the principles of universal design that will allow users with diverse abilities to access and use facilities with dignity.

Projects will meet the design requirements of the University of Toronto Facilities Accessibility Design Standards (FADS) and barrier-free design requirements of various codes and standards, such as the Ontario Human Rights Code (OHRC), Ontario Building Code (OBC), Accessibility for Ontarians with Disabilities Act (AODA), O.Reg. 191/11 Integrated Accessibility Standard Regulation (IASR) under the AODA and CSA B651 "Accessible design for the built environment".

An achievement in accessibility, the final design of this residence provides barrier free access to all the dormitories and don bedrooms in the building, as well as to all common rooms including study rooms, conference room, event spaces, lobbies, music room, and laundry room. Out of the 100 bathrooms/washrooms in the building, 15 are fully accessible. The accessible washrooms are distributed evenly throughout each of the bathroom clusters.

The entrance of the building is designed to be fully accessible and the signage system follows the latest UTM Exterior Signage and Interior Signage Standards to assist individuals with disabilities with wayfinding and in identifying spaces (e.g. Braille, high contrast, raised tactile). The Director of the Accessibility Resource Centre along with the Universal Design Consultant provided consultation at the appropriate points throughout the design process.

Accessible parking will be provided close to the residence in addition to accessible drop off space along Residence road. Further information has been provided in the Vehicular Access and Vehicular Parking sections of this report.

The exterior, and some interior (i.e. service counters, fixed queuing guides, and waiting areas), public space, comply with Part IV.1, Design of Public Spaces Standards (Accessibility Standards for the Built Environment, Integrated Accessibility Standards of the Integrated Accessibility Standards, O.Reg. 191/11, http://aoda.hrandequity.utoronto.ca/buildings/). Maintenance, environmental mitigation, or environmental restoration has been excluded from this requirement.

Public space projects affecting exterior paths of travel, recreational trails, outdoor play spaces, or accessible on-street parking have included consultation with the public and persons with disabilities pursuant to standards mentioned above.

For additional information contact the University of Toronto's AODA Office.

https://people.utoronto.ca/inclusion/accessibility/

https://teaching.utoronto.ca/resources/universal-design-for-learning/

https://people.utoronto.ca/inclusion/edi-at-u-of-t/

Facility Accessibility Design Standard (June 2023)

Personal safety and security

UTM subscribes to the belief that all members of the UTM community and all visitors to the campus should be able to readily enter the campus, its buildings, and facilities without any hindrances or encumbrances. While the New Student Residence building is designed to allow its students, staff and visitors' safe and convenient access, it must at the same time be sensitive to the needs of those whose activities require security after hours. Limited areas of this building are operational throughout the week for 24 hours a day, and the residence levels above the main floor will consist of closed elevator lobbies that provide secured card readers for 24-hour resident access.

A detailed security plan of each floor, zone, and room has been developed in collaboration with the user group and UTM Campus Safety, and factored into the design of the building to ensure that accessibility, security and functional objectives are all met simultaneously. Specific security requirements have been identified in the Room Data Sheets.

Building Access Systems

The new residence building will use an electronic card access system. It will be an offline system. Currently, most of UTM's older buildings have exterior doors that are manually unlocked (either standard locksets or panic bars) by Campus Safety. As well, interior facilities that are accessed by students, faculty and staff on a regular basis, such as classrooms, study rooms, lounges, etc., are also unlocked and locked in the same manner as the building's exterior doors. UTM has transitioned to a new hard key system that provides greater control of security to academic and administrative units over their own space. The new Medeco system has been included in recently completed renovations and new buildings, including Deerfield Hall, Innovation Complex, and the Maanjiwe nendamowinan Building, and will be included as part of this project.

Non-public spaces, such as mechanical and electrical areas, custodial rooms and telecommunication closets, will require standard lock sets in addition to electronic card access devices. For TR rooms, card readers with dual-factor authentication must be utilized for added security: hard keys will conform to UTM's approved door hardware (Medeco) specifications and standards. For the New Residence Building (RPHIX); The two main entrance doors (front and back doors), will receive online & offline access control systems, while all other doors (e.g. bedrooms, study rooms, mechanical and electrical rooms and shafts, and communications and security closets, etc) will receive offline access control system only.

CCTV and Related Systems

UTM currently has closed circuit security cameras (CCTV) in critical areas of the campus, buildings and rooms. Wherever there are concerns of personal safety, cameras are strategically located to provide suitable coverage; these cameras are connected to Campus Safety's monitors and recording servers (via the campus' internet) in the William G. Davis Building. As well, Campus Safety may request that some cameras be located outside the building to provide coverage of building entrances/exits and surrounding landscaped areas.

The number of cameras that will be needed in this project will depend on the building's design and layout. Most of the cameras that have been supplied are fixed and are specified and located to provide the best coverage possible; where required pan-tilt-zoom (PTZ) cameras have been installed to optimize coverage.

UTM currently has emergency call stations located throughout the campus grounds and in some building locations; these stations are located in either high-risk areas or convenient locations (for example, readily visible in pedestrian travel routes or building entrances). The most recent building project has included the requirement for the camera closest to a call station to be able to pan, tilt and zoom onto the call station when the emergency function is activated.

Barrier-free washroom emergency call strips must be connected to the building electronic access control system and dial out to UTM Campus Safety via BELL Centrex line for redundancy.

As with all recently completed buildings on campus, public address (PA) systems for emergency communication and notification have been included in the budget. The PA system will cover the main hallways and any high occupancy locations; in the past, PA systems have been locally operated by Campus Safety or emergency personnel, but for this project, the system should also have the capability to be operated remotely from the Campus Safety office.

Environmental Health and Safety

The University of Toronto's Environmental Health and Safety office, including an Environmental Protection Services team, provides a broad range of health and safety services to the University community and whose responsibility it is to ensure environmentally responsible, safe and healthy work, research and study environments on campus. Please refer to their website for information, https://ehs.utoronto.ca/.

As per EHS requirements, emergency eyewash stations will be provided in all caretaking closets and mechanical areas, including the rooftop mechanical penthouse, where chemical dispensing may occur.

Additionally, EHS will be purchasing and installing an Automated External Defibrillator (AED) at the ground floor elevator lobby, a highly visible and publicly accessible space.

Key considerations for healthy environments included: student space design, use of materials, air quality, access to natural light, and overall space and furniture design.

Pre-engineering reports and feasibility studies on existing conditions and constraints were conducted to assess the following:

- Safety design for receiving areas
- Ergonomic design of mechanical rooms
- Code and environmental requirements
- Environmental health and safety (supply ventilation, specialized equipment and venting requirements, chemical hazard quantity if any)
- Noise and vibration (insulation or amelioration of sound sources from the building such as air handling equipment in the mechanical penthouse)
- Hazardous materials disposal

Servicing (including Garbage, Recycling and Deliveries)

The RPHIX proposal includes waste management for building wastes (waste and recycling bins) and short- and medium-term storage space.

The Garbage Room is designed to have exterior doors to allow bins to easily roll to and from the designated waste collection area.

The storage area will also need an exterior door for easy loading/unloading.

Acoustics

The acoustical quality of the built environment is important in several areas of the building', and requires additional attention in several areas of the building's design:

- Between dormitory rooms;
- Between common spaces (such as public corridors, common rooms, and open study areas) and private spaces (dormitory rooms);
- Between floors;
- Between the Music Room and adjacent spaces;
- And between the Mechanical Penthouse and dormitory rooms located directly underneath

In any large common areas, such as the suggested central circulation lobby, study and conference rooms, and common and/or study open spaces, it is critical that noises created in these spaces are not unduly transmitted into adjacent bedroom areas. The areas previously mentioned may require both passive and active sound treatments to ensure that any noise or sound generation within the room is kept to an acceptable level.

Appropriate STC ratings for all wall, floor, and ceiling assemblies were applied as per the recommendations of an appointed acoustic consultant. The acoustic consultant worked closely with the architect in assessing the locations of building components, such as elevator shafts, mechanical rooms, the event space, the music room, conference rooms, the laundry room, etc and to provide advice on managing the sound and vibrations of these different spaces in order to optimize the acoustic design. Involvement of

the acoustic consultant began in the design phase of the project and will extend to the construction and commissioning stage to verify the required STC ratings.

(SLR Consulting Ltd) was retained as a sub by Montgomery Sisam. They were involved during early design. Concrete block wall construction (floor to under slab) has been selected to achieve good acoustical properties of bedroom and adjacent spaces.

Signage, donor recognition

This project will need to provide all necessary signage, wayfinding and donor recognition associated with the building. Interior signage includes not only those signs mandated by the Ontario Building Code but also departmental identifications, room names and numbers, room schedules (as required) and interior wayfinding. Exterior signage includes municipal building address, updating existing campus wide vehicular and pedestrian signage, adding pedestrian signage on the site fire route identification signage, and other site-specific signage (e.g. accessible parking spaces across from the project site, loading dock instructions, etc.). Additionally, the new building will utilize digital signage by the main floor elevator lobby for the cycling of campus information, events, student services, etc.

UTM has specifications and standards for both interior, exterior and digital signage that the design team will be required to implement on this project.

Non-Assignable Space

The proposed non-assignable spaces can be found in the tables below.

Ground Floor			
Name	Area m2		
Universal WR	10		
WR	2		
WR	2		
Janitor Room	4		
Electrical Closet	5		
Vestibule	11		
Security	15		
Communications Room	27		
Electrical	54		
Water Entry Room	57		
Mechanical Room	177		
BF WR	8		
House Keeping	4		
WR Corridor	8		
WR	3		
WR	3		
WR	3		
Kitchen Event Space	18		
Vestibule	15		
Corridor	60		
WR Corridor	7		

Second Floor		
Name	Area m2	
WR Corridor	18	
WR Corridor	17	
WR Corridor	5	
Electrical Closet	4	
Electrical Closet	4	
Janitor Room	2	
Corridor	60	
Corridor	53	
Corridor	79	
Stair C	13	
Stair B	27	
Stair A	12	
Total	294.00	

Third Floor			
Name	Area m2		
WR Corridor	18		
WR Corridor	17		
WR Corridor	5		
Electrical Closet	4		
Electrical Closet	4		
Janitor Room	2		
Corridor	60		
Corridor	53		
Corridor	79		
Stair C	13		
Stair B	27		
Stair A	13		
Total	295		

IT Closet	3
Elevator 1	6
Elevator 2	6
Stair C	29
Stair B	19
Stair A	16
Stair A	2
Total	574.00

Fourth Floor			
Name	Area m2		
WR Corridor	18		
WR Corridor	17		
WR Corridor	5		
Electrical Closet	4		
Electrical Closet	4		
Janitor Room	2		
Corridor	60		
Corridor	53		
Corridor	79		
Stair C	13		
Stair B	27		
Stair A	13		
Total	295		

Fifth Floor				
Name	Area m2			
WR Corridor	18			
WR Corridor	17			
WR Corridor	5			
Electrical Closet	4			
Electrical Closet	4			
Janitor Room	2			
Corridor	60			
Corridor	54			
Corridor	79			
Stair C	13			
Stair B	28			
Stair A	12			
Total	296			

Sixth Floor			
Name	Area m2		
WR Corridor	18		
WR Corridor	17		
WR Corridor	5		
Electrical Closet	4		
Electrical Closet	4		
Janitor Room	2		
Corridor	60		
Corridor	53		
Corridor	79		
Stair C	13		
Stair B	27		
Stair A	12		
Total	294		

Penthouse	
Name	Area m2
Vestibule	4
Penthouse West	471
Elevator Machine Room	6
Vestibule	7
Penthouse East	202
Vestibule Room	27
Stair B	11
Stair A	12
Total	740
Building Total	2788.00

All of the building's assignable and non-assignable areas are accommodated within the recommended building gross up factor of 1.54 times the net assignable area (nasm) outlined in the space program.

Each of the rooms identified in the space program has been described in detail in the Room Data Sheets. However, most of the non-assignable areas typically are not described with Room Data Sheets, and instead rely on best design and engineering practices, and UTM's design standards and specifications. In addition to the list above, the following non-assignable areas include:

Ground Floor:

- 1. Building entry facility (BEF) for domestic water & gas. Heating and Cooling handled as a standalone system (Not connected to the central system); as well, this mechanical room will accommodate the equipment associated the system above, fire suppression system, compressors & booster pumps (if required), and flow/consumption meters.
- 2. Building entry facility (BEF) for line voltage & emergency/back up electrical power; this main electrical room will accommodate the main electrical panel, consumption meter & emergency power switchgear.
- 3. Building entry facility (BEF) for telecommunications to accommodate voice and data lines.

Each Assignable Floor:

- 1. Elevators number and location will depend on the design developed. Typical passenger elevators installed elsewhere at UTM are electric gearless traction elevators with one large enough to accommodate systems furniture, furniture, equipment, etc. The larger elevator must serve all floor levels including the mechanical penthouse.
- 2. Stairs number and location will depend on the design developed and O.B.C; one set of stairs will need to extend to the mechanical penthouse.
- 3. Electrical rooms are to be provided as per efficient building distribution.
- 4. Security closet(s) per efficient building distribution.
- 5. Telecommunications closet(s) with boards (for voice) and racks (for data, security & AV systems) in each are to be suitably located for proper coverage on each floor. These rooms will be stacked on top of each other. Wireless access points (WAPs) will be provided throughout the building to ensure the coverage specified in I&ITS' standards. Note: the dimensional size of the building may require more than one stack of communications rooms.
- 6. Each floor to have caretaking closet that will allow for efficient storage of small amount of supplies plus floor designated cleaning equipment. Additional space might be required on the lower level to accommodate building wide storage and larger ride-on equipment. These closets should be near washrooms.
- 7. Washrooms are integral part of the residence design and have their own designated Room Data Sheets. As with custodial closets, washrooms are stacked on top of each other.

Mechanical Penthouse:

- 1. Primary function of this area is to accommodate the building's air handling equipment but will likely accommodate other mechanical equipment, such as, a workstation for the Building Automation System (BAS).
- 2. Elevator machine rooms may need to be provided as separate rooms within the penthouse for related equipment and/or controls.

Other considerations for building design that are not typically or may not be shown in Room Data Sheets or UTM design standards:

- 1. All custodial, campus services & waste management equipment, safety & security systems (including emergency phones, CCTV cameras & intrusion alarms, public address, card access, and Medeco hard key hardware), audio-visual equipment & infrastructure (instructional & digital wayfinding/information), IT systems equipment & infrastructure, and building, room & wayfinding signage will be included in the main construction contract.
- 2. All building entrances and roof areas will be supplied with outside hose bibs (non-freeze wall hydrants) & GFI electrical outlets; additional hydrants & GFI outlets will be needed to be provided along grade level building elevation & roof areas (especially green roofs). All main entrances will also have power-operated doors.
- 3. Each stair landing will need to be supplied with standard, wall electrical outlets for housekeeping & maintenance purposes; also, standards outlets will need to be provided along all corridors & public areas.
- 4. Standard water fountain/bottle filling stations will need to be provided on all floors of the building; no less than two stations on each of the lower three floors, and at least one station on each of the upper three floors.

e) Site Considerations

Site context

Located at 3387 Residence Road, the New Student Residence building lies within the Campus Southwest (CSW) precinct, fronting onto Residence Road between the northern and central access points to the UTM campus. The precinct currently contains low-rise townhouse units, low and mid-rise campus housing buildings, and surface parking lots. A mature tree buffer exists along Mississauga Road, and the precinct increases in topography towards the north end of Outer Circle Road.

The New Student Residence building is bounded by the existing Oscar Peterson Hall, a six-storey traditional style dormitory, to the southeast, Schreiberwood Townhouse Complexes E and F to the northwest and southwest, respectively, and a vegetated area to the northeast.

Several factors shape the building's siting, massing and layout, including the following:

- efficiency of stacking and massing
- scale and setback relative to other buildings including adjacent neighborhood
- preservation of trees and natural open space including wetland area
- critical adjacencies to, and separation from, other buildings and program areas
- desire for natural light and views to the outside

- appropriate ceiling heights and volumes
- clustering of space according to hours of operation and desire to create social hub
- need for security
- direct access to outside at the ground level
- proximity of service entrance to existing OPH loading area
- maintenance of through-connections on the site for pedestrians, cyclists, and UTM service vehicles
- minimized disruption of below-grade infrastructure
- preservation of adjacent lands for future development including potential realignment of Residence Road.

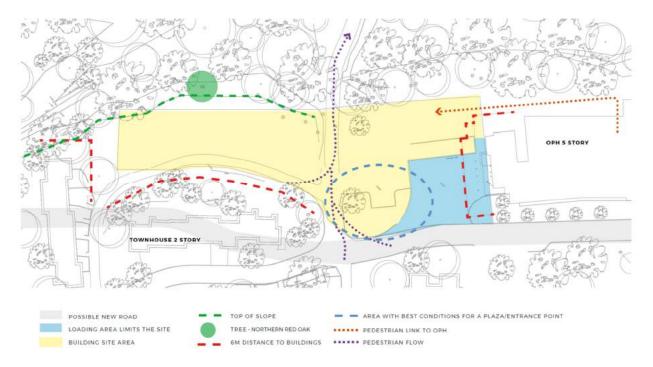


Figure 2.1 Context Plan (Christensen & Co/ Montgomery Sisam)

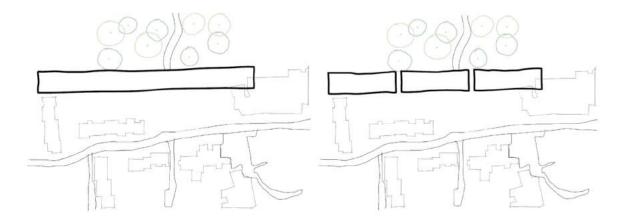


Figure 2.2 Massing Evolution (Christensen & Co/ Montgomery Sisam)

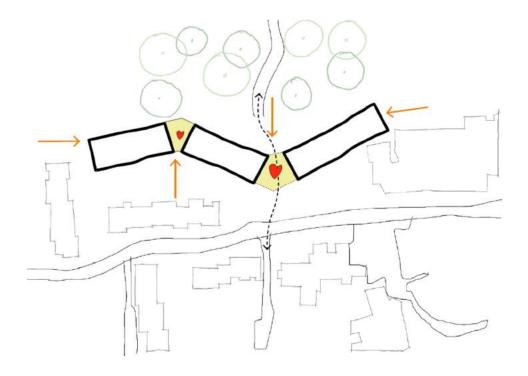


Figure 2.3 Site Opportunities (Christensen & Co/ Montgomery Sisam)



Figure 2.4 Site Concept Plan (Christensen & Co/ Montgomery Sisam)

The proposed landscape ensures accessibility and safety, and natural features are respected and enhanced. The existing pathway through the ravine will be maintained as a main source of connection for pedestrians and service vehicles to and from the Campus Core, while the primary vehicular access will remain on Residence Road. A lay-by near the main entrance has been incorporated as part of the project to provide a pick-up and drop-off area for students, as well as a space for short-term use by service vehicles. Residence Road will continue to remain a fire route throughout and post-construction.

The new building site includes the existing Parking Lot P6 adjacent to Oscar Peterson Hall (OPH) as well as one row of Shreiberwood residences (townhouse complex G). The relocation of parking spaces will be determined at a future date, outside of the scope of this project. Two of the existing accessible spaces will be relocated south of Residence Road in front of Roy Ivor Hall. Any new spaces required by the new building will be relocated to a future campus parking location. The new building will use the existing loading and garbage area adjacent to OPH for required services, and should not impede on the existing area.

The existing Schreiberwood Residence building that will be demolished consists of a two-storey wood-stud townhouse with exterior brick cladding. As noted in the Hazardous Waste Disposal section of this report, these existing structures contain asbestos as per the reports found in the appendix.



Figure 2.5 North Section; Grade evolution (Christensen & Co/Montgomery Sisam)

The proposed building is situated along the edge of the ravine, creating a new gateway into the Campus Southwest precinct, where most of the housing resides at the UTM campus. The existing pathways, especially through the ravine, will be maintained in order to provide a seamless transition into this area of the campus. Pathways around the proposed site which provide access to the existing residences will also remain until future development in line with the 2021 UTM Campus Master Plan is implemented.

Master Plan

In 2020, the University retained Brook McIlroy (BMI) to prepare an updated master plan, a long-term (10-15 year) vision for the campus. The Master Plan addresses current needs and accommodates anticipated future needs, including academic, university housing and other ancillary uses. The new UTM MP has validated campus planning principles; identified strategic development sites; developed design guidelines to ensure flexibility for the University to adapt to evolving needs and parameters, while ensuring an overarching vision and cohesive campus over time. The new Master Plan is a resource to help guide capital projects and phasing decisions.

The proposed massing studies included in this report are consistent with the studies of this site by BMI as illustrated in *Figure 2.6 Master Plan analysis with New Residence with road realignment*.

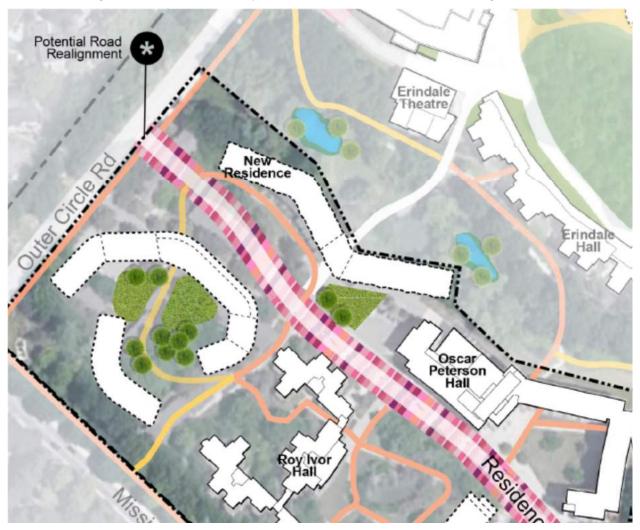


Figure 2.6 Master Plan analysis with New Residence with road realignment

This recent Master plan has included an approach to development for current low-rise student residence building sites along Mississauga Road. The updated Master Plan brings forward an overall framework that sets the stage for UTM to continue to grow and evolve in a way that positively contributes to the character of the area.

As detailed in the new Master Plan, proposed development on campus must continue to consider scale within the surrounding context; accentuate the natural setting of the campus; invite broader thinking about

the campus as an integral part of the environment and the city; improve the cohesiveness of buildings and open spaces within the campus setting; expand pedestrian links within and at the periphery of campus; carefully consider vehicular routes and transit locations; provide amenities for and support a variety of formal and informal outdoor activities and public art initiatives that enliven the campus experience; improve accessibility around the campus through consistent signage and wayfinding elements; removal of physical barriers, and improved safety. Definition of future open space, development parcels, road realignment and the introduction of ancillary uses on campus including a future transit hub will be pivotal in the evolution of the campus.

Zoning Regulations

The Mississauga City Council passed the Mississauga Zoning By-Law 0255-2007 on June 20, 2007 which regulates the use of land, buildings and structures, and implements the Mississauga Official Plan (2011). The By-law has designated three zones within the UTM property including: Institutional (I-5), Greenbelt – Natural Hazard (G1), and Parkway Belt – Passive Recreation Use or Conservation Use (PB1). Note: The By-law does not include height-restrictions on the campus.

This project's boundaries are included in the I-5 zoning, a classification that permits most uses related to the operation of a university.

The City of Mississauga's 2010 Official Plan identifies the UTM campus as the "University of Toronto at Mississauga Special Purpose Area". The Plan addresses the campus' relation to the surrounding Residential Land Use context, calling out the desire for development to be located and designed with sensitivity toward adjacent residential areas, and also in the context of Mississauga Road Scenic Route policies.

The project has submitted a Site Plan Application with the City of Mississauga and is currently under review. Currently, no zoning variances have been identified for this project.

Environmental Considerations, Natural Heritage Features

Environmental stewardship continues to be a high priority, given the campus' naturalized context and the institution's emphasis on environmental sciences, sustainability, biodiversity, and climate in programs such as geography, chemical and physical sciences, and management.

One of the main regulating bodies affecting development on campus is the Credit Valley Conservation Authority (CVC). The CVC and Peel Region regulation and legislation boundaries surround the developed campus on all sides; each having specific implications on future growth not just within the boundaries, but in some cases, include setback requirements as well. According to Dougan & Associates, subconsultants for the campus 2021 Master Plan, alterations within 120m of the wetland area adjacent to the proposed site are subject to a permit issued by the CVC. Permits are obtained on the basis of consistency with CVC regulation and overall ecological/hydrological benefit.

Dougan & Associates classified the wetland area as:

...a Meadow Marsh community, dominated by Reed Canary Grass which is a common, native grass species that often forms monocultures in open marshy areas. [They] did not note any rare plants or wildlife while in this area, although it is a bit early in the spring to complete a detailed botanical inventory. [They] also completed a frog survey at this

location and did not hear any individuals calling, although we did observe several American Toads nearby on Outer Circle Road...

The wetland itself did not appear to be of very high quality and is supported by drainage infrastructure... However, it should be noted that from an eco-hydrology perspective, maintaining drainage & water balance through this area will be important if the wetland is impacted as there were more diverse, high functioning forest communities to the southeast which seemed to have adapted to the wetter conditions.

While environmental regulations pose unique challenges, at UTM those limitations are viewed as opportunities to plan more intelligently, creatively, and in a sensitive manner to preclude interventions that would be detrimental to the ecosystems of interest. Carefully considered development can also seek to make connections with the surrounding natural areas, thus ensuring the natural assets are appreciated and accessible to the campus community.

The proposed development site for the proposed residence building is zoned by the City of Mississauga as Institutional (I-5) and is located outside of the Environmentally Significant Areas (ESA) and outside the boundaries of the Area of Natural and Scientific Interest (ANSI).

However, the site is adjacent to and encroaching on the ecological no-build zone, the proposed design needs to be environmentally sensitive.

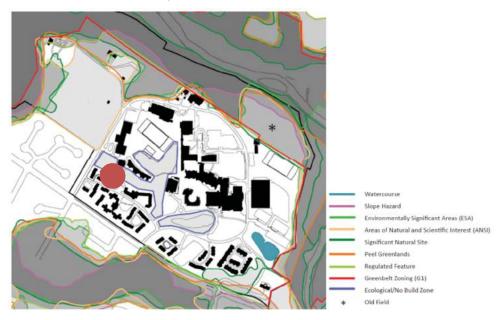


Figure 2.7 Map showing regulation of environmental features and Dot indicating Proposed Site

A tree inventory was conducted and an arborist report has been prepared to address the current condition of all trees with a diameter at breast height (DBH) measuring equal to and greater than 10cm located within the area of work and up to 6m of the adjacent lands. A tree preservation plan identifying trees to be removed and preserved/protected was included in the report, as well as general recommendations for compensation, fertilization, irrigation, monitoring, pruning, root zone aeration, transplant, tree preservation, and tree removal.

The tree inventory included 71 trees, comprising both urban landscape and naturally occurring individuals. Six trees were assessed as hazardous, of which four have been recommended for immediate removal, and two have been recommended for immediate pruning, due to their hazardous condition in relation to the existing conditions. No Species at Risk trees were encountered in the inventoried area. A total of 27 trees measuring equal to or greater than 15 cm are recommended for removal, of which 23 are located in or near the proposed limit of disturbance. In accordance with municipal requirements, 46 compensation trees are required to offset the tree loss. Furthermore, an additional 394 trees are required for the replacement of trees disturbed, which will be planted in areas located at the northern extent of the UTM Campus property in an area situated in low-lying cultural woodland ecosites divided by tributaries and drainage features of the Credit River.

All of the trees recommended for preservation are to be protected during the undertaking of the proposed development, while one of the inventoried trees is recommended for transplant.

A topographical survey was undertaken during Fall 2019 and updated in the spring of 2023.

Building Site Specific Heritage & Archeological Assessments

The site is located within the University of Toronto Mississauga in which in its entirety is designated a cultural landscape as per the City of Mississauga's Cultural Landscape Inventory. The inventory states "this site is recognized as a unique cultural landscape within the City of Mississauga and one which is expected to demonstrate leadership balancing development requirements with the protection and enhancement of the natural environment."

A final Heritage Impact Statement was prepared on August 18, 2023, which concluded that the existing Schreiberwood Townhouse Complex G is not worthy of heritage designation in accordance with the heritage designation criteria per Regulation 9/06, Ontario Heritage Act. The New Student Residence will be an attractive addition to the UTM Campus, meets the intent of the Mississauga Road Scenic Route Cultural Landscape and the UTM Cultural Landscape, and will have no detrimental effect on the heritage character of the campus.

Landscape and Open Space Requirements

The natural environment is intrinsic to the UTM campus identity. Conservation of important existing open space networks and a vision for future open space opportunities continues to be pivotal in shaping proposed future development and campus evolution. This proposed residence considers scale within the surrounding context (natural, institutional, and the adjacent suburban residential neighbourhood) and invites broader thinking about the campus as an integral part of the environment and the city.

The proposed plaza including the outdoor seating, new vegetation, and new lighting design fulfill UTM's goals and set a benchmark for future development on the university campus.

Soil Condition

A Geotechnical Investigation and Engineering Design Report was prepared by Terraprobe Inc, following a geotechnical investigation conducted in September 2021. The report encompasses the results of the investigation done for the proposed development to determine the prevailing subsurface soil and ground water conditions, and provides geotechnical engineering design recommendations for the foundations, earth pressure and seismic design parameters, slab on grade and pavements:

- The relative weak overburden soil is not suitable to support the foundations, and the foundations must be extended to be founded on the partially weathered shale bedrock or sound, unweathered shale bedrock if a high bearing pressure is required. Given the bedrock is about 4.6 m to 8.2 m depth below the existing grade, the new building is supported by caisson foundations bearing in the bedrock
- The underside of footing/grade beam/pile cap elevations must be designed to provide a minimum of 1.2 m of soil cover or equivalent insulation to the foundation subgrade for frost protection considerations in unheated areas
- The earth fill materials may remain to support the slab-on-grade provided they are approved by the geotechnical engineer at the time of construction

Terraprobe Inc. also prepared a Hydrogeological Assessment following ground water level monitoring conducted in October to November of 2021, with the following findings:

- Underlying shallow fill deposits or weathered soil, native soil deposits consist of sandy silt to silty sand and silt and glacial till (clayey silt till) overlying bedrock (Georgian Bay Formation weathered shale with intermittent limestone) to borehold termination depths of investigation at elevation 120.3 ± m above sea level (masl)
- The water table for design purposes should be considered at elevation $128.4 \pm \text{masl}$ (this is the highest shallow groundwater level observed)
- A slab-on-grade building is proposed for the development with a Finished Floor Elevation (FFE) of 125.8 ± masl. The base of the grade beam for caisson foundation is considered 1.7m below the FFE (126.8 masl) including 500 mm of granular base. The proposed grade beam does not require a drained subgrade, thus, a discharge plan for long-term foundation drainage is not required for the post-development structure
- Short-term dewatering requirements for construction must include a dewatering system designed to take into account removal of rainfall from the excavation. Anticipated precipitation should be collected from the excavation trench that will be developed for construction of the proposed grade beams for caisson foundations

Noise and Vibration Restrictions

Construction activities are a major sources of dust, dirt, noise and vibration. Although UTM's campus community has demonstrated significant tolerance to these inconveniences during normal hours of campus operations, the Construction Manager and its trades must still provide sufficient notifications in advance for any activities that may be potentially disruptive or bothersome to the campus and surrounding communities. Disruptions and annoyances are especially important to avoid during examination periods and after hours.

Campus-wide and user-specific notifications will need to be sent out in a timely fashion, and UTM requires a moving two-week look ahead construction schedule with noise/vibration/dust ratings.

Fibre Connectivity

This construction will have significant input on fiber connectivity for existing buildings in the area.

- The townhouse block proposed for demolition is "upstream" of the adjacent block, and connectivity will be disrupted if that block is removed.
- The shallow trenching and unknown location of fiber in and around Schreiberwood poses a risk
 of construction, staging, or even site deliveries and access vehicles crushing existing fiber, and
 taking out service to parts or all of Schreiberwood.
- Existing fiber transition point (around southwest corner of lot 6 but not exactly) that feeds all of Schreiberwood may or may not be within the demolition or staging area, demolishing or accidentally disrupting this would disrupt service to all of Schreiberwood.

See Appendix B (Data) - Local Fiber Considerations for more information.

This location is a critical component of our fiber masterplan to complete southwest section of campus loop:

- Fibre would need to be brought in from DH through Theatre access road into the new residence building to a larger demarc room, which will serve as router/distribution point for all residence (and other structures in this part of campus, should that arise). The path would need to pass-through to south side of building and out to new consolidation point via conduiting.
- On the other side of the loop, consolidation points linked by conduit (one south of Schreiberwood, one north of Leacock, running back to the flagpole via existing conduit) would need to be installed, then connected.
- Exact location of current conduiting should be available, please consult as-builts from Meeting Place project.
- This may be the most reliable way to provide fiber connectivity in advance do this work prior, install the consolidation points including one south of the new residence building that is outside of the staging/construction area, and not likely to be damaged. The building could be commissioned from this side, then the project would only need to provide pass-through, and a path back to Deerfield (this could also be done in advance!)

See Appendix A (Data) - Campus Fibre Map for more information.

f) Site Access

Pedestrian and vehicular routes, parking, and service areas are essential to the function of the campus, and must be carefully designed to minimize negative impacts on the campus experience. The following guidelines provide direction on how to support these essential functions while maintaining a high-quality public realm:

Main Entry and Pedestrian Routes

The proposed main entrance to the Residence Building will be off Residence Road. The entrance is located under the open passage space which provides access to the student event space along the north set of doors, while the south set of doors provide access to the main lobby.

The existing pedestrian network in the area of the project relies heavily on the paved pedestrian path that connects Parking Lot #6/OPH with Deerfield Hall/Erindale Theatre/Erindale Hall. It is essential that this path, potentially reconfigured as part of the project, is reopened once the project is completed.



Figure 3.0, Site Access and Main Entry. (Christensen & Co/ Montgomery Sisam)

Vehicular Access

Fire access and frequent deliveries have been considered and are integrated into the urban plaza space off the existing Residence Road. The project also utilizes and maintains the existing loading area.

The new Master Plan of the campus considers the realignment of Residence Road to improve intercampus vehicular movement. While this realignment will not be part of this project, it has been considered and designed for the future alignment.

Servicing and Fire Access

The RPHIX does not require a loading dock, but an easy access to a Storage/Garbage Room with exterior door (overhead door), similar to Erindale Hall Building, for the purpose of moving-in/out and through UTM Campus items. The storage room requires exterior loading unloading doors.

OPH front desk will have to be expanded (renovated) to accommodate other deliveries for the RPHIX such as mail. This expansion is not part of the RPHIX project.

Fire access for the New Residence Building has been considered carefully in the design process, especially given that the site is densely used by other residential buildings, and facilities (Parking Lot # 6 & OPH Loading Dock)

Hazardous Waste Disposal

In 2016, the University engaged Golder Associates to examine and provide an Asbestos Inventory Report for the Schreiberwood Residences. Subsequent annual re-assessments were done in 2017, 2018, 2019, 2022, and most recently in 2023. These reports, which are included in the appendix, all indicate the presence of asbestos in all the Schreiberwood Townhouse complexes.

An Environmental Consultant is currently being retained to conduct intrusive sampling as well as to provide a Designated Substances Survey Report (DSSR) and Hazardous Building Materials Removal Specifications, in order to support the collection, disposal, and removal of hazardous waste safely, efficiently, and in compliance with the University's environmental health and safety guidelines.



g) Campus Infrastructure Considerations

Utilities (district energy system, gas, electrical service, emergency power, water)

UTM's campus is effectively serviced by a central utilities system with most of its services centered in the Central Utilities Plant (CUP) and distributed to the campus' central building by a service tunnel. The campus' infrastructure and building systems are continually being upgraded. At the present time, CUP1 will initially serve the RPHIX Bldg until CUP2 (F2 Bldg.) is ready to serve the RPHIX Building.

District Energy System (Heating and Cooling)

There is sufficient floor space within the Central Utilities Plant to accommodate the proposed new boilers and chillers. The 1000 Tons of Cooling is planned to be added at CUP1 and will come online at the end of 2025. There is sufficient heating capacity to temporarily feed the NRB until the final connection to the new CUP2.

UTM has completed the replacement of the original cooling tower with a new state-of-the-art modular installation, and to upgrade the internal circulation within the CUP to meet the existing needs of the UTM campus. As well, the Maanjiwe nendamowinan Building installed a new 1000-ton (two stage) chiller to meet the DES needs of that building. This new chiller has been placed beside the two existing 1000-ton chiller. Even with these additions and upgrades, there is likely insufficient capacity to meet the incremental needs of the RPHIX Building (and any other growth in that sector).

Gas Service

There will be no natural gas distribution to the new residence building. However, the Construction Manager is considering propane set up for temporary heating while the building is under construction. Electrical Service

The electrical service will be derived by modifications to the current loop serving the residence on opening day. Once the F2 Building is completed, electrical service will be provided from the CUP2.

Emergency and Back-up Power

Currently, UTM has two central diesel-powered generators in the CUP1 with a total output of 1.5 MW. By December 2025, UTM will be adding an additional 750KW generator to the current 1.5MW. RPHIX will get emergency power from CUP2 which has generators once ready. On day 1 there will be no emergency power to this building.

The New Science Building currently under construction is equipped with a new generator that is installed in a location adjacent to the Science Building. The New Residence Building will not use a new generator. Refer to the Electrical Section for more information.

Domestic Water

A 150-mm-diameter watermain originating on Outer Circle Road enters the site from the west at the intersection with Residence Road. The watermain becomes a 200-mm-diameter watermain at the entrance to Parking Lot P6 and proceeds east, aligned just south of Residence Road. From these watermains, both domestic demand and fire protection is provided to all the existing residence buildings in the vicinity of the site with, the exception of Oscar Peterson Hall, which is serviced from a second 200-mm-diameter watermain off a tee, which follows the existing pedestrian path north to Erindale Studio Theatre. The new residence building will be serviced via a realigned 200-mm-diameter watermain running through the building's walkway opening. The proposed water service will generally follow the alignment of the northeast side of the building along the wooded area before connecting at the northwest face of the building. The water service for Oscar Peterson Hall will be diverted around the proposed residence building before reconnecting at each respective meter location. A Servicing and Stormwater Management Report prepared by WalterFedy in April 2022 confirms that the existing water networks within the UTM campus can provide adequate domestic and fire protection to the building.

Sanitary Lines:

An existing 300-mm-diameter sanitary sewer is located beneath Residence Road, servicing all the surrounding buildings in addition to the residences within the Schreiberwood complex. The sewer drains towards the southeast connecting with the remainder of the campus' sanitary sewer network along Outer Circle Road, and eventually leaves the University's land on the east side of the campus. The existing sanity service for Schreiberwood Townhouse Complex G will be removed back to the 300-mm-diameter mainline sanitary sewer in Residence Road. The proposed sanitary service will run beneath the existing asphalt roadway and outlet to the existing sanitary mainline within Residence Road.

Stormwater Pond

The campus has been identified as having a high-water table, estimated between 1-3 metres below the surface at any given point. The UTM campus is serviced by a stormwater pond (adjacent to the P4 Parking Lot area). Constructed in 2008, the Stormwater Pond's capacity was designed to accommodate the expected campus growth through to the full build out as was published in the Master Plan (circa 2000). The proposed development project conforms with the Master Drainage Plan developed for the University of Toronto Mississauga. This plan was approved by the City of Mississauga and the Credit Valley Conservation Authority. The UTM Pond, constructed in accordance with the Master Drainage Plan, was designed to accommodate a full build out of the UTM campus to an overall imperviousness of 40% for the 54.2 ha catchment draining to the facility. Various building expansions and planned redevelopment was accounted for when determining the ultimate overall imperviousness in the Master Drainage Plan for this facility.

The proposed new student residence is comprised of approximately 0.38 ha of impervious area, resulting in an increase of 825 sqm of impervious area. It is noted that the scope of work also includes changes to the existing servicing infrastructure in the vicinity of the proposed building. However, these works are not anticipated to increase the area of imperviousness. A Servicing and Stormwater Management Report prepared by WalterFedy in April 2022 has concluded that the existing stormwater management facilities and infrastructure are adequately sized to accommodate this development.

Vehicular Parking

Though founded as a suburban, automobile-oriented campus, the University of Toronto Mississauga has evolved to become a more urban and accessible campus. With the integration of public transit, the growing popularity of ride-sharing, and autonomous vehicle technology on the horizon, a major shift in travel patterns is occurring and will continue to grow at UTM. This shift will support the continued decrease in parking demand. However, over the long term, the campus will continue to rely on a large supply of parking, which will increasingly be provided in parking structures (above or below-grade) rather than surface parking lots.

A portion of the proposed development lies on top of the existing P6 Surface Parking Lot, which will be demolished in full to accommodate the new student residence building. This impacts 21 parking spaces, including two barrier-free spots. The two accessible parking spots will be relocated on Residence Road within the vicinity of Roy Ivor and Oscar Peterson Halls. No other parking is planned for this development. Since the entire UTM Campus is treated as one deed of property and parking is calculated for the entire campus, the proposed development will reduce the total number of surplus parking spots by 19. Visitor, short-term, and other accessible parking will need to be accessed in other lots located

throughout the campus. The project will, however, incorporate a layby area for drop-off, food delivery (such as DoorDash and Uber), as well as student move in/out. This is also in response to current challenges faced by OPH to manage food and package delivery to the residence complex.

Bicycle parking

The City of Mississauga has developed a Transportation Demand Management (TDM) Strategy and Implementation Plan that emphasizes the importance of TDM for an urbanizing city. It recommends actions for decreasing vehicle use by increasing the attractiveness of sustainable modes of transportation such as cycling. The city amended its Zoning Bylaw 0225-2007 on January 31, 2023, requiring residential developments with more than 20 dwelling units as well as non-residential uses with more than 1,000 sqm to provide both indoor bicycle parking spaces in an enclosed area with controlled access (Class A) and outdoor bicycle parking spaces in a publicly accessible location (Class B).

Although the City has not requested the project to provide any Class A bicycle parking spaces, the proposed development includes 8 Class B bicycle parking spaces located in proximity to the building's main entrance and in a highly visible area, which benefits from the building's security features.

h) Secondary Effects

Demolition of existing structures

The Student Housing & Residence Life is carefully managing the operation of existing buildings. The Schreiberwood residences are the oldest requiring the most improvements and renovations. Demolition of Complex G as well as the P6 Parking Lot are required in order to make room for the new proposed student residence, and follows long-term planning and asset management strategies. 36 existing beds will be removed as a result of demolishing Complex G, while reducing the impact on financial flow of Residence Operation.

• Staging requirements

The project will need to account for staging and changes in the Food Services area to accommodate addition of storage spaces allowing to provide food for additional 400 students.

• Impact on other buildings or projects in the sector (noise, access etc.)

The area of this project is adjacent to UTM residence complexes and relatively close the private non-UTM residences. It will be imperative to control noise and light pollution and comply with various city regulations.

Parking loss

UTM has carefully analyzed its parking inventory. Parking in P6 if affected will not be replaced as part of this project understanding site restrictions. Note: a large underground parking garage is planned in the new F2 building that is currently in design.

The project must maintain 2 existing Barrier-Free parking spots in the area.

• Impact on Infrastructure Underground Services

During construction, trucks and heavy vehicle movements will affect the Infrastructure Underground Services due to these services are buried close to road surface. The rerouting of the service road will also require services to be investigated and relocated.

• Fire Route

The fire route that serves the Schreiberwood complex needs to be maintained as per Mississauga Fire Department Standards, during and after construction.

i) Schedule

Please refer to the open cover letter for further schedule details.

IV.Resource Implications

a) Total Project Cost Estimate

The total estimated cost for the project includes but not limited to estimates or allowances for:

- construction costs (assuming a lump sum type of tender to qualified general contractors in the month of (date)
- contingencies
- taxes
- hazardous waste removal

decommission of hazardous substances

disposal costs for hazardous materials

release of area (hazardous materials) for unrestricted re-use

- site service relocates (specify)
- infrastructure upgrades in the sector (specify)
- secondary effects
- demolition
- landscaping
- permits and insurance
- Professional fees, architect, engineer, misc consultants (ie. LEED etc.), project management.
- computer and telephone terminations

- furniture and equipment
- miscellaneous costs [signage, security, other]
- commissioning
- donor recognition
- escalation
- Financing costs during design & construction

b) Operating Costs


Please refer to the in-camera cover letter for further details on operating cost estimates.

c) Funding Sources

Please refer to the cover letters for further details on funding sources.

I. Appendices

- 1) Housing Master Plan (on request)
- 2) Room Specification Sheets (on request)
- 3) Equipment/Furnishings schedules (on request)
- 4) Total Project Cost Estimate dated January 19, 2024
- 5) Background reports/studies
 - a) 2019 Schrieberwood Asbestos Report
 - b) 2017 Schrieberwood Asbestos Report
 - c) Existing Site Data Fibre Map
 - d) Local Fibre Considerations
- 6) University of Toronto Policy Statement of Energy Efficiency PPR New Project Charter
 - a) Charter
 - b) 100% CD Energy Report
 - c) Energy Target Comparison



Appendix 1 Housing Master Plan

(on request)

Appendix 2 Room Specification Sheets

(on request)

Appendix 3 Equipment/Furnishings Schedules

(on request)

Appendix 4 Total Project Cost Estimate

(dated January 19, 2024)

University Planning, Design & Construction

PROJECT NUMBER: P300-20-009

PROJECT MANAGER: Ed Bush CAMPUS: UTM

TOTAL PROJECT COST (TPC) For Overall Project

PROJECT NAME: **NEW RESIDENCE at UTM**

PROJECT DURATION: 27 Months

Number	ltem	Remarks	Base Cost	HST (3.41%)	Cost	Notes
CONSTRUCTION				` ′		
835730	Construction: Main Contract	See notes	93,713,780	3,195,640	96,909,420	Α
835752	Construction: Other Contract	N/A	-		-	<u> </u>
835754	Secondary Effects	See notes	200,000	6,820	206,820	В
835757	Construction Contingency	See notes - calculated at 10% of Main Contract	9,371,378		9,690,942	
			9,3/1,3/0	319,564	9,090,942	μ.
835762	Hazardous Waste Removal	Included in Main Contract	-	-	-	
835765	Demolition Services	Included in Main Contract				
835768	Site Preparation	See notes	311,185	10,611	321,796	D
				Total Construction	\$107,128,978	
LANDSCAPING	h					
835755	Landscaping Services	Included in Main Contract	-	Total I and a animu	- 60	+
DEDMITO INCLID	ANOF			Total Landscaping	\$0	_
PERMITS, INSURA		D. 14:	405.000		405.000	
835400	Licences / Permits	Building permit and any CVCA fees - SPA \$125,000 - HST excluded	425,000	-	425,000	
836700	Insurance	Calculated at 1% of Main Contract	937,138	31,956	969,094	
			Total	Permits, Insurance	\$1,394,094	
PROFESSIONAL	FEES					
835200	Consulting	See notes	4,777,940	162,928	4,940,868	Е
835201	Consultants: Disbursements	See notes	363,943	12,410	376,353	F
835204	Construction Management Fees	Included in Main Contract		_	· -	
835206	Other Consultants	See notes	714,338	24,359	738,697	G
835210	Legal Services	Legal fees between 10K and 1% of construction cost	100,000	3,410	103,410	_
835720	D&E Subconsultant Fees	N/A	100,000	J, 4 IU	100,410	\vdash
			1	·	-	<u> </u>
835721	External Project Management Fees	Included In Project Management - Fees (GL 895725)	1	-	-	⊢
895720	Design Fees: In House	N/A	1	-	-	⊢
895721	Design: Disbursements	N/A		-	-	<u> </u>
835723	Project Disbursements	Allowance	25,000	853	25,853	_
895725	Project Management: Fees	2.5% of hard costs - HST excluded	\$2,703,534	-	2,703,534	
	-	-	Tota	l Professional Fees	\$8,888,714	
SERVICES TO SIT	E					
835700	Site Services and Infrastructure	Allowance	150,000	5,115	155,115	
				Total Site Services	\$155,115	
COMPUTER WIRI	NG AND TELEPHONES					
821110	Equipment: Computing: Purchase	IT backbone, routers, switches, WAP's.Cabling in Main Contract	500,000	17,050	517,050	
835010	Telephone Line Service	3	150,000	5,115	155,115	
				/iring & Telephones	\$672,165	
MOVING AND OT	AONO	T	Total Computer Vi	ining a relephones	ψ01 2 , 100	-
MOVING AND STA		Alleman	50,000	4 705	F4 70F	
837100	Moving	Allowance	50,000	1,705	51,705	
837101	Staging	Allowance	50,000	1,705	51,705	
			Total I	Moving and Staging	\$103,410	
FURNISHINGS AN	ID EQUIPMENT					
820010	Furniture: Purchase	Loose furniture for dorm rooms, common rooms, kitchenettes	3,000,000	102,300	3,102,300	
821010	Equipment: Purchase	N/A	_	_	_	
821510	Equipment: Audio / Visual: Purchase	Supply and programming of AV equipment. Cabling in main contract	350,000	11,935	361,935	
821610	Equipment: Research: Purchase	N/A	-	-	-	
	' '	•	Total Furnishi	ngs and Equipment	\$3,464,235	
OTHERS					. , ,	
820011	Interior Signage	Door signage only in Main Contract	50,000	1,705	51,705	
821325	Security and Access Systems	Terminations, equipment and programming - cabling in Main Contract	160,000	5,456	165,456	
835070	Courier		5,000	171	5,171	
835756	Exterior Signage		75,000	2,558	77,558	\vdash
835764	Client Construction Expenses	N/A	75,500	2,000	11,550	\vdash
835766	Ceremonies	Groundbreaking and opening functions	10,000	341	10,341	\vdash
835900			10,000	341	10,341	\vdash
	Advertising / Marketing	N/A	I	-	-	—
836430	Donor Recognition	N/A	450.000		455.115	<u> </u>
890670	Facilities & Services Internal	Trades Incl. Fire-Utilities-Consultant, shut downs	150,000	5,115	155,115	
				Total Others	\$465,345	_
				SUB TOTAL:	\$122,272,057	
PROJECT CONTIL						
835758	Project Contingency	Carried at 2.5%	3,056,801	-	3,056,801	4
			Total P	roject Contingency	\$3,056,801	
FINANCE COSTS						
835300	Interest Charges		461,125	-	461,125	L
835305	Capital Projects Financing Charges		-	-	-	
					\$461,125	L^{-}
					6405 300 000	
Reviewed by		Executive Director, Capital Projects Group, UPDC		AL PROJECT COST:	\$125,789,983	<u></u>
Client Signature:		Recommended by:	Approved by:	Digitally	igned by Dave	
]	n a	1				1
	Date: 2024.01.19		L L)ave L	ehto Date: 2024	1 01 10 16 22 55	1
	16:55:50 -05'00'			Ostoo!	+.01.19 16:22:55	<u> </u>
				-05'00'		1
						L
\$2,703,534	Project Management Fees	Date:	Date:	0 03 00		+

PROJECT NUMBER: P300-20-009
PROJECT NAME: NEW RESIDENCE at UTM

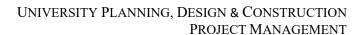
PROJECT MANAGER: Ed Bush
CAMPUS: UTM
PROJECT DURATION: 27 Months

Note	GL	Item	Remarks	Base Cost	HST 3.41%	Cost
Α	835730	Construction: Main Contract				
		Division 2-16 (Including allowance for target bid reductions)	Multiplex Budget January 15, 2024	\$77,327,312	\$2,636,861	\$79,964,173
		General Conditions (RFP Definition)	CM Proposal - August 30, 2023	\$1,742,084	\$59,405	\$1,801,489
		General Conditions - Additional	Multiplex Budget January 15, 2024	\$3,564,771	\$121,559	\$3,686,330
		Payroll / Staffing Costs	CM Proposal - August 30, 2023	\$3,620,543	\$123,461	\$3,744,004
		CM Fee	CM Proposal - August 30, 2023	\$1,976,500	\$67,399	\$2,043,899
		Performance / Labour and Material Payment Bond	Multiplex Budget January 15, 2024	\$565,355	\$19,279	\$584,634
		Sub-Contractor Default Insurance		\$948,148	\$32,332	\$980,480
		Sub-Contractor Default Insurance	Multiplex Budget January 15, 2024 Sub-Total	\$89,744,713	\$3,060,295	\$92,805,008
		Phase 1 - Pre-Construction Services	CM Proposal - August 30, 2023	\$649,067	\$22,133	\$671,200
		Early Works - General Expenses	Included	\$049,007 \$0	\$22,133 \$0	\$071,200 \$0
			Included	\$0	\$0 \$0	\$0
		Early Works - Payroll / Staffing Costs				
		Underslab Drainage	Not part of IFT drawings and specifications	\$150,000	\$5,115	\$155,115
		Monitoring Well Decommissioning	Not part of IFT drawings and specifications	\$20,000	\$682	\$20,682
		Design Allowance	Included in 10% Contingency	\$0	\$0	\$0
		HV Feeder Relocation (1500kVA Xfmr to Roy Ivor)	Allowance	\$100,000	\$3,410	\$103,410
		HV Terminations	Allowance	\$50,000	\$1,705	\$51,705
		Escalation	Sub-trade escalation included where applicable	\$0	\$0	\$0
		Consumption - Water, Gas, Electricity	Excluded	\$0	\$0	\$0
		Value Engineering Opportunities	Excluded	\$0	\$0	\$0
		Permananent Connections to Future CUP2	Allowance	\$3,000,000	\$102,300	\$3,102,300
		Main Contract Total:		\$93,713,780	\$3,195,640	\$96,909,420
В	835754	Secondary Effects				*
		Relocation of Compactor / Modifications - Oscar Peterson Hall	Allowance	\$50,000	\$1,705	\$51,705
		New Accessible Parking Spaces	Allowance	\$150,000	\$5,115	\$155,115
		Ecological Ofsetting Plan	Excluded - Described in Environmental Impact Study (EIS)	\$0	\$0	\$0
		Secondary Effects Total		\$200,000	\$6,820	\$206,820
С	835757	Construction Contingency Post Contract	Estimated @ 10% of main contract	\$9,371,378	\$319.564	\$9,690,942
		Construction Contingency - Post Contract	Estimated @ 10% of main contract		1	
		Construction Contingency Total	<u> </u>	\$9,371,378	\$319,564	\$9,690,942
D	835768	Site Preparation				
_	000100	New 1000kVA Transformer and Related Work	Alectra - UofT PO#30	\$311,185	\$10,611	\$321,796
		Site Preparation Total		\$311,185	\$10,611	\$321,796
Е	835200	Consulting		A=0==00	407.000	****
		Schematic Design Phase		\$797,723	\$27,202	\$824,926
		Design Development Phase		\$531,815	\$18,135	\$549,950
		Construction Document Phase		\$1,329,539	\$45,337	\$1,374,876
		Bidding and Negotiating Phase	Part of Phase 2	\$27,397	\$934	\$28,331
		Construction Phase	Part of Phase 2	\$1,273,940	\$43,441	\$1,317,381
		Warranty Phase	Part of Phase 2	\$68,491	\$2,336	\$70,827
			Sub-Total	\$4,028,905	\$137,386	\$4,166,291
		Change Order 1	Cost Consulting Alternative Mechanical Systems	\$3,500	\$119	\$3,619
		Change Order 2	Additional Fees for VE and Cost Analysis	\$10,000	\$341	\$10,341
		Change Order 3	Feasibility Study for CUP1 Temporary Services	\$15,000	\$512	\$15,512
		Change Order 4	Additional Fees Services for CUP2 Connection	\$121,660	\$4,149	\$125,809
		Change Order 5	Wetland Landscape Redesign / Water Balance	\$19,975	\$681	\$20,656
		Change Order 5	Penthouse Enclosure Design	\$45,900	\$1,565	\$47,465
		Change Order 6	Authorization of Phase 2 - Included Above	\$0	\$0	\$0
		Change Order X	Additional Cost Consulting - IFT Set & Reconciliation	\$33,000	\$1,125	\$34,125
		Change Order X	Additional Services - CM Delivery Scope	\$250,000	\$8,525	\$258,525
		Allowance for Additional Services	Additional Convices City Delivery Coope	\$250,000	\$8,525	\$258,525
		Consulting Total		\$4,777,940	\$162,928	\$4,940,868
				+ 1, ,	+ + + + + + + + + + + + + + + + + + + 	+ 1,0 12,000
F	835201	Consultant - Disbursements				
		Disbursements	Upset Amount for Disbursements - Per Contract	\$363,943	\$12,410	\$376,353
		Consultant - Disbursements Total		\$363,943	\$12,410	\$376,353
G	835206	Other Consultants				
Ü	033200	Arborist - Sumac Environmental Consulting Ltd	Arborist Report per proposal January 26, 2022	\$1,600	\$55	\$1,655
		EIS - Sumac Environmental Consulting Ltd.	EIS per proposal December 7, 2021	\$8,510	\$290	\$8,800
			POC-01 Additional Services - MECP / EIS	\$2,860	\$98	\$2,958
		EIS - Sumac Environmental Consulting Ltd EIS - Sumac Environmental Consulting Ltd	Additional Services - ElS Update (Allowance)	\$1,500	\$51	\$2,956 \$1,551
		Geotechnical & Environmental Consulting Services - Terraprobe	Geotechnical and Hydro-Geological Report	\$36,300	\$1,238	\$37,538
		Geotechnical & Environmental Consulting Services - Terraprobe		\$600	\$1,230 \$20	\$620
			POC-01 Additional Services			
		Geotechnical & Environmental Consulting Services - Terraprobe	POC-02 Additional Services - Dewatering Induced Settlement	\$2,010 \$15,000	\$69 \$512	\$2,079 \$15,512
		Geotechnical & Environmental Consulting Services - Terraprobe	Additional Service Allowance Cost Consulting per proposal August 27, 2021	\$15,000 \$23,250	\$512 \$793	\$15,512 \$24,043
		Cost Consulting - A.W. Hooker Associates Ltd				
		Cost Consulting - A.W. Hooker Associates Ltd	POC-01 Additional Services	\$32,000 \$5,343	\$1,091	\$33,091 \$5,524
		Cost Consulting - A.W. Hooker Associates Ltd	POC-01 Additional Services	\$5,342	\$182 \$180	\$5,524 \$5,446
		Subsurface Utilities Engineering (SUE) - Multiview	Design Locates and Mobilization	\$5,266	\$180	\$5,446
		Subsurface Utilities Engineering (SUE) - Multiview	Additional Service Allowance	\$0 \$220,400	\$0 \$7.505	\$0 \$227.605
		Commissioning Consulting Services - WSP	Commissining Services per proposal October 20, 2022	\$220,100	\$7,505	\$227,605
		Audio Visual Consultant		\$10,000	\$341	\$10,341
		Signage Consultant		\$25,000	\$853	\$25,853
		Testing & Inspection - 3rd Party		\$150,000	\$5,115	\$155,115
		Surveyor		\$25,000	\$853	\$25,853
		Allowance for Additional Services		\$150,000	\$5,115	\$155,115
		Other Consultants Total:		\$714,338	\$24,359	\$738,697



UNIVERSITY PLANNING, DESIGN & CONSTRUCTION PROJECT MANAGEMENT

SUMMARY PROJECT	T BUDGET CHANGE – GC Stream			
Project Name:	NEW RESIDENCE at UTM			
Project Number:	P300-20-009	Date:		19 January 2024
Original Budget:	\$11,996,252	Amount of Increa	ise:	\$113,793,731
Revised Budget:	\$125,789,983	% Increase =		+
Additional Funding Source:	, , , , , , , , , , , , , , , , , , , ,	Revised Occupar	ncv Date:	
•		_	,	
REASON FOR REQUEST (see appendices for details of request):			
Client request	Fire/other authority requirement	Unforeseen sit	e condition	
Coordination conflict	Advance to next phase of design	Full Project Ap	proval	
APPENDICES ATTACHED				
Appendix A:	Scope Changes	Appendix D:	Revised 1	
Appendix B:	Variances	Appendix E:	Previous	Approved Documents
Appendix C:	Original TPC			
Recommended by Project M	lanager			
Name:	Ed Bushj	Title:	Project Ma	nager
Signature:		Date:	19 January	y 2024
Approved:				
Name:	Nagib Wassef	Title:	Evecutive	Director, CPG
	Ivagin vvassei	_		
Signature:		Date:	19 January	y 2024
Department/Faculty Approva	al (Chair, Director or Dean):			
Name:	Luke Barber	Title:	UTM CAO	(Acting)
Signature:		Date:	19 January	y 2024
P.I. Name (Optional):		Title		
P.I. Signature (Optional):		Date:		
	e or Decrease is LESS THAN 10%			
Approved:				
Name:	Christine Burke	Title:	AVP, Unive	ersity Planning
Signature:		Date:		
Approved:				
Name:	David Lehto	Title:	Chief, UPE	OC.
Signature:	David Londo	Date:	Orner, Or L	
oignature.		Date.		
Approved:			Vice Desc'	dont Operations and Deal
Name:	Scott Mabury	Title:	Estate Par	dent, Operations and Real tnerships
Signature:	- Cook Masary	nue: Date:	_otato i di	arerempe
orginaturo.		Dato.		





REQUEST FOR APPROVAL OF PROJECT BUDGET CHANGE – GC Stream

APPENDIX A – DESCRIPTION OF CHANGES

Project Name: NEW RESIDENCE at UTM
Project Number: P300-20-009 Date of Request: 19 January 2024

State: Date approved, amount and approving body; Current stage of project; Why increase/decrease is required and how related to the approved project scope.

At the November 30, 2018 meeting of the Capital Project and Space Allocation (CaPS) Executive Committee, the project was brought forward and Terms of Reference approved.

At the June 8, 2020, Capital Project and Space Allocation (CaPS) Executive Committee meeting, the project was brought forward, and a Request for Consultant Fees to the order of \$4,857,237 was approved to retain Consultants for Schematic Design through to Construction Documentation.

At the February 23, 2023, Capital Project and Space Allocation (CaPS) Executive Committee meeting, the project was brought forward, and a Request for Additional Consultant Fees to the order of \$3,851,190 (for a cumulative project total of \$8,708,427) was approved to continue design services and initiate Construction Management Pre-Construction Services required to complete the Construction Documents through to the Tender Phase.

At the November 24, 2023, Capital Project and Space Allocation (CaPS) Executive Committee meeting, the project was brought forward, and the request for Early Works to the order of \$3,287,825 (for a cumulative project total of \$11,996,252) was approved to initiate demolition and site preparation for construction.

This request, as detailed in the attached documents, represents the increase for the anticipated costs related to the full costs of construction, completion of the design, contract administration, provisions of furnishings and equipment, contingencies and financing costs for the balance of the project.



REQUEST FOR APPROVAL OF PROJECT BUDGET CHANGE – GC Stream

APPENDIX B - VARIANCES

TPC Variance

 Project Name:
 NEW RESIDENCE at UTM

 Project Number:
 P300-20-009

 Date of Request:
 19-Jan-24

General Ledger of Accounts	Original TPC	Revised TPC	Variance
835730: Construction: Main Contract	\$ 3,287,825	\$ 96,909,420	\$ 93,621,595.00
835754: Secondary Effects	\$ -	\$ 206,820	\$ 206,820.00
835757: Construction: Contingency	\$ -	\$ 9,690,942	\$ 9,690,942.00
835768: Site Preparation	\$ -	\$ 321,796	\$ 321,796.00
835400: Licences / Permits	\$ 550,000	\$ 425,000	\$ (125,000.00)
836700: Insurance	\$ -	\$ 969,094	\$ 969,094.00
835200: Consulting	\$ 4,683,341	\$ 4,940,868	\$ 257,527.00
835201: Consultants - Disbursements	\$ 428,058	\$ 376,353	\$ (51,705.00)
835204: Construction Management Fees	\$ 1,654,560	\$ -	\$ (1,654,560.00)
835206: Other Consultants	\$ 465,345	\$ 738,697	\$ 273,352.00
835210: Legal Services	\$ -	\$ 103,410	\$ 103,410.00
835723: Project Disbursements	\$ 5,171	\$ 25,853	\$ 20,682.00
895725: Project Management Fees	\$ 659,034	\$ 2,703,534	\$ 2,044,500.00
835700: Site Services and Infrastructure	\$ -	\$ 155,115	\$ 155,115.00
821110: Equipment: Computing Purchase	\$ -	\$ 517,050	\$ 517,050.00
835010: Telephone Line Service	\$ -	\$ 155,115	\$ 155,115.00
837100: Moving	\$ -	\$ 51,705	\$ 51,705.00
837101: Staging	\$ -	\$ 51,705	\$ 51,705.00
820010: Furniture: Purchase	\$ -	\$ 3,102,300	\$ 3,102,300.00
821510: Equipment: Audio/Visual: Purchase	\$ -	\$ 361,935	\$ 361,935.00
820011: Interior Signage	\$ -	\$ 51,705	\$ 51,705.00
821325: Security and Access Systems	\$ -	\$ 165,456	\$ 165,456.00
835070: Courier	\$ 517	\$ 5,171	\$ 4,654.00
835756: Exterior Signage	\$ -	\$ 77,558	\$ 77,558.00
835766: Ceremonies	\$ -	\$ 10,341	\$ 10,341.00
890670: Facilities & Services Internal	\$ 50,000	\$ 155,115	\$ 105,115.00
835758: Project Contingency	\$ 212,401	\$ 3,056,801	\$ 2,844,400.00
835300: Interest Charges	\$ 	\$ 461,125	\$ 461,125.00
Total	\$ 11,996,252	\$ 125,789,984	\$ 113,793,732

Funding Source Variance

Source	Original Budge	et	Revised Bu	ıdget	Variance	
	\$	11,996,252	\$	125,789,984	\$	113,793,732

Appendix C - TPC Increase 2 (Original TPC)

University Planning
Design & Construction

NEW RESIDENCE at UTM P300-20-009

PROJECT MANAGER: Ed Bush
CAMPUS: UTM

TOTAL PROJECT COST (TPC)

TPC VERSION: Early Works - TPC Increase #2

PROJECT DURATION: 30 Months

Number	ltem	Remarks	Base Cost	HST (3.41%)	Cost Not
CONSTRUCTION					
835730	Construction: Main Contract	Early works scope	3,179,407	108,418	3,287,825
835752	Construction: Other Contract	N/A	-	-	-
835754	Secondary Effects	N/A	-	-	-
835757	Construction Contingency	Carried at 10% of main contract - excluded from early works	-	-	-
835762	Hazardous Waste Removal	Part of early works scope - part of townhouse demolition	-	-	-
835765	Demolition Services	Part of early works scope	_	_	_
835768	Site Preparation	Part of early works scope	-	_	-
					\$3,287,825
LANDSCAPING					\$0,201,020
835755	Landscaping Services	Included in main contract	_	_	_
000700	Landsdaping Corvices	moladed in main contact		Total Landscaping	\$0
				i otai Lanuscaping	\$ 0
PERMITS, INSURA		Development and State of Control	550,000		550,000
	Licences / Permits	Development application - SPA, Tree Removals, Demolition and Building Permit	550,000		550,000
836700	Insurance	Calculated at 1% of Main Contract			
			Tota	al Permits, Insurance	\$550,000
PROFESSIONAL	FEES				
835200	Consulting	Value adjusted to reflect revised contract amount.	4,528,905	154,436	4,683,341
835201	Consultants: Disbursements	Value adjusted to reflect revised contract amount.	413,943	14,115	428,058
835204	Construction Management Fees	Estimated amount for Pre-Construction Phase.	1,600,000	54,560	1,654,560
	-	Costing, Survey, Locates, Geotech, Arborist, Inspect/Test, and additional			
835206	Other Consultants	consultants including commissioning.	450,000	15,345	465,345
835210	Legal Services	Legal fees between 10K and 1% of construction cost		_	
835720	D&E Subconsultant Fees	N/A	_	_	
835721	External Project Management Fees	N/A]		
895720	Design Fees: In House	N/A]	i i	
895721	Design: Disbursements	N/A]		`
835723	Project Disbursements	Project Disbursements	5,000	- 171	5,171
895725	Project Disbursements Project Management: Fees	30% of the 2.25% of the anticipated final TPC at \$105M.	5,000 \$659,034	1/1	5,171 659,034
093723	Project Management: Fees	30% of the 2.25% of the anticipated linar TPC at \$105M.		15 () (5	
			101	tal Professional Fees	\$7,895,509
SERVICES TO SIT	_				
835700	Site Services and Infrastructure			-	-
				Total Site Services	\$0
COMPUTER WIRI	NG AND TELEPHONES		1		
	Equipment: Computing: Purchase	IT backbone, routers, switches, WAP's, switchgear. Cabling in main contract		_	-
835010	Telephone Line Service			_	-
			Total Computer L	Wiring & Telephones	\$0
MOVING AND STA	ACINC	ı	Total Computer I	Tilling a relephones	ţ0
	_				
837100	Moving			-	-
837101	Staging		<u> </u>	-	-
			I otal	Moving and Staging	\$0
FURNISHINGS AN	ND EQUIPMENT				
820010	Furniture: Purchase	Loose furniture for dorm rooms, common rooms, kitchenettes		-	-
821010	Equipment: Purchase	N/A	-	-	-
821510	Equipment: Audio / Visual: Purchase	Supply and programming of AV equipment. Cabling in main contract		-	-
821610	Equipment: Research: Purchase	N/A	-	-	-
			Total Furnish	ings and Equipment	\$0
OTHERS				·	
820011	Interior Signage: Purchase / Design	Door signage only in main contract			
821325	Security and Access Systems	Terminations, equipment and programming. Cabling in main contract			
835070	Courier		500	17	517
835756	Exterior Signage: Purchase / Design		500	17	311
835764	Client Construction Expenses	N/A		-	
		N/A	1	-	· _
835766	Ceremonies	Groundbreaking and opening functions		-	-
835900	Advertising / Marketing	N/A	1	-	·
836430	Donor Recognition	N/A		-	
890670	Facilities & Services Internal	Trades Incl: Fire-Utilities-Consultant, shut downs	50,000		50,000
			·	Total Others	\$50,517
				SUB TOTAL:	\$11,783,851
PROJECT CONTIL	NGFNCY			222.0.712	÷ · · , · 20,00 ·
	Project Contingency	Carried at 2.5%	212,401		212,401
				Project Contingency	\$212,401
FINANCE COST			ıotai	r roject contingency	φ 2 2,40
FINANCE COSTS	_	l _{ora}			<u> </u>
835300	Interest Charges	N/A	-	-	-
835305	Capital Projects Financing Charges	N/A	-	-	-
					\$0
			 		
					_
Reviewed by	<u>-</u>	Executive Director, Capital Projects Group, UPDC	TO ⁻	L PROJECT COST:	\$11,996,252
		·			. , , .
			l		
Client Signature:		Recommended by: Ed Bush	Approved by:		
		CD DLICLI Digitally signed by ED BUSH	DBrown		
		ED BUSH Digitally signed by ED BUSH Date: 2023.11.18 09:20:30 -05'00'			
\$659,034	Project Management Fees	Date: November 16, 2023	Date: 11/20/2023		

Appendix D - Full TPC (Revised TPC)

University Planning, Design & Construction

PROJECT NUMBER: P300-20-009

PROJECT MANAGER: Ed Bush
CAMPUS: UTM

TOTAL PROJECT COST (TPC)

For Overall Project

PROJECT NAME: NEW RESIDENCE at UTM

PROJECT DURATION: 27 Months

835752 Construc 835754 Secondai 835757 Construc 835762 Hazardo: 835765 Demolitic 835768 Site Prep LANDSCAPING 835755 Landscap PERMITS, INSURANCE 835400 Licences 836700 Insurance	ping Services	See notes N/A See notes See notes - calculated at 10% of Main Contract Included in Main Contract Included in Main Contract See notes Included in Main Contract Building permit and any CVCA fees - SPA \$125,000 - HST excluded	93,713,780 - 200,000 9,371,378 - 311,185	3,195,640 - 6,820 319,564 - - 10,611 Total Construction	96,909,420 206,820 9,690,942 - 321,796 \$107,128,978	A B C
835752 Construc 835754 Secondai 835757 Construc 835762 Hazardo: 835765 Demolitic 835768 Site Prep LANDSCAPING 835755 Landscap PERMITS, INSURANCE 835400 Licences 836700 Insurance	ction: Other Contract ary Effects ction Contingency usus Waste Removal on Services paration sping Services	N/A See notes See notes - calculated at 10% of Main Contract Included in Main Contract Included in Main Contract See notes Included in Main Contract	200,000 9,371,378 - 311,185	- 6,820 319,564 - - 10,611	206,820 9,690,942 - 321,796	B
835754 Seconda 835757 Construc 835762 Hazardot 835765 Demolitic 835768 Site Prep LANDSCAPING 835755 Landscap Landscap PERMITS, INSURANCE Licences 835400 Licences 836700 Insurance	ary Effects ction Contingency sus Waste Removal on Services paration aping Services s / Permits	See notes See notes - calculated at 10% of Main Contract Included in Main Contract Included in Main Contract See notes Included in Main Contract	9,371,378 - - 311,185	319,564 - - 10,611	9,690,942 - - 321,796	С
835757 Construct 835762 Hazardot 835765 Demolitic 835768 Site Prep LANDSCAPING 835755 Landscap Landscap PERMITS, INSURANCE 835400 Licences 1nsurance PROFESSIONAL FEES	ction Contingency sus Waste Removal on Services paration aping Services s / Permits	See notes - calculated at 10% of Main Contract Included in Main Contract Included in Main Contract See notes Included in Main Contract	9,371,378 - - 311,185	319,564 - - 10,611	9,690,942 - - 321,796	С
835762 Hazardot 835765 Demolitic 835768 Site Prep LANDSCAPING 835755 Landscap PERMITS, INSURANCE 835400 Licences 836700 Insurance PROFESSIONAL FEES	ous Waste Removal on Services paration aping Services s / Permits	Included in Main Contract Included in Main Contract See notes Included in Main Contract	311,185	- - 10,611	- - 321,796	
835762 Hazardot 835765 Demolitic 835768 Site Prep LANDSCAPING 835755 Landscap PERMITS, INSURANCE 835400 Licences 836700 Insurance PROFESSIONAL FEES	ous Waste Removal on Services paration aping Services s / Permits	Included in Main Contract See notes Included in Main Contract	-			D
835765 Demolitic 835768 Site Prep LANDSCAPING 835755 Landscap PERMITS, INSURANCE 835400 Licences 836700 Licences 816700 Insurance	paration sping Services s / Permits	Included in Main Contract See notes Included in Main Contract	-			D
835768 Site Prep LANDSCAPING 835755 Landscap PERMITS, INSURANCE 835400 Licences 836700 Insurance PROFESSIONAL FEES	paration sping Services s / Permits	See notes Included in Main Contract	-			D
LANDSCAPING 835755 Landscap PERMITS, INSURANCE 835400 Licences 836700 Insurance PROFESSIONAL FEES	ping Services	Included in Main Contract	-			
PERMITS, INSURANCE 835400 Licences 836700 Insurance PROFESSIONAL FEES	s / Permits	T	-	_	7101,120,010	
PERMITS, INSURANCE 835400 Licences 836700 Insurance PROFESSIONAL FEES	s / Permits	T	-	-		
835400 Licences 836700 Insurance PROFESSIONAL FEES		Duilding parmit and any CVCA face SDA \$125,000 UST evaluated			-	
835400 Licences 836700 Insurance		Building permit and any CVCA face SPA \$125,000 HST evaluded		Total Landscaping	\$0	
836700 Insurance PROFESSIONAL FEES		Puilding pormit and any CV/CA food SPA \$125,000 HST avaluded		, ,		
PROFESSIONAL FEES	e	Dullully perfill and any GVGA lees - SFA \$125,000 - 1151 excluded	425,000	-	425,000	
		Calculated at 1% of Main Contract	937,138	31,956	969,094	
			Total	Permits, Insurance	\$1,394,094	
835200 Consulting	na	See notes	4,777,940	162,928	4,940,868	Е
	ants: Disbursements	See notes	363,943	12,410	376,353	F
	ction Management Fees	Included in Main Contract	000,010	12,110	010,000	<u> </u>
			71/1 220	24.250	720 607	_
	onsultants	See notes	714,338	24,359	738,697	G
835210 Legal Sei		Legal fees between 10K and 1% of construction cost	100,000	3,410	103,410	<u> </u>
	bconsultant Fees	N/A	-	-	- 1	<u> </u>
	Project Management Fees	Included In Project Management - Fees (GL 895725)	- !	-	- !	<u> </u>
	Fees: In House	N/A	- !	1 -1	- !	L
	Disbursements	N/A	- !	-	_ !	
835723 Project D	Disbursements	Allowance	25,000	853	25,853	
895725 Project M	Management: Fees	2.5% of hard costs - HST excluded	\$2,703,534	-	2,703,534	
			Tota	l Professional Fees	\$8,888,714	
SERVICES TO SITE			1	i i		
835700 Site Serv	vices and Infrastructure	Allowance	150,000	5,115	155,115	
				Total Site Services	\$155,115	
COMPUTER WIRING AND 1						
821110 Equipme	ent: Computing: Purchase	IT backbone, routers, switches, WAP's.Cabling in Main Contract	500,000	17,050	517,050	
835010 Telephon	ne Line Service	· · · · · · · · · · · · · · · · · · ·	150,000	5,115	155,115	
•		*	Total Computer W	/iring & Telephones	\$672,165	
MOVING AND STAGING			,			1
837100 Moving		Allowance	50,000	1,705	51,705	
837101 Staging		Allowance	50,000	1,705	51,705	
			,	Moving and Staging	\$103,410	
FURNISHINGS AND EQUIP	MENT		10.0.7.1	normy and olaging	\$100,110	1
	e: Purchase	Loose furniture for dorm rooms, common rooms, kitchenettes	3,000,000	102,300	3,102,300	-
			3,000,000	102,300	3,102,300	
	ent: Purchase	N/A	250,000	44.005	204.025	-
	ent: Audio / Visual: Purchase	Supply and programming of AV equipment. Cabling in main contract	350,000	11,935	361,935	1
821610 Equipment	ent: Research: Purchase	N/A	Tatal Francishi		<u> </u>	-
			i otai Furnisnii	ngs and Equipment	\$3,464,235	
OTHERS	2'	Barantina and the Mat. Co. 1				<u> </u>
820011 Interior S		Door signage only in Main Contract	50,000	1,705	51,705	L
	and Access Systems	Terminations, equipment and programming - cabling in Main Contract	160,000	5,456	165,456	L
835070 Courier			5,000	171	5,171	L
835756 Exterior S		ĺ	75,000	2,558	77,558	<u> </u>
	onstruction Expenses	N/A	- !	-	- 1	L
835766 Ceremon		Groundbreaking and opening functions	10,000	341	10,341	
	ing / Marketing	N/A		-	-	
836430 Donor Re	lecognition	N/A	-	[-l	- '	
	s & Services Internal	Trades Incl. Fire-Utilities-Consultant, shut downs	150,000	5,115	155,115	
				Total Others	\$465,345	
				SUB TOTAL:	\$122,272,057	1
			1		,,	1
PROJECT CONTINGENCY		la di dia mana	3,056,801	[.l.	3,056,801	
	Contingency	Carried at 2.5%		Project Contingency	\$3,056,801	t
		Carried at 2.5%	Total P		,,	4
		Carried at 2.5%	Total P			
835758 Project C	Contingency	Carried at 2.5%	Total P 461,125	_	461,125	
835758 Project C FINANCE COSTS 835300 Interest C	Contingency	Carried at 2.5%		:	461,125 -	
835758 Project C FINANCE COSTS 835300 Interest C	Contingency Charges	Carried at 2.5%		-	-	
835758 Project C FINANCE COSTS 835300 Interest C	Contingency Charges	Carried at 2.5%			461,125 - \$461,125	
835758 Project C FINANCE COSTS 835300 Interest C	Contingency Charges	Carried at 2.5%		:	-	
835758 Project C FINANCE COSTS 835300 Interest C 835305 Capital P	Contingency Charges	Executive Director, Capital Projects Group, UPDC	461,125 -	AL PROJECT COST:	\$461,125	
835758 Project C FINANCE COSTS 835300 Interest C 835305 Capital P Reviewed by	Contingency Charges	Executive Director, Capital Projects Group, UPDC	461,125 - TOTA	L PROJECT COST:	-	
835758 Project C FINANCE COSTS 835300 Interest C 835305 Capital P	Contingency Charges		461,125 -	AL PROJECT COST:	\$461,125	
835758 Project C FINANCE COSTS 835300 Interest C 835305 Capital P Reviewed by	Contingency Charges	Executive Director, Capital Projects Group, UPDC	461,125 - TOTA	AL PROJECT COST:	\$461,125	
835758 Project C FINANCE COSTS 835300 Interest C 835305 Capital P Reviewed by	Contingency Charges	Executive Director, Capital Projects Group, UPDC	461,125 - TOTA	AL PROJECT COST:	\$461,125	
835758 Project C FINANCE COSTS 835300 Interest C 835305 Capital P Reviewed by	Contingency Charges	Executive Director, Capital Projects Group, UPDC	461,125 - TOTA	AL PROJECT COST:	\$461,125	

PROJECT MANAGER: Ed Bush
CAMPUS: UTM
PROJECT DURATION: 27 Months

Note	GL	<u>Item</u>	Remarks	Base Cost	HST 3.41%	Cost
Α	835730	Construction: Main Contract				
		Division 2-16 (Including allowance for target bid reductions)	Multiplex Budget January 15, 2024	\$77,327,312	\$2,636,861	\$79,964,173
		General Conditions (RFP Definition)	CM Proposal - August 30, 2023	\$1,742,084	\$59,405	\$1,801,489
		General Conditions - Additional	Multiplex Budget January 15, 2024	\$3,564,771	\$121,559	\$3,686,330
		Payroll / Staffing Costs	CM Proposal - August 30, 2023	\$3,620,543	\$123,461	\$3,744,004
		CM Fee	CM Proposal - August 30, 2023	\$1,976,500	\$67,399	\$2,043,899
		Performance / Labour and Material Payment Bond	Multiplex Budget January 15, 2024	\$565,355	\$19,279	\$584,634
		Sub-Contractor Default Insurance	Multiplex Budget January 15, 2024	<u>\$948,148</u>	\$32,332	\$980,480
			Sub-Total	\$89,744,713	\$3,060,295	\$92,805,008
		Phase 1 - Pre-Construction Services	CM Proposal - August 30, 2023	\$649,067	\$22,133	\$671,200
		Early Works - General Expenses	Included	\$0	\$0	\$0
		Early Works - Payroll / Staffing Costs	Included	\$0	\$0	\$0
		Underslab Drainage	Not part of IFT drawings and specifications	\$150,000	\$5,115	\$155,115
		Monitoring Well Decommissioning	Not part of IFT drawings and specifications	\$20,000	\$682	\$20,682
		Design Allowance	Included in 10% Contingency	\$0	\$0	\$0
		HV Feeder Relocation (1500kVA Xfmr to Roy Ivor)	Allowance	\$100,000	\$3,410	\$103,410
		HV Terminations	Allowance	\$50,000	\$1,705	\$51,705
		Escalation	Sub-trade escalation included where applicable	\$0	\$0	\$0
		Consumption - Water, Gas, Electricity	Excluded	\$0	\$0	\$0
		Value Engineering Opportunities	Excluded	\$0	\$0	\$0
		Permananent Connections to Future CUP2	Allowance	\$3,000,000	\$102,300	\$3,102,300
		Main Contract Total:		\$93,713,780	\$3,195,640	\$96,909,420
		main contract rotal.		400,110,100	ψο, 100,040	\$50,500,420
В	835754	Secondary Effects				
		Relocation of Compactor / Modifications - Oscar Peterson Hall	Allowance	\$50,000	\$1,705	\$51,705
		New Accessible Parking Spaces	Allowance	\$150,000	\$5,115	\$155,115
		Ecological Ofsetting Plan	Excluded - Described in Environmental Impact Study (EIS)	\$0	\$0	\$0
		Secondary Effects Total		\$200,000	\$6,820	\$206,820
С	835757	Construction Contingency		****		******
		Construction Contingency - Post Contract	Estimated @ 10% of main contract	\$9,371,378	\$319,564	\$9,690,942
		Construction Contingency Total		\$9,371,378	\$319,564	\$9,690,942
D	835768	Site Preparation				
	000700	New 1000kVA Transformer and Related Work	Alectra - UofT PO#30	\$311,185	\$10,611	\$321,796
		Site Preparation Total		\$311,185	\$10,611	\$321,796
				·		· · · · · · · · · · · · · · · · · · ·
E	835200	Consulting				
		Schematic Design Phase		\$797,723	\$27,202	\$824,926
		Design Development Phase		\$531,815	\$18,135	\$549,950
		Construction Document Phase		\$1,329,539	\$45,337	\$1,374,876
		Bidding and Negotiating Phase	Part of Phase 2	\$27,397	\$934	\$28,331
		Construction Phase	Part of Phase 2	\$1,273,940	\$43,441	\$1,317,381
		Warranty Phase	Part of Phase 2	<u>\$68,491</u>	<u>\$2,336</u>	<u>\$70,827</u>
			Sub-Total	\$4,028,905	\$137,386	\$4,166,291
		Change Order 1	Cost Consulting Alternative Mechanical Systems	\$3,500	\$119	\$3,619
		Change Order 2	Additional Fees for VE and Cost Analysis	\$10,000	\$341	\$10,341
		Change Order 3	Feasibility Study for CUP1 Temporary Services	\$15,000	\$512	\$15,512
		Change Order 4	Additional Fees Services for CUP2 Connection	\$121,660	\$4,149	\$125,809
		Change Order 5	Wetland Landscape Redesign / Water Balance	\$19,975	\$681	\$20,656
		Change Order 5	Penthouse Enclosure Design	\$45,900	\$1,565	\$47,465
		Change Order 6	Authorization of Phase 2 - Included Above	\$0	\$0	\$0
		Change Order X	Additional Cost Consulting - IFT Set & Reconciliation	\$33,000	\$1,125	\$34,125
		Change Order X	Additional Services - CM Delivery Scope	\$250,000	\$8,525	\$258,525
		Allowance for Additional Services	Traditional Collinsis Collinsis Collinsis	\$250,000	\$8,525	\$258,525
		Consulting Total		\$4,777,940	\$162,928	\$4,940,868
		<u> </u>				
F	835201	Consultant - Disbursements				
		Disbursements	Upset Amount for Disbursements - Per Contract	\$363,943	\$12,410	\$376,353
		Consultant - Disbursements Total		\$363,943	\$12,410	\$376,353
G	835206	Other Consultants				
•	000200	Arborist - Sumac Environmental Consulting Ltd	Arborist Report per proposal January 26, 2022	\$1,600	\$55	\$1,655
		EIS - Sumac Environmental Consulting Ltd.	EIS per proposal December 7, 2021	\$8,510	\$290	\$8,800
		EIS - Sumac Environmental Consulting Ltd	POC-01 Additional Services - MECP / EIS	\$2,860	\$98	\$2,958
		EIS - Sumac Environmental Consulting Ltd	Additional Services - EIS Update (Allowance)	\$1,500	\$51	\$1,551
		Geotechnical & Environmental Consulting Services - Terraprobe	Geotechnical and Hydro-Geological Report	\$36,300	\$1,238	\$37,538
		Geotechnical & Environmental Consulting Services - Terraprobe	POC-01 Additional Services	\$600	\$20	\$620
		Geotechnical & Environmental Consulting Services - Terraprobe	POC-02 Additional Services - Dewatering Induced Settlement	\$2,010	\$69	\$2,079
		Geotechnical & Environmental Consulting Services - Terraprobe	Additional Service Allowance	\$15,000	\$512	\$15,512
		Cost Consulting - A.W. Hooker Associates Ltd	Cost Consulting per proposal August 27, 2021	\$23,250	\$793	\$24,043
		Cost Consulting - A.W. Hooker Associates Ltd	POC-01 Additional Services	\$32,000	\$1,091	\$33,091
		Cost Consulting - A.W. Hooker Associates Ltd	POC-01 Additional Services	\$5,342	\$182	\$5,524
		Subsurface Utilities Engineering (SUE) - Multiview	Design Locates and Mobilization	\$5,266	\$180	\$5,446
		Subsurface Utilities Engineering (SUE) - Multiview	Additional Service Allowance	\$0	\$0	\$0
		Commissioning Consulting Services - WSP	Commissining Services per proposal October 20, 2022	\$220,100	\$7,505	\$227,605
		Audio Visual Consultant	The state of the s	\$10,000	\$341	\$10,341
		Signage Consultant		\$25,000	\$853	\$25,853
		Testing & Inspection - 3rd Party		\$150,000	\$5,115	\$155,115
		Surveyor		\$25,000	\$853	\$25,853
		Allowance for Additional Services		\$150,000	\$5,115	\$155,115
		Other Consultants Total:	<u> </u>	\$714,338	\$24,359	\$738,697

University Planning Design & Construction

NEW RESIDENCE at UTM P300-20-009

PROJECT MANAGER: Maroun Abou-Chacra

Appendix ใกษา (กษา 1) - TPC Increase 1

PROJECT DURATION: 30 Months

TOTAL PROJECT COST (TPC)

TPC VERSION: Consultants & Construction Manager TPC Increase #1

	TOTAL PROJECT COST (TPC)	TPC Increase #1	PROJECT DURATION.	oo months		
Number	Item	Remarks	Base Cost	HST (3.41%)	Cost	Notes
CONSTRUCTION	In the second second					
835730	Construction: Main Contract			-	-	
835752	Construction: Other Contract	N/A	-	-	-	
835754	Secondary Effects	N/A Carried at 10% of main contract	-	-	-	
835757	Construction Contingency	Carried at 10% of main contract	-	-	-	
835762	Hazardous Waste Removal	Contaminated soils removal and designated substances in townhouses		-	-	
835765	Demolition Services	Included in main contract		_	_	
835768	Site Preparation	Included in main contract	_	_	-	
000.00	one i reparation	moded in main contract			\$0	
LANDSCAPING				I	Ψ0	1
835755	Landscaping Services	Included in main contract	_	_	-	
			Д	Total Landscaping	\$0	
PERMITS, INSUR	ANCE		I	l com _mg	,	
·	1	Development Application: SPA (SPC & ZBA), Tree Applications &				.
835400	Licences / Permits	Building Permit Application,	550,000		550,000	1
836700	Insurance	Calculated at 1% of Main Contract	-	-	-	
			Tota	l Permits, Insurance	\$550,000	
PROFESSIONAL	FEES				,,,,,,,,,	
835200	Consulting	Value Adjusted to Reflect Revised Contract Amount.	4,528,905	154,436	4,683,341	2
835201	Consultants: Disbursements	Value Adjusted to Reflect Revised Contract Amount.	413,943	14,115	428,058	3
835204	Construction Management Fees	Estimated Amount for Pre-Construction Phase	1,600,000	54,560	1,654,560	4
		Costing, Survey, Locates, Geotech, Arborist, Inspect/Test, and				
835206	Other Consultants	additional consultants including commissioning.	450,000	15,345	465,345	5
835210	Legal Services	Legal fees between 10K and 1% of construction cost		-	-	
835720	D&E Subconsultant Fees	N/A	-	-	-	
835721	External Project Management Fees	N/A	-	-	-	
895720	Design Fees: In House	N/A	-	-	-	
895721	Design: Disbursements	N/A	-	-	-	
835723	Project Disbursements	Project Disbursements	5,000	171	5,171	
895725	Project Management: Fees	30% of the 2.25% of the Anticipated Total TPC of \$105M.	\$659,034		659,034	6
			Tota	al Professional Fees	\$7,895,509	
SERVICES TO SIT						
835700	Site Services and Infrastructure			-	-	
				Total Site Services	\$0	
COMPUTER WIRI	NG AND TELEPHONES					
821110	Equipment: Computing: Purchase	IT backbone, routers, switches, WAP's, switchgear. Cabling in main		_	_	
021110		contract				
835010	Telephone Line Service			-	-	
			Total Computer V	Viring & Telephones	\$0	
MOVING AND ST	AGING					
837100	Moving			-	-	
837101	Staging			-	-	
			Total	Moving and Staging	\$0	
FURNISHINGS AN						
820010	Furniture: Purchase	Loose furniture for dorm rooms, common rooms, kitchenettes		-	-	
821010	Equipment: Purchase	N/A	-	-	-	
821510	Equipment: Audio / Visual: Purchase	Supply and programming of AV equipment. Cabling in main contract		-	-	
821610	Equipment: Research: Purchase	N/A		-		
			Total Furnish	ings and Equipment	\$0	
OTHERS						
820011	Interior Signage: Purchase / Design	Door signage only in main contract		-	-	
821325	Security and Access Systems	Terminations, equipment and programming. Cabling in main contract		-	-	<u> </u>
835070	Courier		500	17	517	<u> </u>
835756	Exterior Signage: Purchase / Design	NIA		-	-	<u></u>
835764	Client Construction Expenses	N/A	· ·	-	-	<u> </u>
835766	Ceremonies	Groundbreaking and opening functions		-	-	<u> </u>
835900 836430	Advertising / Marketing	N/A N/A]	-	-	1
836430 890670	Donor Recognition		E0 000	-	E0.000	—
030010	Facilities & Services Internal	Trades Incl: Fire-Utilities-Consultant, shut downs	50,000	Total Others	50,000 \$50,517	1
-					\$50,517	
DDO ISST SSY	NOTNOV			SUB TOTAL:	\$8,496,026	2
PROJECT CONTI		Corried at 2.59/	040 404		040 404	7
835758	Project Contingency	Carried at 2.5%	212,401	Project Continue	212,401	_
FINANCE COSTS			ı otal i	Project Contingency	\$212,401	1-
835300		N/A				1
835300 835305	Interest Charges	N/A N/A	· ·	-	-	—
000000	Capital Projects Financing Charges	IN/A	·	·	<u>*</u>	1
					\$0	1-
						—
Reviewed by		Executive Director, Capital Projects Group, UPDC	тот	AL PROJECT COST:	\$8,708,427	1
	Mar				•	1
Client Signature:		Recommended by: Maroun Abou-Chacra PM	Approved by:			
Oigilatai C.			pp			1
	Luke Barber, ED D&PL LITM					
	Luke Barber, ED D&PI, UTM 2023-02-14					
\$659,034		Date: February 01, 2023	Date:			

Appendix E - (Page 2) - Initial TPC

University Planning, Design & Construction

TOTAL PROJECT COST (TPC)

Approval #1- Consulting Fees to 100% Construction Documents

PROJECT NUMBER: **P300-20-009**PROJECT NAME: **New Residence at UTM**

PROJECT MANAGER:
CAMPUS:
PROJECT DURATION:

Construction Man Contract No.	Number	Item	Remarks	Base Cost	HST (3.41%)	Cost
Description	CONSTRUCTION				, ,	
1967	835730	Construction: Main Contract			-	-
SERVICE CONTROLLED CON				-	-	-
Machine Services No.				-	-	-
Section Sect				-	-	-
Sampseacon					-	-
ADDRESSON DESCRIPTION OF TOTAL And STATE OF TOTAL A				_	-	-
EASISTANCE PROTECTION Services PERMITS, RESIDENCE PERMITS, RESID	000100	one i reparation	(VII)		<u>'</u>	\$0
PERSITS ABURANCE Data	I ANDSCAPING					40
Total Landscaping 1		Landscaping Services	N/A	-	-	-
PERMITS, RIJENANCE Subdisciption Subdisc				•	Total Landscaping	\$0
Secretary Secr	PERMITS, INSURA	NCE				
Total Permits, Insurance S425,00 Consultant Consult				425,000		425,000
Conclored at 10% of Nam Center Units (\$44,475,000.00) to end CD - 19% contingency for services and yet defined (portion multirials, additional design services) and the following services and yet defined (portion multirials, additional design services) and the following services and yet defined (portion multirials, additional design services) and yet defined (portion multirials) and yet design services and yet defined (portion multirials) and yet design services and yet defined (portion multirials) and yet defi	836700	Insurance	Calculated at 1% of Main Contract	-	-	-
Cacalisating				Total	Permits, Insurance	\$425,000
15% consigning or services not yet defined (portion materials, additional except or vices. In 25% of 15%	PROFESSIONAL F	EES				
Second						
182031 Consultaries Disbusements Consultation Subsumements Consultation Subsumements Consultation Subsumements Consultation Consultati	935300	Consulting		2 660 727	124 921	2 705 560
SSSIDE ON THE CONTRICTOR Management Fees Costing, Survey, Locates, Geolech, Andreit, Inspectif Feding (included at 200,000 8,525 286,5 885,500 bit of Consultaries had for epected amount for entire project) SSSIDE layed Services NA NA		•				189,278
Costage, Survey, Locates, Ceochard, Astronic, Tapapel Testing (included at half of expected amount for entire project) Logist Services NA NA NA SERVICE States Astronomism Free NA NA SERVICE States Astronomism Free NA SERVICE STORE Freed Management Free NA SERVICE STORE Total Professional Free SA 238,55 SERVICES TO SITE STORE Project Management Free NA SERVICES TO SITE NA Total Professional Free Total Site Services COMPUTER WIRNING AND TELEPHONES SERVICES TO SITE NA SERVICES TO SITE NA Total Site Services Total Site Services SERVICES TO SITE NA Total Professional Frees S4,238,54 SERVICES TO SITE NA SERVICES TO SITE NA SERVICES TO SITE NA Total Professional Frees S4,238,54 SERVICES TO SITE NA SERVICES TO SITE Total Professional Free Total Site Services S4,238,54 SERVICES TO SITE NA SERVICES TO SITE SERVICES TO SITE NA SERVICES TO SITE SERVICES TO SITE NA SERVICES TO SITE S				-		-
Secretary Secr			Costing, Survey, Locates, Geotech, Arborist, Inspect/Testing (included at			
BSST21				250,000	8,525	258,525
SSST71 External Project Management Fees NA				-	-	-
Best Design Feet in Notice NA				-	-	-
Separate Design: Debartmennets NA				-	-	-
### STATE Project Management Fees 325% 5.000 171 5.5 ### STATE Frotestional Fees 34,238,55				-	-	-
### SERVICES TO SITE ### SERVI			IVA	5,000	171	5,171
SERVICES TO STE 838700 Site Services and Infrastructure COMPUTER WIRTING AND TELEPHONES SERVICES TO STE COMPUTER WIRTING AND TELEPHONES SUPPORT Total Site Services COMPUTER WIRTING AND TELEPHONES SUPPORT Total Computer Wirting & Telephones MA STORD Total Computer Wirting & Telephones SUPPORT Total Moving and Staging FURNISHINGS AND EQUIPMENT Total Moving and Staging FURNISHINGS AND EQUIPMENT SUPPORT FURNISHINGS AND EQUIPMENT Total Moving and Staging FURNISHINGS AND EQUIPMENT Total Furnishings and Equipment SUPPORT Total Furnishings and Equipment Total Furnishings and Equipment Total Furnishings and Equipment SUPPORT Total Furnishings and Equipment Total Furnishings and Equipment SUPPORT SUPPORT SUPPORT Total Furnishings and Equipment SUPPORT SUPPORT SUPPORT Total Furnishings and Equipment SUPPORT SUPPORT SUPPORT SUPPORT Total Furnishings SUPPORT SU			3.25%	3,000	171	-
SERVICES TO SITE SITE Services and Infrastructure NIA COMPUTER WISHING AND TELEPHONES 201101 Equipment: Computing: Purchase 101101 Equipment: Computing: Purchase 101101 Equipment: Computing: Purchase 101101 Equipment: Purchase 101101 E		.,		Tota	l Professional Fees	\$4,238,542
COMPUTER WIRING AND TELEPHONES 20110 Equipment Computing: Purchase 30510 Tidephone Line Service Total Computer Wiring & Telephones NA Total Computer Wiring & Telephones 30510 Moving 30	SERVICES TO SIT	E		1		7.,,
COMPUTER WIRING AND TELEPHONES 335101 Telephone Line Service MOVING AND STAGING 35100 Moving N/A 35101 Slaging N/A 35101 Slaging N/A FUNNISHINGS AND EQUIPMENT 20010 Furnisher Eurobase N/A 20110 Equipment: Purchase N/A 20110 Equipment: Purchase N/A 20110 Equipment: Purchase N/A 20110 Equipment: Purchase N/A 20110 Equipment: Audio / Visual: Purchase N/A 20110 Equipment: Purchase N/A 30010 Equipment: Purchase Purchase N/A 30010 Equipment: Purchase Purchase N/A 30010 Equipment: Purchase Purchase Purchase N/A 30010 Equipment: Purchase Pu			N/A	-	-	-
### Section Equipment Computing: Purchase N/A ### Section					Total Site Services	\$0
Total Computer Wiring & Telephones Stelephones Stele	COMPUTER WIRIN					
MOVING AND STAGING 837100 Moving 837101 Staging FURNISHINGS AND EQUIPMENT FURNISHINGS AND EQUIPMEN					-	-
Moving	835010	Telephone Line Service	N/A	-	-	-
S37101 Moving NA				Total Computer W	iring & Telephones	\$0
Staging						
Total Moving and Staging				-	-	-
FURNISHINGS AND EQUIPMENT SU0010 Furnishings Purchase N/A	037 101	Staging	INA	Total I	Moving and Staging	\$0
## Subtract Purchase NA Purchase Purchas	FURNISHINGS AN	D FOLIIPMENT	Г	I Otal I	noving and Staging	Ψ
Equipment: Purchase N/A			N/A		-	_
Security and Access Systems				-	-	-
Total Furnishings and Equipment State					-	-
OTHERS 2011 Interior Signage: Purchase / Design N/A 2012 Security and Access Systems N/A 2013 Security and Access Systems N/A 33570 Courier Signage: Purchase / Design N/A 33576 Exterior Signage: Purchase / Design N/A 335764 Client Construction Expenses N/A 335766 Ceremonies N/A 335766 Ceremonies N/A 335900 Advertising / Marketing N/A 336430 Donor Recognition N/A 336430 Donor Recognition N/A 336430 Donor Recognition N/A 336430 Project Contingency Trades Incl. Fire-Utilities-Consultant, shut downs 50,000 1,705 51,7 Total Others \$52,2: PROJECT CONTINGENCY 335758 Project Contingency Carried at 3.0% 141,473 141,4 Total Project Contingency \$141,473 Total Project Contingency \$141,473 Reviewed by	821610	Equipment: Research: Purchase	N/A	-	-	-
Reviewed by				Total Furnishi	ngs and Equipment	\$0
R21325 Security and Access Systems N/A 835776 Courier 835776 Exterior Signage: Purchase / Design N/A 835766 Ceremonies N/A 835900 Advertising / Marketing N/A 836900 Advertising / Marketing N/A 836430 Donor Recognition N/A 836430 Donor Recognition N/A 836576 Facilities & Services Internal Trades Incl. Fire-Utilities-Consultant, shut downs 50,000 1,705 51,70 FROJECT CONTINGENCY 835758 Project Contingency Carried at 3.0% 141,473 141,473 141,473 141,473 141,473 141,473 141,473 141,473 141,473 153,5755 Capital Projects Financing Charges N/A Reviewed by Executive Director, Capital Projects Group, UPDC TOTAL PROJECT COST: \$4,857,25						
S357070 Courier S00 17 55					-	-
835756 Exterior Signage: Purchase / Design N/A			IN/A	500	- 17	517
S35764 Client Construction Expenses N/A			N/A	300	- 17	317
835766 Ceremonies 835900 Advertising / Marketing 8369430 Donor Recognition 890670 Facilities & Services Internal Trades Incl. Fire-Utilities-Consultant, shut downs Total Others \$52,22 \$UB TOTAL: \$4,715,7 PROJECT CONTINGENCY 835758 Project Contingency Carried at 3.0% Carried at 3.0% Interest Charges 835300 Interest Charges 835300 Interest Charges 835300 Capital Projects Financing Charges N/A Reviewed by Executive Director, Capital Projects Group, UPDC Recommended by: Approved by: Saher Fazilat, CAO, University of Toronto Mississauga Laragh Halldorson, Manager, Project Development, UPDC Costas Catsaros, Director, Project Development, UPDC				-]]	_
835900 Advertising / Marketing N/A	835766			ĺ	- [-
890670 Facilities & Šervices Internal Trades Incl. Fire-Utilities-Consultant, shut downs 50,000 1,705 51,77 Total Others \$52,22 SUB TOTAL: \$4,715,7 PROJECT CONTINGENCY SUB TOTAL: \$4,715,7 Total Project Contingency 141,473 141,47 FINANCE COSTS 835300 Interest Charges N/A 835305 Capital Projects Financing Charges N/A N/A Reviewed by	835900			-	- [-
Total Others \$52,22 RROJECT CONTINGENCY 835758 Project Contingency Carried at 3.0% 141,473 141,473 141,473 FINANCE COSTS 835300 Interest Charges N/A 700 141,473				-	-	-
SUB TOTAL: \$4,715,7 PROJECT CONTINGENCY 835758 Project Contingency Carried at 3.0% 141,473 141,473 141,473 FINANCE COSTS 835300 Interest Charges 835300 Capital Projects Financing Charges N/A	890670	Facilities & Services Internal	Trades Incl. Fire-Utilities-Consultant, shut downs	50,000		51,705
PROJECT CONTINGENCY 835758 Project Contingency Carried at 3.0% Total Project Contingency \$141,473 Interest Charges 835300 Interest Charges 835305 Capital Projects Financing Charges N/A Reviewed by						\$52,222
Reviewed byExecutive Director, Capital Projects Group, UPDC TOTAL PROJECT COST: \$4,857,23 Recommended by:					SUB TOTAL:	\$4,715,764
FINANCE COSTS 835300 Interest Charges Capital Projects Financing Charges N/A N/A N/A N/A N/A Reviewed by Executive Director, Capital Projects Group, UPDC Recommended by: Recommended by: Recommended by: Laragh Halldorson, Manager, Project Development, UPDC Costas Catsaros, Director, Project Development, UPDC			01		[
FINANCE COSTS 835300 Interest Charges Capital Projects Financing Charges N/A N/A Reviewed by	გ კ5/58	Project Contingency	Carned at 3.0%	,		141,473
835300 Interest Charges N/A N/A N/A Reviewed by Executive Director, Capital Projects Group, UPDC TOTAL PROJECT COST: \$4,857,25 Client Signature: Recommended by: Approved by: Saher Fazilat, CAO, University of Toronto Mississauga Laragh Halldorson, Manager, Project Development, UPDC Costas Catsaros, Director, Project Development, UPDC	FINIANIAE COOK		_	Total P	roject Contingency	\$141,473
Reviewed by Executive Director, Capital Projects Group, UPDC TOTAL PROJECT COST: \$4,857,200 Approved by: Saher Fazilat, CAO, University of Toronto Mississauga Laragh Halldorson, Manager, Project Development, UPDC Costas Catsaros, Director, Project Development, UPDC		Interset Charges	N/A			
Reviewed by				_	-	-
Reviewed by Executive Director, Capital Projects Group, UPDC TOTAL PROJECT COST: \$4,857,23 Client Signature:		Supra Tojoto i manong onargos	F-W-1	<u> </u>		\$0
Client Signature: Approved by: Saher Fazilat, CAO, University of Toronto Mississauga Laragh Halldorson, Manager, Project Development, UPDC Costas Catsaros, Director, Project Development, UPDC						\$ 0
Client Signature: Approved by: Saher Fazilat, CAO, University of Toronto Mississauga Laragh Halldorson, Manager, Project Development, UPDC Costas Catsaros, Director, Project Development, UPDC						
Client Signature: Approved by: Saher Fazilat, CAO, University of Toronto Mississauga Laragh Halldorson, Manager, Project Development, UPDC Costas Catsaros, Director, Project Development, UPDC	Reviewed by		_Executive Director, Capital Projects Group, UPDC	TOTA	AL PROJECT COST:	\$4,857,237
Saher Fazilat, CAO, University of Toronto Mississauga Laragh Halldorson, Manager, Project Development, UPDC Costas Catsaros, Director, Project Development, UPDC	Client Signature:	to the same of		Approved by:		·
and a stand and a standard as		- True		l		
and a stand and a standard as		7	<i>—</i> 0 <i>i</i>			
and a stand and a standard as	Saher Fazilat CAO III	niversity of Toronto Mississaura	Laragh Halldorson, Manager, Project Development, UPDC	Costas Catsaros. Directo	or, Project Development LIPD	C
şu project Management Fees Date: May 29, 2020 Date: May 29, 2020					,	
	\$0	Project Management Fees	Date: May 29, 2020	Date: May 29, 2020		

Appendix 5 Background Reports/Studies

Appendix 5a 2019 Schreiberwood Asbestos Report



REPORT

2019 Asbestos-Containing Building Materials Condition Re-Assessment

Building 323 (1) - Schreiberwood Residence

Submitted to:

University of Toronto

Mississauga Campus 3359 Mississauga Road Mississauga, Ontario L5L1C6

Submitted by:

Golder Associates Ltd. 6925 Century Avenue, Suite #100, Mississauga, Ontario, L5N 7K2, Canada +1 905 567 4444 1670039(3000) September 17, 2019

September 17, 2019 1670039(3000)

Distribution List

1 e-copy: University of Toronto

1 e-copy: Golder Associates Ltd.



i

September 17, 2019 1670039(3000)

Table of Contents

1.0	INTRODUCTION	1
2.0	PURPOSE & SCOPE	1
3.0	METHOD	1
4.0	REGULATIONS AND GUIDELINES	2
	FINDINGS AND RECOMMENDATIONS	
	LIMITATIONS	
	CLOSURE	

APPENDICES

APPENDIX A

Spreadsheet of Findings - Asbestos

APPENDIX B

Figures



September 17, 2019 1670039(3000)

1.0 INTRODUCTION

Golder Associates Ltd. (Golder) was retained by University of Toronto, Mississauga Campus to conduct an asbestos-containing materials (ACM) condition re-assessment for multiple buildings located at 3359 Mississauga Road, Mississauga, Ontario (the Site). The inspection was conducted July 22nd, 2019, by Mr. Chris Beavers, Occupational Hygiene Technologist of Golder's EHS Management and Compliance Group

The following report summarizes the scope of work, methodology and findings of the ACM re-assessment for the Building 323 (1) – Schreiberwood Residence

2.0 PURPOSE & SCOPE

The objective of the assessment was to inspect the condition and verify the quantities of previously identified visible and accessible ACM, as detailed within the following historical reports,

- "Asbestos-Containing Building Materials Assessment and Inventory", prepared by Golder, dated June 11, 2017 (2016 Asbestos Report);
- "Asbestos-Containing Building Materials Condition Re-Assessment", prepared by Golder, dated March 17, 2018 (2017 Asbestos Report); and,
- "Asbestos-Containing Building Materials Condition Re-Assessment", prepared by Golder, dated November 30, 2018 (2018 Asbestos Report).

The 2019 inspection was performed to meet legislative requirements for the ongoing management of the ACM at the Site. It was comprised of a visual non-intrusive assessment of the materials identified within the 2016 Asbestos Report. The scope of work included a review of the historical reports, a Site visit, and preparation of a report detailing the findings, and recommendations for the Site where warranted.

3.0 METHOD

The risk of exposure to asbestos fibres from asbestos-containing building materials is based on a number of factors including, accessibility, condition and friability of the material in question. These are primary factors that are typically used to establish the rationale for abatement options such as removal, encasement, or encapsulation, and for ongoing management. For the purpose of this condition assessment, these criteria were used to assess the condition of known materials and to provide subsequent recommendations. A brief overview of these factors is provided.

Friability: Friability is the ease at which a material will crumble under hand pressure. Materials that are tightly bound are considered non-friable. Friability is directly proportional to the exposure potential; as friability increases so does the exposure potential. The following scale (low to high) was used to assess the friability.

- Low: requires mechanical abrasion to release fibres;
- Medium: requires fair contact to release fibres; and,
- High: readily releases fibres with minimal contact.

Condition: The condition of the ACM indicates how easily fibres can be released into the air. The assessment of materials considers the quality of installation, deterioration, vandalism and/or damage. The following scale was used to assess the condition of ACM:



- Good: no damage, deterioration or insulation exposed;
- Fair: minor penetrating damage and/or unjacketing insulation (exposed but no signs of deterioration); and,
- Poor: material is exposed and significant areas dislodged.

Accessibility: If the ACM can be reached, it is subject to accidental or intentional contact and damage. ACM in high traffic areas or those close to heating, ventilation, lighting and plumbing systems which require maintenance are examples of high accessibility. The following scale was used to assess the accessibility of the material.

- High: areas within reach from ground level of all Site users;
- Medium: frequently entered maintenance areas within the reach of maintenance workers without ladders but from fixed ladders, catwalks or frequently entered pipe chases; and,
- **Low**: above 6 feet and visible from floor or ladder; or require removal of hatch or ceiling tile, includes rarely entered crawlspaces.

4.0 REGULATIONS AND GUIDELINES

The Regulation respecting Asbestos on Construction Projects and in Buildings and Repair Operations (O. Reg. 278/05) prescribes specific procedures for the identification of ACM, protocols for their ongoing management and procedures for repair, clean-up and removal. Section 8(3) of O. Reg. 278/05 prescribes that if ACM are suspected to be present or ought reasonably to be suspected, locations of the materials must be documented. It further prescribes the need to inspect and record observations of the ACM at reasonable intervals to determine its present condition and any required remedial action. Sections 8(5) define the necessity to update the record at a minimum of at least once in a 12 month period or when the Owner becomes aware of new relevant information.

5.0 FINDINGS AND RECOMMENDATIONS

According to the historical reports, the following materials were present and confirmed or presumed to be asbestos containing:

- Approximately 48,000 square feet of non-friable drywall joint compound, present throughout the walls and ceiling of units 15-22;
- Approximately 1,960 linear feet of non-friable grey caulking, present around the exterior windows throughout the residence;
- Approximately 750 linear feet of non-friable window glazing, present around the exterior windows throughout the residence;
- Approximately 1,400 linear feet of non-friable light brown caulking, present around the siding, throughout the residence;
- Non-friable black sink acoustic dampener, present on the underside of sink in units 19 and 45;
- Approximately 48,000 square feet of non-friable drywall joint compound, present throughout the walls and ceiling of units 23-27;



Approximately 20 fittings of friable pipe fitting insulation present in the basement laundry rooms throughout the residence;

- Approximately 48,000 square feet of non-friable drywall joint compound, present throughout the walls and ceiling of units 45-53;
- Approximately 60,000 square feet of non-friable drywall joint compound, present throughout the walls and ceiling of units 5-14;
- Approximately 24,000 square feet of non-friable drywall joint compound, present throughout the walls and ceiling of units 1-4;
- Approximately 42,000 square feet of non-friable drywall joint compound, present throughout the walls and ceiling of units 28-34;
- Approximately 5,500 square feet of friable texture coat, present on the ceiling in units 45-53; and,
- Approximately 48,000 square feet of non-friable drywall joint compound, present throughout the walls and ceiling of units 35-42.

Please refer to the 2016 Asbestos Report for detailed information regarding the extent of the ACM at the Site and associated sample results.

Based on the Site investigation, in conjunction with a review of the 2018 Asbestos Report, previously identified ACM were observed to be in good condition with the exception of the following materials:

Approximately 1 ft² of asbestos containing texture coat present on the first floor of unit 50. The ceiling should be repaired following Type 2 asbestos work procedures, as prescribed in O. Reg 278/05.

No further sampling was required during the investigation. The asbestos spreadsheet of findings has been updated to reflect the condition of the ACM at the Site and can be found in Appendix A. The site figures can be found in Appendix B.

Due to the minimal intrusive nature of the original investigation, a project specific pre-construction/pre-demolition survey is recommended prior to any interior and/or exterior renovation/demolition work to identify concealed materials not otherwise noted within this report.

6.0 LIMITATIONS

This report was prepared for the exclusive use of University of Toronto Mississauga Campus and is based on data and information collected during a Site visit conducted by Golder on July 22nd, 2019. This report is based solely on Site conditions encountered at the time of the Site visit, supplemented by historical information and data obtained by Golder as described in this report.

The quantities of ACM as reported, are estimates only and may not accurately reflect the exact quantities at the Site. Contractors retained to complete or quote on the abatement activities should independently confirm the reported quantities.

Please note that the 2016 Asbestos Report has not be physically updated or reissued; instead this document is intended to be read in conjunction with the 2016 Asbestos Report. Any subsequent ACM Inspections and or



changes to the building with respect to the asbestos-containing materials need to be incorporated into the Asbestos Management Plan for the Site.

The findings, observations and conclusions expressed by Golder in this report are not, and should not be considered, an opinion concerning compliance of any past or present owner or operator of the Site with any federal, provincial or local laws or regulations.

The conclusions and recommendations contained in this report are based upon professional opinions with regard to the subject matter. These opinions are in accordance with currently accepted environmental assessment standards and practices applicable to this location.

The data and findings presented in this report are valid as of the date of the Inspection but additional materials that are not currently known to contain asbestos may arise in the future. The passage of time, manifestation of latent conditions or occurrence of future events or changes to currently accepted environmental assessment standards and practice may warrant further exploration at the properties, analysis of the data, and re-evaluation of the findings, observations, and conclusions expressed in this report.

In evaluating the Site conditions, Golder has relied in good faith on information provided by others. We accept no responsibility for any deficiency, misstatements or inaccuracies contained in this report as a result of omissions, misinterpretations or fraudulent acts of the persons involved.

Golder will not be responsible for any real or perceived decrease in a property value, its saleability or ability to gain financing through the reporting of information in this report.

Additional asbestos containing building materials not identified in this report may become evident during demolition or renovation activities. Should additional information become available, Golder requests that this information be brought to our attention so that we may re-assess the conclusions presented herein.

7.0 CLOSURE

If you have any questions or require any further information, please feel free to contact the undersigned at (905) 567-4444. Thank you for the opportunity to be of service. We look forward to working with you again.



Signature Page

Golder Associates Ltd.

Christopher Beavers, B.Sc.

EHS Consultant

Robert Stoyanoff, MBA CChem CIH. Senior Industrial Hygienist

CB/RS:kc

Golder and the G logo are trademarks of Golder Associates Corporation

APPENDIX A

Spreadsheet of Findings - Asbestos





Schreiberwood Residence University of Toronto Mississauga, Mississauga, Ontario

11-2	B	Lovel	Metavial	December (in the	Est. Qty*	l luite	Condition	Friable	Acceptibility	Sam	ple #	0/ I T	Dhata wan ka	Commanda
Unit	Room	Level	Material	Description	EST. QTY	Units	Condition	Yes/No	Accessibility	Building	Sample	% and Type	Photographs	Comments
15-22	Throughout	Throughout	Drywall Joint Compound	Walls and ceiling	48,000	Sq.Ft.	Good	Yes	High	323 (1)	1A-H	2% Chrysotile asbestos		Manage in place. If scheduled for impact through renovation or demolition, remove following Type 1 or Type 2 asbestos work procedures, dependent upon method and quantity impacted, as prescribed under O. Reg. 278/05.
Throughout	Exterior	Ground Floor	Caulking	Grey window caulking around windows	1960	Ln.Ft.	Good	No	High	323 (1)	2A-C	0.7% Chrysotile asbestos		Manage in place. If scheduled for impact through renovation or demolition, remove following Type 1 asbestos work procedures as prescribed under O. Reg. 278/05.
Throughout	Exterior	Ground Floor		Window glazing from steel frame windows	750	Ln.Ft.	Good	No	High	323 (1)	3A-C	2% Chrysotile asbestos		Manage in place. If scheduled for impact through renovation or demolition, remove following Type 1 asbestos work procedures as prescribed under O. Reg. 278/05.
Throughout	Exterior	Throughout	Caulking	Brown caulking on brown window frames	105	Ln.Ft.	Good	No	High	323 (1)	4A-C	None detected		No action required
Throughout	Exterior	Throughout	Caulking	Dark brown caulking around front door and front windows	400	Ln.Ft.	Good	No	High	323 (1)	5A-C	None detected		No action required
15-22	Living Room and Entrance Hallway	Ground Floor	Texture Coat	Ceiling	1400	Sq.Ft.	Good	Yes	High	323 (1)	6A-G	None detected		No action required

Accessibility:

High: Accessible to All

Mod: Accessible to Maintenance Staff Only Low: Enclosed in Building Materials



Schreiberwood Residence University of Toronto Mississauga, Mississauga, Ontario

	_				- · · ·		6 II	Friable		Sam	ple#			•
Unit	Room	Level	Material	Description	Est. Qty*	Units	Condition	Yes/No	Accessibility	Building	Sample	% and Type	Photographs	Comments
Throughout	Exterior	Throughout	Caulking	Light brown flashing caulking present on the siding	1,400	Ln.Ft.	Good	No	High	323 (1)	7A-C	2% Chrysotile		Manage in place. If scheduled for impact through renovation or demolition, remove following Type 1 asbestos work procedures as prescribed under O. Reg. 278/05.
19, 42	Kitchen	Ground Floor	Sink Acoustic	Black sink acoustic	8	Sq.Ft.	Good	No	High	323 (1)	8A-C	3% Chrysotile asbestos	THE STATE OF THE S	Manage in place. If scheduled for impact through renovation or demolition, remove following Type 1 asbestos work procedures as prescribed under O. Reg. 278/05.
23-27	Throughout	Throughout	Drywall Joint Compound	Walls and ceiling	30,000	Sq.Ft.	Good	Yes	High	323 (1)	9A-G	2% Chrysotile asbestos		Manage in place. If scheduled for impact through renovation or demolition, remove following Type 1 or Type 2 asbestos work procedures, dependent upon method and quantity impacted, as prescribed under O. Reg. 278/05.
B Block, C Block, E Block, F Block	Storage Room, Laundry Room	Basement	Pipe Fitting Insulation	Associated with 2 inch line	20 Fittings	Each	Good	Yes	High	323 (1)	10A-C	45% Chrysotile asbestos	2	Manage in place. If scheduled for impact through renovation or demolition, remove following Type 2 asbestos work procedures as prescribed under O. Reg. 278/05.
Laundry Room	Laundry Room	Basement	Drywall Joint Compound	Ceiling in the stairwell	800	Sq.Ft.	Good	Yes	High	323 (1)	11A-C	None detected		No action required
43-53	Throughout	Throughout	Drywall Joint Compound	Walls and ceiling	66,000	Sq.Ft.	Good	Yes	High	323 (1)	12A-I	4% Chrysotile asbestos		Manage in place. If scheduled for impact through renovation or demolition, remove following Type 1 or Type 2 asbestos work procedures, dependent upon method and quantity impacted, as prescribed under O. Reg. 278/05.

Accessibility:

High: Accessible to All

Mod: Accessible to Maintenance Staff Only Low: Enclosed in Building Materials



Schreiberwood Residence University of Toronto Mississauga, Mississauga, Ontario

				5 4 4	F. (. 0)		0	Friable		Sam	ple#	o/ +=	Di v	2
Unit	Room	Level	Material	Description	Est. Qty*	Units	Condition	Yes/No	Accessibility	Building	Sample	% and Type	Photographs	Comments
23-27	Throughout	Throughout	Texture Coat	Ceiling	400	Sq.Ft.	Good	Yes	High	323 (1)	13A-C	None detected		No action required
5-14	Throughout	Throughout	Drywall Joint Compound	Walls and ceiling	60,000	Sq.Ft.	Good	Yes	High	323 (1)	14A-G	3% Chrysotile asbestos		Manage in place. If scheduled for impact through renovation or demolition, remove following Type 1 or Type 2 asbestos work procedures, dependent upon method and quantity impacted, as prescribed under O. Reg. 278/05.
5-14	Living Room	Ground Floor	Texture Coat	Ceiling	4,000	Sq.Ft.	Good	Yes	High	323 (1)	15A-G	None detected		No action required
1-4	Throughout	Throughout	Drywall Joint Compound	Walls and ceiling	24,000	Sq.Ft.	Good	Yes	High	323 (1)	16A-E	3% Chrysotile asbestos		Manage in place. If scheduled for impact through renovation or demolition, remove following Type 1 or Type 2 asbestos work procedures, dependent upon method and quantity impacted, as prescribed under O. Reg. 278/05.
1-4	Living Room	Ground Floor	Texture Coat	Ceiling	1600	Sq.Ft.	Good	Yes	High	323 (1)	17A-C	None detected		No action required
28-34	Throughout	Throughout	Drywall Joint Compound	Walls and ceiling	42,000	Sq.Ft.	Good	Yes	High	323 (1)	18A-G	3% Chrysotile asbestos		Manage in place. If scheduled for impact through renovation or demolition, remove following Type 1 or Type 2 asbestos work procedures, dependent upon method and quantity impacted, as prescribed under O. Reg. 278/05.

Accessibility:

High: Accessible to All

Mod: Accessible to Maintenance Staff Only Low: Enclosed in Building Materials

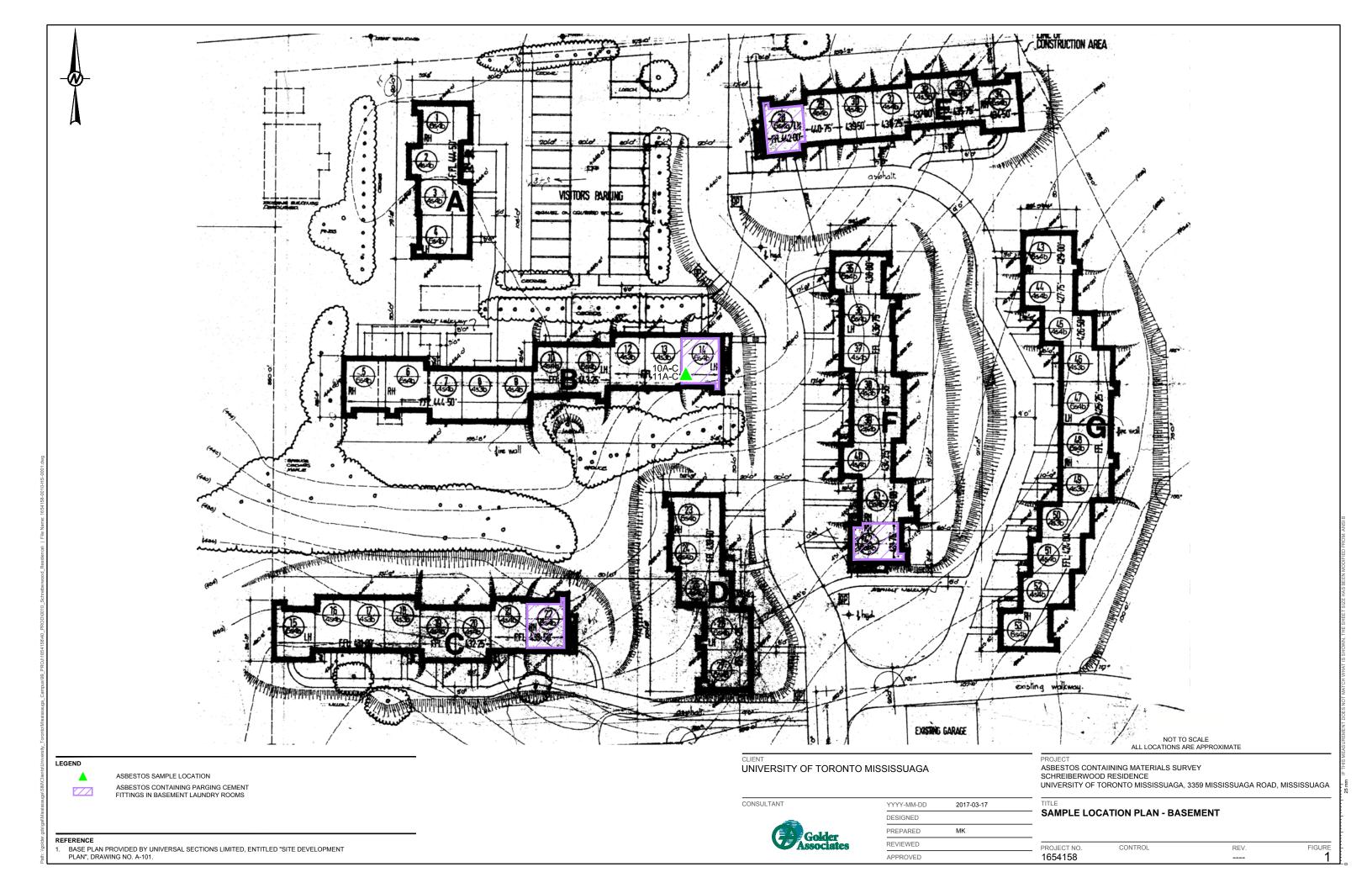


Schreiberwood Residence University of Toronto Mississauga, Mississauga, Ontario

	_		Mark and a	5	F. (0) *	11.26	O I'd	Friable	A	Sam	ple#	~	Place and a	2
Unit	Room	Level	Material	Description	Est. Qty*	Units	Condition	Yes/No	Accessibility	Building	Sample	% and Type	Photographs	Comments
28-34	Living Room	Ground Floor	Texture Coat	Ceiling	3,000	Sq.Ft.	Good	Yes	High	323 (1)	19A-G	None detected		No action required
43-53	Living Room	Ground Floor	Texture Coat	Ceiling	5500 (1ft2 damaged in Unit 50)	Sq. Ft.	Poor	Yes	High	323 (1)	20A-G	2% Chrysotile asbestos		Repair damaged ACM following Type 2 asbestos work procedures. If scheduled for impact through renovation or demolition, remove following Type 3 asbestos work procedures as prescribed under O. Reg. 278/05.
35-42	Throughout	Throughout	Drywall Joint Compound	Walls and ceiling	48000	Sq. Ft.	Good	Yes	High	323 (1)	21A-G	2% Chrysotile asbestos		Manage in place. If scheduled for impact through renovation or demolition, remove following Type 1 or Type 2 asbestos work procedures, dependent upon method and quantity impacted, as prescribed under O. Reg. 278/05.
35-42	Living Room	Ground Floor	Texture Coat	Ceiling	5,000	Sq. Ft.	Good	Yes	High	323 (1)	22A-G	None detected		No action required

APPENDIX B

Figures







golder.com

Appendix 5b 2017 Schreiberwood Asbestos Report



BUILDING 323- SCHREIBERWOOD RESIDENCE

Asbestos-Containing Building Materials Assessment and Inventory

Submitted to:

University of Toronto Mississauga Campus 3359 Mississauga Road Mississauga, Ontario L5L 1C6

Report Number: 1654158-1000 (R01)

Distribution:

3 Hard Copies - UTM 1 PDF Copy - UTM 1 File Copy - Golder





Table of Contents

PART A - REPORT REVIEW

1.0	INTRO	DUCTION	1
2.0	SURVE	Y METHOD	1
	2.1	Accessibility of Material	1
	2.2	Condition of Material	2
	2.3	Friability of Material	2
3.0	SAMPL	ING AND ANALYSIS METHOD	3
4.0	GENER	AL RECOMMENDATIONS	3
5.0	LIMITA [.]	TIONS	4
		ESCRIPTION	
		ISPECTION	
		TOS RESULTS SUMMARY	
9.0	RECOM	MMENDATIONS	Ç

i

APPENDICES

APPENDIX A

Sample Location and Confirmed ACM Location Plans

APPENDIX B

Asbestos-Containing Materials Inventory

APPENDIX C

Laboratory Certificate of Analysis



W.

SCHREIBERWOOD RESIDENCE ACM INVENTORY

PART A – REPORT OVERVIEW 1.0 INTRODUCTION

University of Toronto, Mississauga (UTM) retained Golder Associates Ltd. (Golder) to perform a non-intrusive asbestos survey for multiple buildings located at 3359 Mississauga Road, Mississauga, Ontario (the Site) for management purposes. The purpose of the survey is to meet the requirements prescribed under Ontario Regulation 278/05 – Designated Substance – Asbestos on Construction Projects and in Buildings and Repair Operations (O. Reg. 278/05), as amended.

The survey and sampling program included the collection of representative samples of suspected asbestos-containing materials (ACM). Wall cavities and ceiling spaces were accessed through existing access panels, drop ceilings, etc., where possible, and reviewed in order to identify ACM concealed in interstitial spaces. The roof was also included in the survey, however to maintain building integrity and protect against moisture intrusion, no exterior samples were collected where a risk of breaching the building envelope existed.

2.0 SURVEY METHOD

The Scope of Work for this project involved a non-intrusive survey of the Sites for ACM, as prescribed under O. Reg. 278/05. In addition to the visual identification of asbestos, representative samples of suspected ACM were collected.

All work was conducted in accordance with the prescribed requirements of O. Reg. 278/05, and the general requirements of the Ontario Occupational Health and Safety Act.

All ACM identified during the survey were assessed on the following criteria: accessibility, condition, and friability. Based on these risk factors recommendations were made as to the appropriate method for the management or removal of these materials. An overview is provided below.

2.1 Accessibility of Material

Each confirmed and suspect ACM identified as part of this assessment was assessed based on its accessibility. The following outlines the criteria used to assess the condition of a material:

Accessibility Rank	Descriptions
High	Accessible to All : Includes materials that are easily accessible to a typical building user. These materials are typically in plain view in washrooms, corridors or stairwells and are reachable (less than eight feet above ground) but could include materials inside frequently accessed storage cupboards or closets.
Moderate	Limited Access : Materials in areas routinely accessed or frequented by maintenance personnel. This includes materials in public areas that require use of a ladder to access the material. Only includes ACM materials that are exposed to view without the removal or opening of other building components such as ceiling tiles, or service access doors or hatches.
Low	Restricted or No Access: Materials which are not accessible to the general public and which would require effort for maintenance personnel to reach. These include materials enclosed or otherwise present behind solid surfaces, behind or above access hatches, and in crawl spaces or attics or other infrequently accessed service areas.





2.2 Condition of Material

Each confirmed and suspect ACM identified as part of this assessment was assessed based on its condition. The following outlines the criteria used to assess the condition of a material:

Condition Rank	Descriptions
	Mechanical Insulation: Minor damage to jacketed insulation including tears, cuts or deterioration or undamaged insulation not covered, Insulation is exposed with no surface deterioration. May be minor pieces of insulation missing but may be repaired.
Good	■ Spray of Trowel-applied Material: surface shows no damage/deterioration and no delamination. Includes texture finishes or fireproofing that are not encapsulated/painted, and no delamination or damage. Also includes encapsulated fireproofing or sealed texture finishes.
	■ Non-friable Material: intact with minor cracks or breaks with no loose, friable material and no friable debris present.
	Mechanical Insulation: Minor damage to jacketed insulation including tears, cuts or deterioration or undamaged insulation not covered, Insulation is exposed with no surface deterioration. May be minor pieces of insulation missing but may be repaired.
Fair	■ Spray of Trowel-applied Material: materials not thoroughly sealed but with no evidence of deterioration or delamination. Generally fireproofing materials should be classified as either Good or Poor.
	■ Non-friable Material: shows signs of physical deterioration or significant breakage but remains non-friable. No loose, friable debris present.
	Mechanical Insulation: material in condition such that asbestos fibres may be readily released and become airborne with disturbance. ACM exposed and significant damage occurred.
Poor	Spray of Trowel-applied Material: shows signs of physical damage, delamination or deterioration.
	■ Non-friable Material: material severely damaged or deteriorated to a state where material is friable. Loose debris may or may not be present.

2.3 Friability of Material

The assessment of friability was taken into account when determining the condition and recommendations. The friability of a material is determined by whether the material can be crushed or pulverized by hand pressure. Typically, thermal insulating asbestos products such as spray-applied fireproofing, pipe wraps and boiler breaching insulation are considered friable. Manufactured products such as floorings, caulks, and asbestos-cement panels and pipes are considered non-friable.



3

SCHREIBERWOOD RESIDENCE ACM INVENTORY

3.0 SAMPLING AND ANALYSIS METHOD

Samples of suspected "homogeneous" asbestos-containing building materials (i.e. materials that are uniform in content, colour, texture, and construction date) were collected and submitted for analysis. Sampling involved minor to moderate damage to materials in order to obtain a representative sample. Where sampling could not be conducted in areas of existing damaged building materials, Golder provided repair to the sampled surface. Non-structural items such as furniture, chairs, curtains, miscellaneous items, etc., were not included in the sampling program. Suspect materials that could not be accessed for sampling (such as those suspected to be present behind solid surfaces) were also not included in this assessment.

O. Reg. 278/05 prescribes a minimum number of samples required per "homogeneous material" to verify the presence or absence of asbestos. Following the requirements of O. Reg. 278/05, a minimum of three samples per homogeneous material was collected and submitted for analysis. Golder forwarded the samples of suspect ACM, under chain of custody procedures, to a laboratory accredited under the National Voluntary Laboratory Accreditation Program (NVLAP) and American Industrial Hygiene Association (AIHA), for analysis of asbestos. As required in Section 3(1)1 of O. Reg. 278/05, all analysis performed was done in accordance with U.S. Environmental Protection Agency Test Method EPA/600/R-93/116: *Method for the Determination of Asbestos in Bulk Building Materials*.

During analysis, once a positive sample was identified (0.5% or greater asbestos content by dry weight), no additional analysis was conducted for other samples of the same homogeneous material, and the entire area of the material from which the sample was taken was deemed to be an ACM. This is referred to as a "stop positive" analytical result.

4.0 GENERAL RECOMMENDATIONS

O. Reg. 278/05 prescribes specific procedures with regards to maintenance, renovations, or demolition work where ACM are or may be disturbed. This requirement is best managed through the implementation of an asbestos management plan in any building where the owner of a building *knows or ought reasonably to know* that ACM has been used in a building for any purpose related to the building, [O. Reg. 278/05 s. 8(2)].

Under this regulation, responsibilities of the Building Owner include:

- Preparation and maintenance of a record of locations, condition and friability of ACMs in the building,
 [s. 8(3)(a)] (i.e. this report);
- Notification of the building tenants (Occupier) of the locations of such materials that relate to areas occupied by the tenant, [s. 8(3)(b)];
- Notification of workers who may work in close proximity to the material or who have the potential to disturb this material(s), [s. 8(3)(c)(d)];
- Establishment of a training program for those employees who may work in close proximity to and/or disturb asbestos-containing materials, [s. 8(3)(e)];
- Periodic inspections of ACM to assess its condition [s. 8(3)(f)] and updating of the record at least once in each 12 month period, [s. 8(5)(a)(b)]; and,



37

SCHREIBERWOOD RESIDENCE ACM INVENTORY

Implementation of remedial actions for material that has deteriorated, following the precautions and procedures prescribed in the regulation.

Based on this, the asbestos-containing materials as identified in this report can be managed in place provided the University of Toronto Asbestos Management Program is followed. The purpose of the program is to meet requirements as prescribed above.

With respect to any damaged ACM identified, or identified ACM that may be affected by future maintenance, renovation, or demolition activities, refer to the specific recommendations assigned to each identified ACM in *Appendix B – Asbestos-Containing Materials Inventory.*

Please note, the quantities of ACM as reported are estimates only and may not accurately reflect the exact quantities at the Site. Contractors retained to complete asbestos abatement activities should independently confirm the reported quantities.

Inaccessible, buried, or concealed ACM may be discovered in concealed locations (i.e. TransiteTM asbestos cement pipes/products, caulking, gaskets, etc.) during renovation or demolition activities. Based on this, contractors retained to conduct the proposed renovation/construction activities should be notified of this limitation and written procedures be established in the event that concealed ACM are identified. The overall objective is to minimize exposure during any proposed demolition operations. If suspected ACM not identified in this report are encountered during any future renovations, the work should stop immediately and tested to confirm asbestos content. Alternatively, suspect ACM may be presumed to be asbestos-containing and removed as prescribed under O. Reg. 278/05.

The purpose of this survey was to identify accessible ACM present at the Site for management purposes. Due to the limitations of the scope of work, this document does not relieve project managers from fulfilling the requirements set forth in the *Designated Substances Regulation* O. Reg. 490/09. Should renovation or demolition work be planned in the future, it is a requirement of O. Reg. 490/09 to conduct or arrange for a designated substance survey in advance of tendering work of this nature.

5.0 LIMITATIONS

This report was prepared for the exclusive use of the University of Toronto, Mississauga. This report is based on data and information collected during the Site visits conducted by Golder and is based solely on Site conditions encountered at the time of the survey, supplemented by historical information and data obtained by Golder as described in this report.

The conclusions and recommendations contained in this report are based upon professional opinions with regard to the subject matter. These opinions are in accordance with applicable and currently accepted occupational health and safety or environmental assessment standards and practices applicable to these locations and are subject to the following limitations:

The data and findings presented in this report are valid as of the date of the investigation. The passage of time, manifestation of latent conditions or occurrence of future events may warrant further exploration at the properties, analysis of the data, and re-evaluation of the findings, observations, and conclusions expressed in this report.





- The findings, observations and conclusions expressed by Golder in this report are not, and should not be considered, an opinion concerning compliance of any past or present owner or operator of the Site with any federal, provincial or local laws or regulations.
- Additional asbestos-containing building materials not identified in this report may become evident during future renovation activities. Should additional information become available, Golder requests that this information be brought to our attention so that we may re-assess the conclusions presented herein.
- We will not be responsible for any real or perceived decrease in a property value, its saleability or ability to gain financing through the reporting of information in this report.
- Our report presents professional opinions and findings of a scientific and technical nature. While attempts were made to relate the data and findings to applicable environmental and occupational health and safety laws and regulations, the report shall not be construed to offer legal opinion or representations as to the requirements of, nor compliance with, environmental and occupational health and safety laws, rules, regulations or policies of federal, provincial, or local governmental agencies. Any use of this assessment report constitutes acceptance of the limits of our liability. Our liability extends only to UTM and not to other parties who may obtain this assessment report. Issues raised by the report should be reviewed by appropriate legal counsel.
- The data reported and the findings and recommendations expressed in this report are limited by the Scope of Work. The Scope of Work is based on the request of the client, availability of access to the property and time constraints.
- In evaluating the Site conditions, we have relied in good faith on information provided by others. We accept no responsibility for any deficiency, mis-statements or inaccuracies contained in this report as a result of omissions, misinterpretations or fraudulent acts of the persons involved.
- The quantities of identified materials noted herein are estimated quantities for reporting purposes, and this report is limited in that regard. In the event that asbestos-containing materials are scheduled to be removed in the future, it is solely the responsibility of the "contractor" to confirm the exact quantities of materials to be removed, prior to their removal.
- This report is of a summary nature and is not intended to stand alone without reference to the instructions given to Golder by UTM, communications between Golder and UTM, and to any other reports prepared by Golder for UTM relative to the specific site described in the report. In order to properly understand the suggestions, recommendations and opinions expressed in this report, reference must be made to the whole of the report. We cannot be responsible for use of portions of the report without reference to the entire report.
- Unless otherwise stated, the suggestions, recommendations and opinions given in this report are intended only for the guidance of UTM in the management of ACM. The extent and detail of investigations, including the number of locations investigated, necessary to determine all of the relevant conditions which may affect construction costs would normally be greater than has been carried out for management purposes. Contractors bidding on, or undertaking the work, should rely on their own investigations, as well as their own interpretations of the factual data presented in the report, as to how concealed conditions may affect their





work, including but not limited to proposed construction techniques, schedule, safety, and equipment capabilities.

Special risks occur whenever engineering or related disciplines are applied to identify Site conditions and/or a comprehensive investigation, sampling and testing program may fail to detect all or certain Site conditions. The conditions that Golder interprets to exist between and beyond investigation and sampling points may differ from those that actually exist.



37

SCHREIBERWOOD RESIDENCE ACM INVENTORY

PART B – INVENTORY REPORT 6.0 SITE DESCRIPTION

The Site consists of seven townhouse style complexes, each consisting of two storeys. Basement units are present below each block of units, which contain laundry facilities. The Site was reportedly constructed in 1972, and occupies an area of approximately 2,900 square metres. The Site was occupied at the time of investigation.

The following is a brief description of the building systems observed:

Structural: the Site was observed to be constructed with cement block and concrete foundation, brick façade, and wood framing, with a wooden roof deck.

Walls: interior walls consisted of concrete block, drywall, ceramic tile, and concrete.

Flooring: included concrete slab, vinyl floor tiles, carpet, and ceramic tiles.

Ceilings: mainly consisted of drywall.

Mechanical: the Site was heated and cooled via forced air units located in a utility room within each unit. Where observed, both the mechanical ductwork and piping systems were noted to be uninsulated or insulated in fibreglass.

Roof: the roofing systems consisted of wood struts with wood sheathing beneath tar paper vapour barrier and asphalt shingles.

7.0 SITE INSPECTION

The field activities for the Golder survey were conducted on August 17th and 31st, 2016, by Mr. Chris Beavers and Ms. Victoria Atencio of Golder's EHS Management & Compliance Group. During the assessment, all interior areas and ground level on the exterior of the Site were accessed and surveyed.

8.0 ASBESTOS RESULTS SUMMARY

During the assessment, Golder collected 111 samples of suspect ACM, representing 22 homogenous materials. A Site plan detailing sample locations is provided in Appendix A. Based on laboratory analysis, asbestos was confirmed in the following samples:

- Non-friable drywall joint compound, present throughout the walls and ceiling of units 15-22 (Golder Sample 323(1) 1A-H) was found to contain 2% chrysotile asbestos. Approximately 48,000 ft² of the material was confirmed to be present in good condition;
- Non-friable grey caulking, present around the exterior windows throughout the residence, (Golder Sample 323(1) 2A-C) was found to contain up to 0.7% chrysotile asbestos. Approximately 1960 ft. of the material was confirmed to be present and noted to be in good condition;
- Non-friable window glazing, present around the exterior windows throughout the residence, (Golder Sample 323(1) 3A-C) was found to contain 2% chrysotile asbestos. Approximately 750 ft. of the material was confirmed to be present and noted to be in good condition;





- Non-friable light brown caulking, present around the siding, throughout the residence, (Golder Sample 323(1) 7A-C) was found to contain 2% chrysotile asbestos. Approximately 1400 ft. of the material was confirmed to be present and noted to be in good condition;
- Non-friable black sink acoustic dampener, present on the underside of sink in units 19 and 45 (Golder Sample 323(1) 8A-C) was found to contain 3% chrysotile asbestos. The sinks were noted to be in good condition;
- Non-friable drywall joint compound, present throughout the walls and ceiling of units 23-27 (Golder Sample 323(1) 9A-G) was found to contain 2% chrysotile asbestos. Approximately 48,000 ft² of the material was confirmed to be present in good condition;
- Friable pipe fitting insulation present in the basement laundry rooms throughout the residence (Golder Sample 323(1) 10A-C) was found to contain 45% chrysotile asbestos. Approximately 20 fittings of the material was confirmed to be present in good condition;
- Non-friable drywall joint compound, present throughout the walls and ceiling of units 45-53 (Golder Sample 323(1) 12A-I) was found to contain 4% chrysotile asbestos. Approximately 48,000 ft² of the material was confirmed to be present in good condition;
- Non-friable drywall joint compound, present throughout the walls and ceiling of units 5-14 (Golder Sample 323(1) 14A-G) was found to contain 3% chrysotile asbestos. Approximately 60,000 ft² of the material was confirmed to be present in good condition;
- Non-friable drywall joint compound, present throughout the walls and ceiling of units 1-4 (Golder Sample 323(1) 16A-E) was found to contain 3% chrysotile asbestos. Approximately 24,000 ft² of the material was confirmed to be present in good condition;
- Non-friable drywall joint compound, present throughout the walls and ceiling of units 28-34 (Golder Sample 323(1) 18A-G) was found to contain 3% chrysotile asbestos. Approximately 42,000 ft² of the material was confirmed to be present in good condition;
- Friable texture coat, present on the ceiling in units 45-53 (Golder Sample 323(1) 20A-G) was found to contain 2% chrysotile asbestos. Approximately 5,500 ft² of the material was confirmed to be present in good condition; and,
- Non-friable drywall joint compound, present throughout the walls and ceiling of units 35-42 (Golder Sample 323(1) 21A-G) was found to contain 3% chrysotile asbestos. Approximately 48,000 ft² of the material was confirmed to be present in good condition.

The following materials were sampled and confirmed to be **non-asbestos containing**:

- Brown caulking on the window and door frames, throughout the residence (Golder Samples 323(1) 4A-C);
- Dark brown caulking around the front door frames, throughout the residence (Golder Samples 323(1) 5A-C);
- Texture coat present on the ceilings of units 15-22 (Golder Sample 323(1) 6A-G);





- Drywall joint compound from the basement laundry rooms, throughout the residence (Golder Sample 323(1) 11A-C);
- Texture coat present on the ceilings of units 23-27 (Golder Sample 323(1) 13A-C);
- Texture coat present on the ceilings of units 5-14 (Golder Sample 323(1) 15A-G);
- Texture coat present on the ceiling of units 1-4 (Golder Sample 323(1) 17A-G);
- Texture coat present on the ceiling of units 28-34 (Golder Sample 323(1) 19A-G); and,
- Texture coat present on the ceiling of units 35-42 (Golder Sample 323(1) 22A-G);

A summary of the asbestos samples collected including location, condition, friability, asbestos content, and recommendations are provided in Appendix B. The Laboratory Certificate of Analysis for asbestos results is provided in Appendix C.

9.0 RECOMMENDATIONS

Through Site investigation and laboratory analytical testing, asbestos was confirmed to be present in select applications of drywall joint compound, two caulking, sink acoustic dampener, one window glazing application, ceiling texture coat and pipe fitting insulation. All observed materials were noted to be in good condition. As a precautionary measure, based on the era of construction, asbestos should be presumed in certain materials that could not be investigated/sampled at the time of the work program. These presumed ACM include, but are not limited to pipe gaskets and buried TransiteTM asbestos-cement water drainage.

The confirmed and presumed asbestos-containing materials can be managed in place, in accordance with the requirements of O. Reg. 278/05 and the University of Toronto Mississauga Asbestos Management Plan.

Due to the non-intrusive nature of the original investigation, prior to starting any scheduled renovation/demolition work on the interior and/or exterior of the Site building, a more intrusive Project Specific Pre-Construction / Pre-Demolition Survey may also be required to adequately investigate, identify and report on concealed materials. Should additional materials be found to contain asbestos, it is recommended that these materials be managed in accordance with O. Reg. 278/05.

Due to the non-destructive nature of the investigation, building materials such as roofing compounds, tars, felts and inaccessible materials were not sampled. Prior to any proposed maintenance/demolition activities, these renovation/demolition areas should be assessed and sampled to determine the presence or absence of ACM.

Inaccessible building materials hidden or obscured within pipe chases, bulk heads, wall cavities, chimneys, above solid ceilings, and other non-accessible locations were not accessed or sampled during this survey. It is recommended that, prior to renovation/demolition activities in areas of inaccessibility, these areas should be assessed and sampled as required for confirmation purposes to determine the presence of ACM.





Report Signature Page

GOLDER ASSOCIATES LTD.

Chris Beavers B.Sc. Environmental Health and Safety Consultant Robert Stoyanoff (MBA CChem CIH) Senior Industrial Hygienist

CB/JH/RS:kc

Golder, Golder Associates and the GA globe design are trademarks of Golder Associates Corporation.

\\golder.gds\\gal\mississauga\active\2016\3 proj\1654158 utm_acmsurvey_mississauga\report\323- s - schreiberwood\1654158(1000)-323 schreiberwood residence acm report final 17mar17.docx



March 17, 2017 Report No. 1654158-1000 (R01)

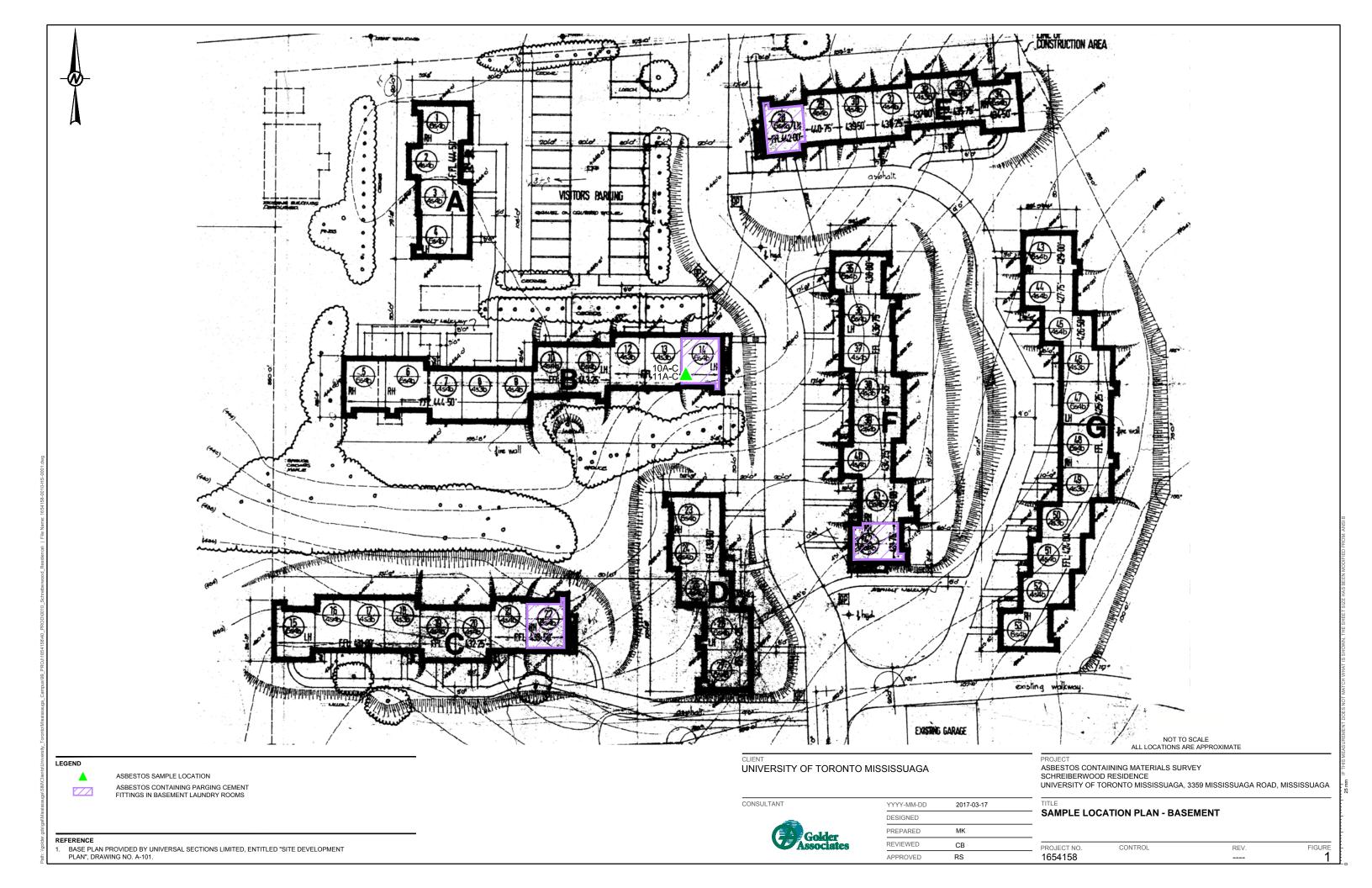




APPENDIX A

Sample Location and Confirmed ACM Location Plans











APPENDIX B

Asbestos-Containing Materials Inventory





										0	-1- #	I Ashadaa I		
Unit	Room	Level	Material	Description	Est. Qty	Units	Condition	Friable	Access	Sam Building	Sample	Asbestos Content	Photographs	Comments
Units 1-4							!		!	<u> </u>				
1-4	Throughout	Throughout	Drywall Joint Compound	Walls and ceiling	24,000	Sq.Ft.	Good	Yes	High	323 (1)	16A-E	3% Chrysotile asbestos		Manage in place. If scheduled for impact through renovation or demolition, remove following Type 1 or Type 2 asbestos work procedures, dependent upon method and quantity impacted, as prescribed under O.Reg. 278/05.
1-4	Living Room	Ground Floor	Texture Coat	Ceiling	1600	Sq.Ft.	Good	Yes	High	323 (1)	17A-C	None detected		No action required
1-4	Exterior	Ground Floor	Caulking	Grey window caulking around windows	200	Ln.Ft.	Good	No	High	323 (1)	2A-C	0.7% Chrysotile asbestos		Manage in place. If scheduled for impact through renovation or demolition, remove following Type 1 asbestos work procedures as prescribed under O.Reg. 278/05.
1-4	Exterior	Ground Floor	Window Glazing	Window Glazing from steel frame windows	80	Ln.Ft.	Good	No	High	323 (1)	3A-C	2% Chrysotile asbestos		Manage in place. If scheduled for impact through renovation or demolition, remove following Type 1 asbestos work procedures as prescribed under O.Reg. 278/05.
1-4	Exterior	Throughout	Caulking	Brown caulking on brown window frames	80	Ln.Ft.	Good	No	High	323 (1)	4A-C	None detected		No action required
1-4	Exterior	Throughout	Caulking	Dark brown caulking around front door and front windows	80	Ln.Ft.	Good	No	High	323 (1)	5A-C	None detected		No action required



	_			5	-					Samı	ole#	Asbestos	- ·	
Unit	Room	Level	Material	Description	Est. Qty	Units	Condition	Friable	Access	Building	Sample	Content	Photographs	Comments
1-4	Exterior	Throughout	Caulking	Light brown flashing caulking present on the siding	140	Ln.Ft.	Good	No	High	323 (1)	7A-C	2% Chrysotile		Manage in place. If scheduled for impact through renovation or demolition, remove following Type 1 asbestos work procedures as prescribed under O.Reg. 278/05.
Units 5-14														
5-14	Throughout	Throughout	Drywall Joint Compound	Walls and ceiling	60,000	Sq.Ft.	Good	Yes	High	323 (1)	14A-G	3% Chrysotile asbestos		Manage in place. If scheduled for impact through renovation or demolition, remove following Type 1 or Type 2 asbestos work procedures, dependent upon method and quantity impacted, as prescribed under O.Reg. 278/05.
5-14	Living Room	Ground Floor	Texture Coat	Ceiling	4,000	Sq.Ft.	Good	Yes	High	323 (1)	15A-G	None detected		No action required
5-14	Exterior	Ground Floor	Caulking	Grey window caulking around windows	280	Ln.Ft.	Good	No	High	323 (1)	2A-C	0.7% Chrysotile asbestos		Manage in place. If scheduled for impact through renovation or demolition, remove following Type 1 asbestos work procedures as prescribed under O.Reg. 278/05.
5-14	Exterior	Ground Floor	Window Glazing	Window Glazing from steel frame windows	100	Ln.Ft.	Good	No	High	323 (1)	3A-C	2% Chrysotile asbestos		Manage in place. If scheduled for impact through renovation or demolition, remove following Type 1 asbestos work procedures as prescribed under O.Reg. 278/05.
5-14	Exterior	Throughout	Caulking	Brown caulking on brown window frames	100	Ln.Ft.	Good	No	High	323 (1)	4A-C	None detected		No action required



				1						Sam	alo#	Asbestos		
Unit	Room	Level	Material	Description	Est. Qty	Units	Condition	Friable	Access	Building	Sample	Content	Photographs	Comments
5-14	Exterior	Throughout	Caulking	Dark brown caulking around front door and front windows	100	Ln.Ft.	Good	No	High	323 (1)	5A-C	None detected		No action required
5-14	Exterior	Throughout	Caulking	Light brown flashing caulking present on the siding	200	Ln.Ft.	Good	No	High	323 (1)	7A-C	2% Chrysotile		Manage in place. If scheduled for impact through renovation or demolition, remove following Type 1 asbestos work procedures as prescribed under O.Reg. 278/05.
5-14	Storage Room, Laundry Room	Basement	Pipe Fitting Insulation	Associated with 2inch line	3 Fittings	Each	Good	Yes	High	323 (1)	10A-C	45% Chrysotile asbestos		Manage in place. If scheduled for impact through renovation or demolition, remove following Type 2 asbestos work procedures as prescribed under O.Reg. 278/05.
5-14	Laundry Room	Basment	Drywall Joint Compound	Ceiling in the stairwell	800	Sq.Ft.	Good	Yes	High	323 (1)	11A-C	None detected	Photograph Unavailable	No action required
Units 15-22														
15-22	Throughout	Throughout	Drywall Joint Compound	Walls and ceiling	48,000	Sq.Ft.	Good	Yes	High	323 (1)	1A-H	2% Chrysotile asbestos		Manage in place. If scheduled for impact through renovation or demolition, remove following Type 1 or Type 2 asbestos work procedures, dependent upon method and quantity impacted, as prescribed under O.Reg. 278/05.
15-22	Exterior	Ground Floor	Caulking	Grey window caulking around windows	280	Ln.Ft.	Good	No	High	323 (1)	2A-C	0.7% Chrysotile asbestos		Manage in place. If scheduled for impact through renovation or demolition, remove following Type 1 asbestos work procedures as prescribed under O.Reg. 278/05.



										Sam	ole#	Asbestos		
Unit	Room	Level	Material	Description	Est. Qty	Units	Condition	Friable	Access	Building	Sample	Content	Photographs	Comments
15-22	Exterior	Ground Floor	Window Glazing	Window Glazing from steel frame windows	100	Ln.Ft.	Good	No	High	323 (1)	3A-C	2% Chrysotile asbestos		Manage in place. If scheduled for impact through renovation or demolition, remove following Type 1 asbestos work procedures as prescribed under O.Reg. 278/05.
15-22	Exterior	Throughout	Caulking	Brown caulking on brown window frames	100	Ln.Ft.	Good	No	High	323 (1)	4A-C	None detected		No action required
15-22	Exterior	Throughout	Caulking	Dark brown caulking around front door and front windows	100	Ln.Ft.	Good	No	High	323 (1)	5A-C	None detected		No action required
15-22	Living Room and Entrance Hallway	Ground Floor	Texture Coat	Ceiling	1400	Sq.Ft.	Good	Yes	High	323 (1)	6A-G	None detected		No action required
19	Kitchen	Ground Floor	Sink Acoustic	Black sink acoustic	4	Sq.Ft.	Good	No	High	323 (1)	8A-C	3% Chrysotile asbestos		Manage in place. If scheduled for impact through renovation or demolition, remove following Type 1 asbestos work procedures as prescribed under O.Reg. 278/05.
15-22	Storage Room, Laundry Room	Basement	Pipe Fitting Insulation	Associated with 2inch line	3 Fittings	Each	Good	Yes	High	323 (1)	10A-C	45% Chrysotile asbestos		Manage in place. If scheduled for impact through renovation or demolition, remove following Type 2 asbestos work procedures as prescribed under O.Reg. 278/05.



										Samı	ole#	Asbestos		
Unit	Room	Level	Material	Description	Est. Qty	Units	Condition	Friable	Access	Building	Sample	Content	Photographs	Comments
15-22	Laundry Room	Basment	Drywall Joint Compound	Ceiling in the stairwell	800	Sq.Ft.	Good	Yes	High	323 (1)	11A-C	None detected	Photograph Unavailable	No action required
Units 23-27														
23-27	Throughout	Throughout	Drywall Joint Compound	Walls and ceiling	30,000	Sq.Ft.	Good	Yes	High	323 (1)	9A-G	2% Chrysotile asbestos		Manage in place. If scheduled for impact through renovation or demolition, remove following Type 1 or Type 2 asbestos work procedures, dependent upon method and quantity impacted, as prescribed under O.Reg. 278/05.
23-27	Throughout	Throughout	Texture Coat	Ceiling	400	Sq.Ft.	Good	Yes	High	323 (1)	13A-C	None detected		No action required
23-27	Exterior	Ground Floor	Caulking	Grey window caulking around windows	280	Ln.Ft.	Good	No	High	323 (1)	2A-C	0.7% Chrysotile asbestos		Manage in place. If scheduled for impact through renovation or demolition, remove following Type 1 asbestos work procedures as prescribed under O.Reg. 278/05.
23-27	Exterior	Ground Floor	Window Glazing	Window Glazing from steel frame windows	100	Ln.Ft.	Good	No	High	323 (1)	3A-C	2% Chrysotile asbestos		Manage in place. If scheduled for impact through renovation or demolition, remove following Type 1 asbestos work procedures as prescribed under O.Reg. 278/05.
23-27	Exterior	Throughout	Caulking	Brown caulking on brown window frames	100	Ln.Ft.	Good	No	High	323 (1)	4A-C	None detected		No action required



										Sam	ale #	Asbestos		
Unit	Room	Level	Material	Description	Est. Qty	Units	Condition	Friable	Access	Building	Sample	Content	Photographs	Comments
23-27	Exterior	Throughout	Caulking	Dark brown caulking around front door and front windows	100	Ln.Ft.	Good	No	High	323 (1)	5A-C	None detected		No action required
23-27	Exterior	Throughout	Caulking	Light brown flashing caulking present on the siding	200	Ln.Ft.	Good	No	High	323 (1)	7A-C	2% Chrysotile		Manage in place. If scheduled for impact through renovation or demolition, remove following Type 1 asbestos work procedures as prescribed under O.Reg. 278/05.
Units 38-34														
28-34	Throughout	Throughout	Drywall Joint Compound	Walls and ceiling	42,000	Sq.Ft.	Good	Yes	High	323 (1)	18A-G	3% Chrysotile asbestos		Manage in place. If scheduled for impact through renovation or demolition, remove following Type 1 or Type 2 asbestos work procedures, dependent upon method and quantity impacted, as prescribed under O.Reg. 278/05.
28-34	Living Room	Ground Floor	Texture Coat	Ceiling	3,000	Sq.Ft.	Good	Yes	High	323 (1)	19A-G	None detected		No action required
28-34	Exterior	Ground Floor	Caulking	Grey window caulking around windows	280	Ln.Ft.	Good	No	High	323 (1)	2A-C	0.7% Chrysotile asbestos		Manage in place. If scheduled for impact through renovation or demolition, remove following Type 1 asbestos work procedures as prescribed under O.Reg. 278/05.
28-34	Exterior	Ground Floor	Window Glazing	Window Glazing from steel frame windows	100	Ln.Ft.	Good	No	High	323 (1)	3A-C	2% Chrysotile asbestos		Manage in place. If scheduled for impact through renovation or demolition, remove following Type 1 asbestos work procedures as prescribed under O.Reg. 278/05.

ASBESTOS-CONTAINING MATERIALS Schreiberwood Residence, University of Toronto Mississauga, Ontario



	1									Sam	nlo#	Asbestos		
Unit	Room	Level	Material	Description	Est. Qty	Units	Condition	Friable	Access	Building	Sample	Content	Photographs	Comments
28-34	Exterior	Throughout	Caulking	Brown caulking on brown window frames	100	Ln.Ft.	Good	No	High	323 (1)	4A-C	None detected		No action required
28-34	Exterior	Throughout	Caulking	Dark brown caulking around front door and front windows	100	Ln.Ft.	Good	No	High	323 (1)	5A-C	None detected		No action required
28-34	Exterior	Throughout	Caulking	Light brown flashing caulking present on the siding	200	Ln.Ft.	Good	No	High	323 (1)	7A-C	2% Chrysotile		Manage in place. If scheduled for impact through renovation or demolition, remove following Type 1 asbestos work procedures as prescribed under O.Reg. 278/05.
28-34	Storage Room, Laundry Room	Basement	Pipe Fitting Insulation	Associated with 2inch line	3	Each	Good	Yes	High	323 (1)	10A-C	45% Chrysotile asbestos		Manage in place. If scheduled for impact through renovation or demolition, remove following Type 2 asbestos work procedures as prescribed under O.Reg. 278/05.
28-34	Laundry Room	Basment	Drywall Joint Compound	Ceiling in the stairwell	800	Sq.Ft.	Good	Yes	High	323 (1)	11A-C	None detected	Photograph Unavailable	No action required
Units 35-42														
35-42	Throughout	Throughout	Drywall Joint Compound	Walls and ceiling	48000	Sq.Ft.	Good	Yes	High	323 (1)	21A-G	2% Chrysotile asbestos		Manage in place. If scheduled for impact through renovation or demolition, remove following Type 1 or Type 2 asbestos work procedures, dependent upon method and quantity impacted, as prescribed under O.Reg. 278/05.



										Samı	ale #	Asbestos		
Unit	Room	Level	Material	Description	Est. Qty	Units	Condition	Friable	Access	Building	Sample	Content	Photographs	Comments
35-42	Living Room	Ground Floor	Texture Coat	Ceiling	5,000	Sq.Ft.	Good	Yes	High	323 (1)	22A-G	None detected		No action required
35-42	Exterior	Ground Floor	Caulking	Grey window caulking around windows	280	Ln.Ft.	Good	No	High	323 (1)	2A-C	0.7% Chrysotile asbestos		Manage in place. If scheduled for impact through renovation or demolition, remove following Type 1 asbestos work procedures as prescribed under O.Reg. 278/05.
35-42	Exterior	Ground Floor	Window Glazing	Window Glazing from steel frame windows	100	Ln.Ft.	Good	No	High	323 (1)	3A-C	2% Chrysotile asbestos		Manage in place. If scheduled for impact through renovation or demolition, remove following Type 1 asbestos work procedures as prescribed under O.Reg. 278/05.
35-42	Exterior	Throughout	Caulking	Brown caulking on brown window frames	100	Ln.Ft.	Good	No	High	323 (1)	4A-C	None detected		No action required
35-42	Exterior	Throughout	Caulking	Dark brown caulking around front door and front windows	100	Ln.Ft.	Good	No	High	323 (1)	5A-C	None detected		No action required
35-42	Exterior	Throughout	Caulking	Light brown flashing caulking present on the siding	200	Ln.Ft.	Good	No	High	323 (1)	7A-C	2% Chrysotile		Manage in place. If scheduled for impact through renovation or demolition, remove following Type 1 asbestos work procedures as prescribed under O.Reg. 278/05.

ASBESTOS-CONTAINING MATERIALS Schreiberwood Residence, University of Toronto Mississauga, Ontario



										Sam	ala#	Asbestos		
Unit	Room	Level	Material	Description	Est. Qty	Units	Condition	Friable	Access	Building	Sample	Content	Photographs	Comments
35-42	Storage Room, Laundry Room	Basement	Pipe Fitting Insulation	Associated with 2inch line	3	Each	Good	Yes	High	323 (1)	10A-C	45% Chrysotile asbestos		Manage in place. If scheduled for impact through renovation or demolition, remove following Type 2 asbestos work procedures as prescribed under O.Reg. 278/05.
35-42	Laundry Room	Basment	Drywall Joint Compound	Ceiling in the stairwell	800	Sq.Ft.	Good	Yes	High	323 (1)	11A-C	None detected	Photograph Unavailable	No action required
43-53 Units														
43-53	Throughout	Throughout	Drywall Joint Compound	Walls and ceiling	66,000	Sq.Ft.	Good	Yes	High	323 (1)	12A-I	4% Chrysotile asbestos		Manage in place. If scheduled for impact through renovation or demolition, remove following Type 1 or Type 2 asbestos work procedures, dependent upon method and quantity impacted, as prescribed under O.Reg. 278/05.
43-53	Living Room	Ground Floor	Texture Coat	Ceiling	5,500	Sq.Ft.	Good	Yes	High	323 (1)	20A-G	2% Chrysotile asbestos		Manage in place. If scheduled for impact through renovation or demolition, remove following Type 3 asbestos work procedures as prescribed under O.Reg. 278/05.
43-53	Exterior	Ground Floor	Caulking	Grey window caulking around windows	280	Ln.Ft.	Good	No	High	323 (1)	2A-C	0.7% Chrysotile asbestos		Manage in place. If scheduled for impact through renovation or demolition, remove following Type 1 asbestos work procedures as prescribed under O.Reg. 278/05.
43-53	Exterior	Ground Floor	Window Glazing	Window Glazing from steel frame windows	100	Ln.Ft.	Good	No	High	323 (1)	за-с	2% Chrysotile asbestos		Manage in place. If scheduled for impact through renovation or demolition, remove following Type 1 asbestos work procedures as prescribed under O.Reg. 278/05.

ASBESTOS-CONTAINING MATERIALS Schreiberwood Residence, University of Toronto Mississauga, Ontario



11	Deem	Laurel	Material	Description	F-4 O4:	Huita	Condition	Friable	Access	Sam	ple#	Asbestos	Dh ete menhe	Comments
Unit	Room	Level	Materiai	Description	Est. Qty	Units	Condition	Friable	Access	Building	Sample	Content	Photographs	Comments
43-53	Exterior	Throughout	Caulking	Brown caulking on brown window frames	100	Ln.Ft.	Good	No	High	323 (1)	4A-C	None detected		No action required
43-53	Exterior	Throughout	Caulking	Dark brown caulking around front door and front windows	100	Ln.Ft.	Good	No	High	323 (1)	5A-C	None detected		No action required
43-53	Exterior	Throughout	Caulking	Light brown flashing caulking present on the siding	200	Ln.Ft.	Good	No	High	323 (1)	7A-C	2% Chrysotile		Manage in place. If scheduled for impact through renovation or demolition, remove following Type 1 asbestos work procedures as prescribed under O.Reg. 278/05.
45	Kitchen	Ground Floor	Sink Acoustic	Black sink acoustic	4	Sq.Ft.	Good	No	High	323 (1)	8A-C	3% Chrysotile asbestos	署民	Manage in place. If scheduled for impact through renovation or demolition, remove following Type 1 asbestos work procedures as prescribed under O.Reg. 278/05.



SCHREIBERWOOD RESIDENCE ACM INVENTORY

APPENDIX C

Laboratory Certificate of Analysis





2756 Slough Street Mississauga, ON L9T 5N4 Phone/Fax: 289-997-4602 / (289) 997-4607 http://www.EMSL.com / torontolab@emsl.com

EMSL Canada Order 551609915 Customer ID: 55GLDE34 Customer PO: 1654158-323-S

Project ID:

Attn: Jeff Hunt

Golder Associates, Ltd.

210 SHELDON DRIVE

CAMBRIDGE, ON N1T 1A8

Phone:

(122) 6 3-8693

Fax:

Collected:

Received:

9/14/2016

Analyzed:

10/12/2016

Proj: 1654158 -323 -S / SCHREIBERWOOD

Test Report: Asbestos Analysis of Bulk Materials for Ontario Regulation 278/05 via EPA600/R-93/116 Method

Client Sample ID: 323-S-1A Lab Sample ID: 551609915-0001

Sample Description: Walls & Ceilings/115

· ·

 Analyzed
 Non-Asbestos

 TEST
 Date
 Color
 Fibrous
 Non-Fibrous
 Asbestos
 Comment

 PLM
 9/28/2016
 Beige
 0%
 98%
 2% Chrysotile

Client Sample ID: 323-S-1B Lab Sample ID: 551609915-0002

Sample Description: Walls & Ceilings/Drywall Joint Compound

Analyzed Non-Asbestos

 TEST
 Date
 Color
 Fibrous
 Non-Fibrous
 Asbestos
 Comment

 PLM
 9/28/2016
 Positive Stop (Not Analyzed)

 Client Sample ID:
 323-S-1C
 Lab Sample ID:
 551609915-0003

Sample Description: Walls & Ceilings/Drywall Joint Compound

Analyzed Non-Asbestos

TEST Date Color Fibrous Non-Fibrous Asbestos Comment

PLM 9/28/2016 Positive Stop (Not Analyzed)

 Client Sample ID:
 323-S-1D

 Lab Sample ID:
 551609915-0004

Sample Description: Walls & Ceilings/Drywall Joint Compound

Analyzed Non-Asbestos

 TEST
 Date
 Color
 Fibrous
 Non-Fibrous
 Asbestos
 Comment

 PLM
 9/28/2016
 Positive Stop (Not Analyzed)

Client Sample ID: 323-S-1E Lab Sample ID: 551609915-0005

Sample Description: Walls & Ceilings/Drywall Joint Compound

Analyzed Non-Asbestos

TEST Date Color Fibrous Non-Fibrous Asbestos Comment

PLM 9/28/2016 Positive Stop (Not Analyzed)

 Client Sample ID:
 323-S-1F
 Lab Sample ID:
 551609915-0006

Sample Description: Walls & Ceilings/Drywall Joint Compound

Analyzed Non-Asbestos

TEST Date Color Fibrous Non-Fibrous Asbestos Comment

PLM 9/28/2016 Positive Stop (Not Analyzed)

Client Sample ID: 323-S-1G Lab Sample ID: 551609915-0007

Sample Description: Walls & Ceilings/Drywall Joint Compound

Analyzed Non-Asbestos

 TEST
 Date
 Color
 Fibrous
 Non-Fibrous
 Asbestos
 Comment

 PLM
 9/28/2016
 Positive Stop (Not Analyzed)



2756 Slough Street Mississauga, ON L9T 5N4 Phone/Fax: 289-997-4602 / (289) 997-4607 http://www.EMSL.com / torontolab@emsl.com

EMSL Canada Order 551609915 Customer ID: 55GLDE34 Customer PO: 1654158-323-S

Project ID:

Test Report: Asbestos Analysis of Bulk Materials for Ontario Regulation 278/05 via EPA600/R-93/116 Method

 Client Sample ID:
 323-S-1H
 Lab Sample ID:
 551609915-0008

Sample Description: Walls & Ceilings/Drywall Joint Compound

 TEST
 Date
 Color
 Fibrous
 Non-Asbestos
 Asbestos
 Comment

 PLM
 9/28/2016
 Positive Stop (Not Analyzed)
 Fositive Stop (Not Analyzed)

 Client Sample ID:
 323-S-2A
 Lab Sample ID:
 551609915-0009

Sample Description: Grey Window Caulking around Windows/Caulking

Analyzed Non-Ashestos **TEST** Date Color **Fibrous** Non-Fibrous Asbestos Comment PLM 9/28/2016 Gray 100% <1% Chrysotile Gravimetric reduction required for point 0% 400 PLM PtCt Grav. Red. 10/12/2016 0.0% 100% <0.25% Chrysotile Gray

 Client Sample ID:
 323-S-2B

 Lab Sample ID:
 551609915-0010

Sample Description: Grey Window Caulking around Windows/Caulking

Analyzed Non-Asbestos TEST Date Color Fibrous Non-Fibrous Asbestos Comment PLM 9/28/2016 100% <1% Chrysotile Gravimetric reduction required for point Gray 0% count 400 PLM PtCt Grav. Red. 10/12/2016 0.0% 99 7% 0.3% Chrysotile Gray

Client Sample ID: 323-S-2C Lab Sample ID: 551609915-0011

Sample Description: Grey Window Caulking around Windows/Caulking

Non-Asbestos Analyzed Non-Fibrous **TEST** Fibrous Comment Date Color Asbestos PLM 9/28/2016 100% <1% Chrysotile Gravimetric reduction required for point Gray 0% 400 PLM PtCt Grav. Red 10/12/2016 Gray 0.0% 99.3% 0.7% Chrysotile

Client Sample ID: 323.S-3A Lab Sample ID: 551609915-0012

Sample Description: Window Glazing from Steel Frame Windows/Window Glazing

 Analyzed
 Non-Asbestos

 TEST
 Date
 Color
 Fibrous
 Non-Fibrous
 Asbestos
 Comment

 PLM
 9/28/2016
 Gray
 0%
 98%
 2%
 Chrysotile

 Client Sample ID:
 323.S-3B
 Lab Sample ID:
 551609915-0013

Sample Description: Window Glazing from Steel Frame Windows/Window Glazing

 TEST
 Date
 Color
 Fibrous
 Non-Fibrous
 Asbestos
 Comment

 PLM
 9/28/2016
 Positive Stop (Not Analyzed)
 Lab Sample ID: 551609915-0014

Sample Description: Window Glazing from Steel Frame Windows/Window Glazing

 Analyzed
 Non-Asbestos

 TEST
 Date
 Color
 Fibrous
 Non-Fibrous
 Asbestos
 Comment

 PLM
 9/28/2016
 Positive Stop (Not Analyzed)



2756 Slough Street Mississauga, ON L9T 5N4 Phone/Fax: 289-997-4602 / (289) 997-4607 http://www.EMSL.com / torontolab@emsl.com

EMSL Canada Order 551609915 Customer ID: 55GLDE34 Customer PO: 1654158-323-S

Project ID:

Test Report: Asbestos Analysis of Bulk Materials for Ontario Regulation 278/05 via EPA600/R-93/116 Method

Lab Sample ID: 551609915-0015 Client Sample ID: 323-S-4A Sample Description: Brown Caulking on Brown Window Frames/Caulking Analyzed Non-Asbestos TEST Date Color Fibrous Non-Fibrous Asbestos Comment 100% PLM 9/28/2016 Brown 0% None Detected Client Sample ID: 323-S-4B Lab Sample ID: 551609915-0016 Sample Description: Brown Caulking on Brown Window Frames/Caulking Analyzed Non-Ashestos **TEST** Date Color **Fibrous** Non-Fibrous Asbestos Comment PLM 9/28/2016 Brown 0% 100% None Detected Client Sample ID: 323-S-4C Lab Sample ID: 551609915-0017 Sample Description: Brown Caulking on Brown Window Frames/Caulking Analyzed Non-Asbestos **TEST** Date Fibrous Non-Fibrous Asbestos Comment Color PLM 9/28/2016 Brown 0% 100% None Detected 323-S-5A Lab Sample ID: 551609915-0018 Client Sample ID: Sample Description: Dark Brown Caulking around Front Door & Front Windows/Caulking Analyzed Non-Asbestos **TEST** Date Color **Fibrous** Non-Fibrous **Asbestos** Comment PLM 9/28/2016 0% 100% Gravimetric reduction required for point Gray <1% Chrysotile 400 PLM PtCt Grav. Red 10/12/2016 Gray 0.0% 99.7% 0.3% Chrysotile Client Sample ID: 323-S-5B Lab Sample ID: 551609915-0019 Sample Description: Dark Brown Caulking around Front Door & Front Windows/Caulking Analyzed Non-Asbestos TEST Non-Fibrous Comment Date Color Fibrous Asbestos PLM 9/28/2016 Brown/Gray 0% 100% <1% Chrysotile Gravimetric reduction required for point 400 PLM PtCt Grav. Red. 10/12/2016 100% <0.25% Chrysotile Brown/Gray 0.0% Client Sample ID: 323-S-5C Lab Sample ID: 551609915-0020 Sample Description: Dark Brown Caulking around Front Door & Front Windows/Caulking Analyzed Non-Asbestos **TEST** Date Color Fibrous Non-Fibrous Asbestos Comment PLM Gravimetric reduction required for point 9/28/2016 Brown/Gray 100% <1% Chrysotile 400 PLM PtCt Grav. Red 10/12/2016 Brown/Gray 0.0% 100% <0.25% Chrysotile Client Sample ID: 323-S-6A Lab Sample ID: 551609915-0021 Sample Description: Ceiling/Texture Coat

Non-Asbestos

Fibrous

0%

Non-Fibrous

100%

Asbestos

None Detected

Comment

TEST

PLM

Analyzed

Date

9/28/2016

Color

White



2756 Slough Street Mississauga, ON L9T 5N4 Phone/Fax: 289-997-4602 / (289) 997-4607 http://www.EMSL.com / torontolab@emsl.com

EMSL Canada Order 551609915 Customer ID: 55GLDE34 Customer PO: 1654158-323-S

Project ID:

Client Sample ID:	323-S-6B					Lab Sample ID:	551609915-0022
Sample Description:	Ceiling/Texture Coat						
	Analyzed		Non	-Asbestos			
TEST	Date	Color	Fibrous	Non-Fibrous	Asbestos	Comment	
PLM	9/28/2016	White	0%	100%	None Detected		
Client Sample ID:	323-S-6C					Lab Sample ID:	551609915-0023
Sample Description:	Ceiling/Texture Coat						
	Analyzed		Non	-Asbestos			
TEST	Date	Color		Non-Fibrous	Asbestos	Comment	
PLM	9/28/2016	White	0%	100%	None Detected		
Client Sample ID:	323-S-6D					Lab Sample ID:	551609915-0024
Sample Description:	Ceiling/Texture Coat						
	Analyzed		Non	-Asbestos			
TEST	Date	Color		Non-Fibrous	Asbestos	Comment	
PLM	9/28/2016	White	0%	100%	None Detected		
Client Sample ID:	323-S-6E					Lab Sample ID:	551609915-0025
Sample Description:	Ceiling/Texture Coat						
	Analyzed		Non	-Asbestos			
TEST	Date	Color	Fibrous	Non-Fibrous	Asbestos	Comment	
PLM	9/28/2016	White	0%	100%	None Detected		
Client Sample ID:	323-S-6F					Lab Sample ID:	551609915-0026
Sample Description:	Ceiling/Texture Coat						
	Analyzed		Non	-Asbestos			
TEST	Date	Color	Fibrous	Non-Fibrous	Asbestos	Comment	
PLM	9/28/2016	White	0%	100%	None Detected		
Client Sample ID:	323-S-6G					Lab Sample ID:	551609915-0027
Sample Description:	Ceiling/Texture Coat						
	· ·						
	Analyzed		Non	-Asbestos			
TEST	Date	Color	Fibrous	Non-Fibrous	Asbestos	Comment	
PLM	9/28/2016	White	0%	100%	None Detected		
Client Sample ID:	323-S-7A					Lab Sample ID:	551609915-0028
Sample Description:	Light Brown Flashing Caulkir	g Present on the	e Siding/Caulki	ng			
	o o	J	J	3			
	Analyzed		Non	-Asbestos			
TEST	Date	Color	Fibrous	Non-Fibrous	Asbestos	Comment	
PLM	9/28/2016	Brown	0%	98%	2% Chrysotile		
Client Sample ID:	323-S-7B					Lab Sample ID:	551609915-0029
Sample Description:	Light Brown Flashing Caulkir	g Present on the	e Siding/Caulki	ng			
	_g			9			
	Analyzed		Non	-Asbestos			
TEST	Date	Color	Fibrous	Non-Fibrous	Asbestos	Comment	
PLM	9/28/2016			Positiv	e Stop (Not Analyzed)		



2756 Slough Street Mississauga, ON L9T 5N4 Phone/Fax: 289-997-4602 / (289) 997-4607 http://www.EMSL.com / torontolab@emsl.com

EMSL Canada Order 551609915 Customer ID: 55GLDE34 Customer PO: 1654158-323-S

Project ID:

			100011	-93/110 WELL			
Client Sample ID:	323-S-7C					Lab Sample ID:	551609915-0030
Sample Description:	Light Brown Flashing Caulking Pr	esent on the Sid	ling/Caulki	ng			
	Analyzed		Non	-Asbestos			
TEST	Date	Color		Non-Fibrous	Asbestos	Comment	
PLM	9/28/2016			Positiv	e Stop (Not Analyzed)		
Client Sample ID:	323-S-8A					Lab Sample ID:	551609915-0031
Sample Description:	Black Sink Acoustic/Sink Acoustic					,	
. , ,	Black Chine, todacha Chine, todacha						
	Analyzed		Non	-Asbestos			
TEST	Date	Color	Fibrous	Non-Fibrous	Asbestos	Comment	
PLM	9/28/2016	Black	0%	97%	3% Chrysotile		
Client Sample ID:	323-S-8B					Lab Sample ID:	551609915-0032
Sample Description:	Black Sink Acoustic/Sink Acoustic						
	Analyzed		Non	-Asbestos			
TEST	Date	Color	Fibrous	Non-Fibrous	Asbestos	Comment	
PLM	9/28/2016			Positiv	e Stop (Not Analyzed)		
Client Sample ID:	323-S-8C					Lab Sample ID:	551609915-0033
Sample Description:	Black Sink Acoustic/Sink Acoustic					-	
•							
	Analyzed		Non	-Asbestos			
TEST	Date	Color	Fibrous	Non-Fibrous	Asbestos	Comment	
PLM	9/28/2016			Positiv	e Stop (Not Analyzed)		
Client Sample ID:	323-S-9A					Lab Sample ID:	551609915-0034
Sample Description:	Walls & Ceilings/Drywall Joint Co	mpound					
	ū ,						
	Analyzed		Non	-Asbestos			
TEST	Date	Color	Fibrous	Non-Fibrous	Asbestos	Comment	
PLM	9/28/2016	White	0%	98%	2% Chrysotile		
Client Sample ID:	323-S-9B					Lab Sample ID:	551609915-0035
Sample Description:	Walls & Ceilings/Drywall Joint Co	mpound					
	- ,						
	Analyzed		Non	-Asbestos			
TEST	Date	Color	Fibrous	Non-Fibrous	Asbestos	Comment	
PLM	9/28/2016			Positiv	e Stop (Not Analyzed)		
Client Sample ID:	323-S-9C					Lab Sample ID:	551609915-0036
Sample Description:	Walls & Ceilings/Drywall Joint Co	mpound					
	· -						
	Analyzed		Non	-Asbestos			
TEST	Date	Color	Fibrous	Non-Fibrous	Asbestos	Comment	
PLM	9/28/2016			Positiv	e Stop (Not Analyzed)		
Client Sample ID:	323-S-9D					Lab Sample ID:	551609915-0037
Sample Description:	Walls & Ceilings/Drywall Joint Co	mpound					
	Analyzed		Non	-Asbestos			
TEST	Date	Color	Fibrous	Non-Fibrous	Asbestos	Comment	
PLM	9/28/2016			Positiv	e Stop (Not Analyzed)		



2756 Slough Street Mississauga, ON L9T 5N4 Phone/Fax: 289-997-4602 / (289) 997-4607 http://www.EMSL.com / torontolab@emsl.com

EMSL Canada Order 551609915 Customer ID: 55GLDE34 Customer PO: 1654158-323-S

Project ID:

			71000711	-33/ 1 10 IVICU	<u> </u>		
Client Sample ID:	323-S-9E	<u> </u>				Lab Sample ID:	551609915-0038
Sample Description:	Walls & Ceilings/Drywall Joint C	ompound					
	Analyzed		Non	-Asbestos			
TEST	Date	Color	Fibrous	Non-Fibrous	Asbestos	Comment	
PLM	9/28/2016			Positiv	ve Stop (Not Analyzed)		
Client Sample ID:	323-S-9F					Lab Sample ID:	551609915-0039
Sample Description:	Walls & Ceilings/Drywall Joint C	ompound					
	Analyzed		Non	-Asbestos			
TEST	Date	Color	Fibrous	Non-Fibrous	Asbestos	Comment	
PLM	9/28/2016			Positiv	ve Stop (Not Analyzed)		
Client Sample ID:	323-S-9G					Lab Sample ID:	551609915-0040
ample Description:	Walls & Ceilings/Drywall Joint C	ompound					
	Analyzed		Non	-Asbestos			
TEST	Date	Color	Fibrous	Non-Fibrous	Asbestos	Comment	
PLM	9/28/2016			Positiv	ve Stop (Not Analyzed)		
Client Sample ID:	323-S-10A					Lab Sample ID:	551609915-0041
Sample Description:	Associated with 2inch Line/Pipe	Fitting Insulatio	n				
	Analyzed		Non	-Asbestos			
TEST	Date	Color		Non-Fibrous	Asbestos	Comment	
PLM	9/28/2016	Gray	0%	55%	45% Chrysotile		
Client Sample ID:	323-S-10B					Lab Sample ID:	551609915-0042
Sample Description:	Associated with 2inch Line/Pipe	Fitting Insulatio	n				
	Analyzed		Non	-Asbestos			
TEST	Date	Color	Fibrous	Non-Fibrous	Asbestos	Comment	
PLM	9/28/2016			Positiv	ve Stop (Not Analyzed)		
Client Sample ID:	323-S-10C					Lab Sample ID:	551609915-0043
Sample Description:	Associated with 2inch Line/Pipe	Fitting Insulatio	n				
	Analyzed		Non	-Asbestos			
TEST	Date	Color	Fibrous	Non-Fibrous	Asbestos	Comment	
PLM	9/28/2016			Positiv	ve Stop (Not Analyzed)		
Client Sample ID:	323-S-11A					Lab Sample ID:	551609915-0044
Sample Description:	Ceiling in the Stairwell/Drywall J	oint Compound				,	
	A waltima d		Na	Achastas			
TEST	Analyzed Date	Color		-Asbestos Non-Fibrous	Asbestos	Comment	
PLM	9/28/2016	White	0%		None Detected	Commont	
					Tions Detected	Lob Someta ID:	E51600015 0045
Client Sample ID:	323-S-11B					Lab Sample ID:	551609915-0045
Sample Description:	Ceiling in the Stairwell/Drywall J	oint Compound					
	Analyzed		Non	-Asbestos			
TEST	Date	Color		Non-Fibrous	Asbestos	Comment	
PLM	9/28/2016	White	0%	100%	None Detected		



2756 Slough Street Mississauga, ON L9T 5N4 Phone/Fax: 289-997-4602 / (289) 997-4607 http://www.EMSL.com / torontolab@emsl.com

EMSL Canada Order 551609915 Customer ID: 55GLDE34 Customer PO: 1654158-323-S

Project ID:

Test Report: Asbestos Analysis of Bulk Materials for Ontario Regulation 278/05 via EPA600/R-93/116 Method

Client Sample ID:	323-S-11C					Lab Sample ID:	551609915-0046
Sample Description:	Ceiling in the Stairwell/Drywa	II Joint Compou	nd				
	Analyzed		Non-	Asbestos			
TEST	Date	Color	Fibrous	Non-Fibrous	Asbestos	Comment	
PLM	9/28/2016	White	0%	100%	None Detected		
Client Sample ID:	323-S-12A					Lab Sample ID:	551609915-0047
Sample Description:	Walls & Ceilings/Drywall Join	t Compound					
	Analyzed		Non-	Asbestos			
TEST	Date	Color	Fibrous	Non-Fibrous	Asbestos	Comment	
PLM	9/28/2016	Beige	0%	96%	4% Chrysotile		
Client Sample ID:	323-S-12B					Lab Sample ID:	551609915-0048
Sample Description:	Walls & Ceilings/Drywall Join	t Compound					
	Analyzed		Non-	Asbestos			
TEST	Date	Color	Fibrous	Non-Fibrous	Asbestos	Comment	
PLM	9/28/2016			Positiv	e Stop (Not Analyzed)		
Client Sample ID:	323-S-12C					Lab Sample ID:	551609915-0049
Sample Description:	Walls & Ceilings/Drywall Join	t Compound					
	Analyzed		Non-	Asbestos			
TEST	Date	Color	Fibrous	Non-Fibrous	Asbestos	Comment	
PLM	9/28/2016			Positiv	e Stop (Not Analyzed)		
Client Sample ID:	323-S-12D					Lab Sample ID:	551609915-0050
Sample Description:	Walls & Ceilings/Drywall Join	t Compound					
	Analyzed		Non-	Asbestos			
TEST	Date	Color	Fibrous	Non-Fibrous	Asbestos	Comment	
PLM	9/28/2016			Positiv	e Stop (Not Analyzed)		
Client Sample ID:	323-S-12E					Lab Sample ID:	551609915-0051
Sample Description:	Walls & Ceilings/Drywall Join	t Compound					
	Analyzed		Non-	Asbestos			
TEST	Date	Color	Fibrous	Non-Fibrous	Asbestos	Comment	
PLM	9/28/2016			Positiv	e Stop (Not Analyzed)		
Client Sample ID:	323-S-12F					Lab Sample ID:	551609915-0052
Sample Description:	Walls & Ceilings/Drywall Join	t Compound					
	Analyzed		Non-	Asbestos			
TEST	Date	Color	Fibrous	Non-Fibrous	Asbestos	Comment	
PLM	9/28/2016	Beige	0%	97%	3% Chrysotile		
Client Sample ID:	323-S-12G					Lab Sample ID:	551609915-0053
Sample Description:	Walls & Ceilings/Drywall Join	t Compound					
	Analyzed		Non-	Asbestos			
TEST	Date	Color	Fibrous	Non-Fibrous	Asbestos	Comment	
DLM	0/00/0040				01 (11 1 1 1)		

Positive Stop (Not Analyzed)

9/28/2016

PLM



2756 Slough Street Mississauga, ON L9T 5N4 Phone/Fax: 289-997-4602 / (289) 997-4607 http://www.EMSL.com / torontolab@emsl.com

EMSL Canada Order 551609915 Customer ID: 55GLDE34 Customer PO: 1654158-323-S

Project ID:

Client Sample ID:	323-S-12H					Lab Sample ID:	551609915-0054
Sample Description:	Walls & Ceilings/Drywall Joint C	Compound					
	Analyzed			-Asbestos			
TEST	Date	Color	Fibrous	Non-Fibrous	Asbestos	Comment	
PLM	9/28/2016			Positiv	e Stop (Not Analyzed)		
Client Sample ID:	323-S-12I					Lab Sample ID:	551609915-0055
Sample Description:	Walls & Ceilings/Drywall Joint C	Compound					
TEOT	Analyzed	0-1		-Asbestos	Ashastas	0	
TEST	Date	Color	Fibrous	Non-Fibrous	Asbestos	Comment	
PLM	9/28/2016			POSITIV	re Stop (Not Analyzed)		
Client Sample ID:	323-S-13A					Lab Sample ID:	551609915-0056
Sample Description:	Ceiling/Texture Coat						
				Autoria			
TEST	Analyzed	Calan		-Asbestos	Achastas	Comment	
PLM	9/28/2016	Color White	Fibrous 0%	Non-Fibrous 100%	Asbestos None Detected	Comment	
		vviille	0 70	100%	None Detected		
Client Sample ID:	323-S-13B					Lab Sample ID:	551609915-0057
Sample Description:	Ceiling/Texture Coat						
TEOT	Analyzed	0-1		-Asbestos	Ashastas	Comment	
TEST	Date	Color	Fibrous 0%	Non-Fibrous	Asbestos	Comment	
PLM	9/28/2016	White		100%	None Detected		
Client Sample ID:	323-S-13C					Lab Sample ID:	551609915-0058
Sample Description:	Ceiling/Texture Coat						
Sample Description:	-						
	Analyzed	Onlar		-Asbestos	Acharta	Comment	
TEST	Analyzed Date	Color	Fibrous	Non-Fibrous	Asbestos Nano Detected	Comment	
	Analyzed Date 9/28/2016	Color White		Non-Fibrous	Asbestos None Detected		
TEST PLM Client Sample ID:	Analyzed Date		Fibrous	Non-Fibrous		Comment Lab Sample ID:	551609915-0059
TEST PLM	Analyzed Date 9/28/2016	White	Fibrous	Non-Fibrous			551609915-0059
TEST PLM Client Sample ID:	Analyzed Date 9/28/2016 323-S-14A Walls & Ceilings/Drywall Joint C	White	Fibrous 0%	Non-Fibrous 100%			551609915-0059
TEST PLM Client Sample ID: Sample Description:	Analyzed Date 9/28/2016 323-S-14A Walls & Ceilings/Drywall Joint C	White	Fibrous 0% Non	Non-Fibrous 100%	None Detected	Lab Sample ID:	551609915-0059
TEST PLM Client Sample ID: Sample Description: TEST	Analyzed Date 9/28/2016 323-S-14A Walls & Ceilings/Drywall Joint C Analyzed Date	White Compound	Fibrous 0% Non Fibrous	Non-Fibrous 100% -Asbestos Non-Fibrous	None Detected Asbestos		551609915-0059
TEST PLM Client Sample ID: Sample Description: TEST PLM	Analyzed Date 9/28/2016 323-S-14A Walls & Ceilings/Drywall Joint C Analyzed Date 9/28/2016	White	Fibrous 0% Non	Non-Fibrous 100% -Asbestos Non-Fibrous	None Detected	Lab Sample ID: Comment	
TEST PLM Client Sample ID: Sample Description: TEST PLM Client Sample ID:	Analyzed Date 9/28/2016 323-S-14A Walls & Ceilings/Drywall Joint C Analyzed Date 9/28/2016 323-S-14B	White Compound Color Beige	Fibrous 0% Non Fibrous	Non-Fibrous 100% -Asbestos Non-Fibrous	None Detected Asbestos	Lab Sample ID:	551609915-0059 551609915-0060
TEST PLM Client Sample ID: Sample Description: TEST PLM	Analyzed Date 9/28/2016 323-S-14A Walls & Ceilings/Drywall Joint C Analyzed Date 9/28/2016	White Compound Color Beige	Fibrous 0% Non Fibrous	Non-Fibrous 100% -Asbestos Non-Fibrous	None Detected Asbestos	Lab Sample ID: Comment	
TEST PLM Client Sample ID: Sample Description: TEST PLM Client Sample ID:	Analyzed Date 9/28/2016 323-S-14A Walls & Ceilings/Drywall Joint C Analyzed Date 9/28/2016 323-S-14B Walls & Ceilings/Drywall Joint C	White Compound Color Beige	Fibrous 0% Non Fibrous 0%	Asbestos Non-Fibrous 97%	None Detected Asbestos	Lab Sample ID: Comment	
TEST PLM Client Sample ID: Sample Description: TEST PLM Client Sample ID: Sample Description:	Analyzed Date 9/28/2016 323-S-14A Walls & Ceilings/Drywall Joint C Analyzed Date 9/28/2016 323-S-14B Walls & Ceilings/Drywall Joint C Analyzed	White Compound Color Beige Compound	Non Fibrous 0% Non Fibrous	Asbestos 97% -Asbestos	Asbestos 3% Chrysotile	Lab Sample ID: Comment Lab Sample ID:	
TEST PLM Client Sample ID: Sample Description: TEST PLM Client Sample ID: Sample Description:	Analyzed Date 9/28/2016 323-S-14A Walls & Ceilings/Drywall Joint C Analyzed Date 9/28/2016 323-S-14B Walls & Ceilings/Drywall Joint C Analyzed Date	White Compound Color Beige	Non Fibrous 0% Non Fibrous	-Asbestos Non-Fibrous 97% -Asbestos Non-Fibrous	Asbestos Asbestos Asbestos	Lab Sample ID: Comment	
TEST PLM Client Sample ID: Sample Description: TEST PLM Client Sample ID: Sample Description: TEST PLM	Analyzed Date 9/28/2016 323-S-14A Walls & Ceilings/Drywall Joint C Analyzed Date 9/28/2016 323-S-14B Walls & Ceilings/Drywall Joint C Analyzed Date 9/28/2016	White Compound Color Beige Compound	Non Fibrous 0% Non Fibrous	-Asbestos Non-Fibrous 97% -Asbestos Non-Fibrous	Asbestos 3% Chrysotile	Lab Sample ID: Comment Lab Sample ID: Comment	551609915-0060
TEST PLM Client Sample ID: Sample Description: TEST PLM Client Sample ID: Sample Description: TEST PLM Client Sample ID: Client Sample ID:	Analyzed Date 9/28/2016 323-S-14A Walls & Ceilings/Drywall Joint C Analyzed Date 9/28/2016 323-S-14B Walls & Ceilings/Drywall Joint C Analyzed Date 9/28/2016 323-S-14C	White Compound Color Beige Compound Color	Non Fibrous 0% Non Fibrous	-Asbestos Non-Fibrous 97% -Asbestos Non-Fibrous	Asbestos Asbestos Asbestos	Lab Sample ID: Comment Lab Sample ID:	
TEST PLM Client Sample ID: Sample Description: TEST PLM Client Sample ID: Sample Description: TEST PLM	Analyzed Date 9/28/2016 323-S-14A Walls & Ceilings/Drywall Joint C Analyzed Date 9/28/2016 323-S-14B Walls & Ceilings/Drywall Joint C Analyzed Date 9/28/2016	White Compound Color Beige Compound Color	Non Fibrous 0% Non Fibrous	-Asbestos Non-Fibrous 97% -Asbestos Non-Fibrous	Asbestos Asbestos Asbestos	Lab Sample ID: Comment Lab Sample ID: Comment	551609915-0060
TEST PLM Client Sample ID: Sample Description: TEST PLM Client Sample ID: Sample Description: TEST PLM Client Sample ID: Client Sample ID:	Analyzed Date 9/28/2016 323-S-14A Walls & Ceilings/Drywall Joint Co Analyzed Date 9/28/2016 323-S-14B Walls & Ceilings/Drywall Joint Co Analyzed Date 9/28/2016 323-S-14C Walls & Ceilings/Drywall Joint Co	White Compound Color Beige Compound Color	Non Fibrous Non Fibrous	-Asbestos Non-Fibrous 97% -Asbestos Non-Fibrous Positiv	Asbestos Asbestos Asbestos	Lab Sample ID: Comment Lab Sample ID: Comment	551609915-0060
TEST PLM Client Sample ID: Sample Description: TEST PLM Client Sample ID: Sample Description: TEST PLM Client Sample ID: Client Sample ID:	Analyzed Date 9/28/2016 323-S-14A Walls & Ceilings/Drywall Joint C Analyzed Date 9/28/2016 323-S-14B Walls & Ceilings/Drywall Joint C Analyzed Date 9/28/2016 323-S-14C	White Compound Color Beige Compound Color	Non Fibrous Non Fibrous Non Fibrous	-Asbestos Non-Fibrous 97% -Asbestos Non-Fibrous	Asbestos Asbestos Asbestos	Lab Sample ID: Comment Lab Sample ID: Comment	551609915-0060



2756 Slough Street Mississauga, ON L9T 5N4 Phone/Fax: 289-997-4602 / (289) 997-4607 http://www.EMSL.com / torontolab@emsl.com EMSL Canada Order 551609915 Customer ID: 55GLDE34 Customer PO: 1654158-323-S

Project ID:

Client Sample ID:	323-S-14D					Lab Sample ID:	551609915-0062
Sample Description:		ampound					
Sumple Description.	Walls & Ceilings/Drywall Joint Co	ompound					
	Analyzed		Non	-Asbestos			
TEST	Date	Color		Non-Fibrous	Asbestos	Comment	
PLM	9/28/2016				ve Stop (Not Analyzed)		
							554000045.0000
Client Sample ID:	323-S-14E					Lab Sample ID:	551609915-0063
Sample Description:	Walls & Ceilings/Drywall Joint Co	ompound					
TEST	Analyzed	Color		-Asbestos Non-Fibrous	Asbestos	Commont	
PLM	9/28/2016	Color	Fibrous		ve Stop (Not Analyzed)	Comment	
PLIVI	9/28/2016			Positi	ve Stop (Not Analyzed)		
Client Sample ID:	323-S-14F					Lab Sample ID:	551609915-0064
Sample Description:	Walls & Ceilings/Drywall Joint Co	ompound					
	Analyzed		Non	-Asbestos			
TEST	Date	Color	Fibrous	Non-Fibrous	Asbestos	Comment	
PLM	9/28/2016			Positi	ve Stop (Not Analyzed)		
Client Sample ID:	323-S-14G					Lab Sample ID:	551609915-0065
Sample Description:	Walls & Ceilings/Drywall Joint Co	ompound				•	
	Walls a Schilligs/Diywall Sollic Sc	Simpound					
	Analyzed		Non	-Asbestos			
TEST	Date	Color		Non-Fibrous	Asbestos	Comment	
PLM	9/28/2016			Positi	ve Stop (Not Analyzed)		
Client Semple ID:	323-S-15A					Lab Sample ID:	551609915-0066
Client Sample ID:						Lub Gumpie ID.	001000010-0000
Sample Description:	Ceiling/Texture Coat						
	Analyzad		Non	-Asbestos			
TEST	Analyzed Date	Color	Fibrous	Non-Fibrous	Asbestos	Comment	
PLM	9/28/2016	White	0%		None Detected		
		vviite		10070	None Detected		
Client Sample ID:	323-S-15B					Lab Sample ID:	551609915-0067
Sample Description:	Ceiling/Texture Coat						
	Analyzed			-Asbestos			
TEST	Date	Color	Fibrous	Non-Fibrous	Asbestos	Comment	
PLM	9/28/2016	White	0%	100%	None Detected		
Client Sample ID:	323-S-15C					Lab Sample ID:	551609915-0068
Sample Description:	Ceiling/Texture Coat						
	Analyzed		Non	-Asbestos			
TEST	Date	Color	Fibrous	Non-Fibrous	Asbestos	Comment	
PLM	9/28/2016	White	0%	100%	None Detected		
Client Sample ID:	323-S-15D					Lab Sample ID:	551609915-0069
Sample Description:	Ceiling/Texture Coat					•	
Tampio 2000 ipuon.	Gennig/Texture Coat						
	Analyzed		Non	-Asbestos			
TEST	Date	Color	Fibrous		Asbestos	Comment	
PLM	9/28/2016	White	0%		None Detected		
	5.25.25.15						



2756 Slough Street Mississauga, ON L9T 5N4 Phone/Fax: 289-997-4602 / (289) 997-4607 http://www.EMSL.com / torontolab@emsl.com

EMSL Canada Order 551609915 Customer ID: 55GLDE34 Customer PO: 1654158-323-S

Project ID:

Client Sample ID: Sample Description:	323-S-15E Ceiling/Texture Coat					Lab Sample ID:	551609915-0070
oumpie Description.	Celling/Texture Coat						
	Analyzed		Non	-Asbestos			
TEST	Date	Color	Fibrous	Non-Fibrous	Asbestos	Comment	
PLM	9/28/2016	White	0%	100%	None Detected		
Client Sample ID:	323-S-15F					Lab Sample ID:	551609915-0071
Sample Description:	Ceiling/Texture Coat						
	Analyzed			-Asbestos			
TEST	Date	Color		Non-Fibrous	Asbestos	Comment	
PLM	9/28/2016	White	0%	100%	None Detected		
Client Sample ID:	323-S-15G					Lab Sample ID:	551609915-0072
Sample Description:	Ceiling/Texture Coat						
	Amahanad		No.	Ashastas			
TEST	Analyzed Date	Color		-Asbestos Non-Fibrous	Asbestos	Comment	
PLM	9/28/2016	White	0%		None Detected		
Client Sample ID:	323-S-16A					Lab Sample ID:	551609915-0073
Sample Description:	Walls & Ceilings/Drywall Joint	Compound				Lub Gumpie ib.	001000010 0010
oumpie Description.	Walls & Cellings/Drywall John	Compound					
	Analyzed		Non	-Asbestos			
TEST	Date	Color	Fibrous	Non-Fibrous	Asbestos	Comment	
PLM	9/28/2016	Tan	0%	97%	3% Chrysotile		
Client Sample ID:	323-S-16B					Lab Sample ID:	551609915-0074
Sample Description:	Walls & Ceilings/Drywall Joint	Compound					
	Analyzed			-Asbestos			
PLM	Date	Color	Fibrous	Non-Fibrous	Asbestos	Comment	
PLIVI	9/28/2016			POSITIV	e Stop (Not Analyzed)		
Client Sample ID:	323-S-16C					Lab Sample ID:	551609915-0075
Sample Description:	Walls & Ceilings/Drywall Joint	Compound					
	Anglyzad		Non	-Asbestos			
TEST	Analyzed Date	Color		Non-Fibrous	Asbestos	Comment	
PLM	9/28/2016				e Stop (Not Analyzed)		
Client Sample ID:	323-S-16D					Lab Sample ID:	551609915-0076
Sample Description:	Walls & Ceilings/Drywall Joint	Compound					
pio 2 000 ipuoli.	vvalio & Ocinings/Drywaii John	Compound					
	Analyzed		Non	-Asbestos			
TEST	Date	Color	Fibrous	Non-Fibrous	Asbestos	Comment	
PLM	9/28/2016			Positiv	e Stop (Not Analyzed)		
Client Sample ID:	323-S-16E					Lab Sample ID:	551609915-0077
Sample Description:	Walls & Ceilings/Drywall Joint	Compound					
	Analyzed			-Asbestos		_	
TEST	Date	Color	Fibrous	Non-Fibrous	Asbestos	Comment	
PLM	9/28/2016			Positiv	e Stop (Not Analyzed)		



2756 Slough Street Mississauga, ON L9T 5N4 Phone/Fax: 289-997-4602 / (289) 997-4607 http://www.EMSL.com/torontolab@emsl.com/

EMSL Canada Order 551609915 Customer ID: 55GLDE34 Customer PO: 1654158-323-S

Project ID:

		-			.04		
Client Sample ID:	323-S17A					Lab Sample ID:	551609915-0078
Sample Description:	Ceiling/Texture Coat						
	Analyzad		Non	Ashaataa			
TEST	Analyzed Date	Color		-Asbestos Non-Fibrous	Asbestos	Comment	
PLM	9/28/2016	White	0%	100%	None Detected		
Client Sample ID:	323-S17B					Lab Sample ID:	551609915-0079
Sample Description:	Ceiling/Texture Coat						
, , , , , , , , , , , , , , , , , , , ,	Coming Toxical Court						
	Analyzed		Non-	-Asbestos			
TEST	Date	Color	Fibrous	Non-Fibrous	Asbestos	Comment	
PLM	9/28/2016	White	0%	100%	None Detected		
Client Sample ID:	323-S17C					Lab Sample ID:	551609915-0080
Sample Description:	Ceiling/Texture Coat						
	Analyzed		Non-	-Asbestos			
TEST	Date	Color	Fibrous	Non-Fibrous	Asbestos	Comment	
PLM	9/28/2016	White	0%	100%	None Detected		
Client Sample ID:	323-S-18A					Lab Sample ID:	551609915-0081
Sample Description:	Walls & Ceilings/Drywall Join	t Compound				•	
	, , , , , , , , , , , , , , , , , , ,						
	Analyzed		Non-	-Asbestos			
TEST	Date	Color	Fibrous	Non-Fibrous	Asbestos	Comment	
PLM	9/28/2016	Tan	0%	98%	2% Chrysotile		
Client Sample ID:	323-S-18B					Lab Sample ID:	551609915-0082
Sample Description:	Walls & Ceilings/Drywall Join	t Compound					
TEST	Analyzed Date	Color		-Asbestos Non-Fibrous	Asbestos	Comment	
PLM	9/28/2016	COIOI	Fibious		e Stop (Not Analyzed)	Comment	
						Lab Sampla ID:	551609915-0083
Client Sample ID:	323-S-18C					Lab Sample ID:	55 16039 15-0065
Sample Description:	Walls & Ceilings/Drywall Join	Compound					
	Analyzed		Non-	-Asbestos			
TEST	Date	Color		Non-Fibrous	Asbestos	Comment	
PLM	9/28/2016			Positiv	e Stop (Not Analyzed)		
Client Sample ID:	323-S-18D					Lab Sample ID:	551609915-0084
Sample Description:	Walls & Ceilings/Drywall Join	t Compound				-	
	J. ,						
	Analyzed		Non-	-Asbestos			
TEST	Date	Color	Fibrous	Non-Fibrous	Asbestos	Comment	
PLM	9/28/2016			Positiv	e Stop (Not Analyzed)		
Client Sample ID:	323-S-18E					Lab Sample ID:	551609915-0085
Sample Description:	Walls & Ceilings/Drywall Join	t Compound					
	Analyzed		Non-	-Asbestos			
TEST	Date	Color		Non-Fibrous	Asbestos	Comment	
PLM	9/28/2016			Positiv	e Stop (Not Analyzed)		



2756 Slough Street Mississauga, ON L9T 5N4 Phone/Fax: 289-997-4602 / (289) 997-4607 http://www.EMSL.com/torontolab@emsl.com/

EMSL Canada Order 551609915 Customer ID: 55GLDE34 Customer PO: 1654158-323-S

Project ID:

Client Sample ID:	323-S-18F					Lab Sample ID:	551609915-0086
Sample Description:	Walls & Ceilings/Drywall Joint (Compound					
	Analyzed			-Asbestos			
TEST	Date	Color	Fibrous	Non-Fibrous	Asbestos	Comment	
PLM	9/28/2016			Positiv	ve Stop (Not Analyzed)		
Client Sample ID:	323-S-18G					Lab Sample ID:	551609915-0087
Sample Description:	Walls & Ceilings/Drywall Joint (Compound					
TEST	Analyzed	Color		-Asbestos	Achastas	Comment	
TEST PLM	9/28/2016	Color	Fibrous	Non-Fibrous	Asbestos	Comment	
PLIVI	9/20/2010			POSILIV	/e Stop (Not Analyzed)		
Client Sample ID:	323-S-19A					Lab Sample ID:	551609915-0088
Sample Description:	Ceiling/Texture Coat						
	A I I		N 1	A . I			
TEST	Analyzed Date	Color	Non Fibrous	-Asbestos Non-Fibrous	Asbestos	Comment	
PLM	9/28/2016	White	0%		None Detected	Comment	
						Lab Sample ID:	551609915-0089
Client Sample ID:	323-S-19B					Lab Sample ID:	331003313-0003
Sample Description:	Ceiling/Texture Coat						
	Analyzed		Non	-Asbestos			
TEST	Date	Color		Non-Fibrous	Asbestos	Comment	
PLM	9/28/2016	White	0%		None Detected		
Client Sample ID:	323-S-19C					Lab Sample ID:	551609915-0090
Sample Description:	Ceiling/Texture Coat						
Cumpic 2 ccciipuciii	Celling/Texture Coat						
	Analyzed		Non	-Asbestos			
TEST	Date	Color	Fibrous	Non-Fibrous	Asbestos	Comment	
PLM	9/28/2016	White	0%	100%	None Detected		
Client Sample ID:	323-S-19D					Lab Sample ID:	551609915-0091
Sample Description:	Ceiling/Texture Coat						
	U						
	Analyzed		Non	-Asbestos			
TEST	Date	Color	Fibrous	Non-Fibrous	Asbestos	Comment	
PLM	9/28/2016	White	0%	100%	None Detected		
Client Sample ID:	323-S-19E					Lab Sample ID:	551609915-0092
Sample Description:	Ceiling/Texture Coat						
	Analyzed			-Asbestos		_	
TEST	Date	Color		Non-Fibrous	Asbestos	Comment	
PLM	9/28/2016	White	0%	100%	None Detected		
Client Sample ID:	323-S-19F					Lab Sample ID:	551609915-0093
Sample Description:	Ceiling/Texture Coat						
TEOT	Analyzed	0-1		-Asbestos	Anharta	Camer	
TEST	Date	Color		Non-Fibrous	Asbestos	Comment	
PLM	9/28/2016	White	0%	100%	None Detected		



2756 Slough Street Mississauga, ON L9T 5N4 Phone/Fax: 289-997-4602 / (289) 997-4607 http://www.EMSL.com/torontolab@emsl.com/

EMSL Canada Order 551609915 Customer ID: 55GLDE34 Customer PO: 1654158-323-S

Project ID:

			PA600/R-93/116 MG	stillou		
Client Sample ID:	323-S-19G				Lab Sample ID:	551609915-0094
Sample Description:	Ceiling/Texture Coat					
	Analyzed		Non-Asbestos			
TEST	Date	Color	Fibrous Non-Fibrous	Asbestos	Comment	
PLM	9/28/2016	White	0% 100%	None Detected		
Client Sample ID:	323-S-20A				Lab Sample ID:	551609915-0095
Sample Description:	Ceiling/Texture Coat					
	Analyzed		Non-Asbestos		_	
TEST	Date	Color	Fibrous Non-Fibrous	Asbestos	Comment	
PLM	9/28/2016	White	0% 100%	None Detected		
Client Sample ID:	323-S-20B				Lab Sample ID:	551609915-0096
Sample Description:	Ceiling/Texture Coat					
	Analyzed		Non-Asbestos		•	
TEST	Date	Color	Fibrous Non-Fibrous	Asbestos	Comment	
PLM	9/28/2016	White	0% 100%	None Detected		
Client Sample ID:	323-S-20C				Lab Sample ID:	551609915-0097
Sample Description:	Ceiling/Texture Coat					
T-0T	Analyzed	0.1.	Non-Asbestos	A . I	0	
PLM	9/28/2016	Color White	Fibrous Non-Fibrous 0% 100%	Asbestos None Detected	Comment	
FLIVI		vviille	076 10076	None Detected		
Client Sample ID:	323-S-20D				Lab Sample ID:	551609915-0098
Sample Description:	Ceiling/Texture Coat					
TEST	Analyzed Date	Color	Non-Asbestos Fibrous Non-Fibrous	Asbestos	Comment	
PLM	9/28/2016	Tan/White	0% 98%	2% Chrysotile	Comment	
		Tan Winte	070 0070	270 Omysome	1.1.0	
Client Sample ID:	323-S-20E				Lab Sample ID:	551609915-0099
Sample Description:	Ceiling/Texture Coat					
	Analysed		Non Ashastas			
TEST	Analyzed Date	Color	Non-Asbestos Fibrous Non-Fibrous	Asbestos	Comment	
PLM	9/28/2016	23.01		sitive Stop (Not Analyzed)		
Client Sample ID:	323-S-20F			, (,,	Lab Sample ID:	551609915-0100
•					Lab Janipie ID.	001000010-0100
Sample Description:	Ceiling/Texture Coat					
	Analyzed		Non-Asbestos			
TEST	Date	Color	Fibrous Non-Fibrous	Asbestos	Comment	
PLM	9/28/2016		Pos	sitive Stop (Not Analyzed)		
Client Sample ID:	323-S-20G				Lab Sample ID:	551609915-0101
Sample Description:						
Campic Description.	Ceiling/Texture Coat					
	Analyzed		Non-Asbestos			
TEST	Date	Color	Fibrous Non-Fibrous	Asbestos	Comment	
PLM	9/28/2016		Pos	sitive Stop (Not Analyzed)		



2756 Slough Street Mississauga, ON L9T 5N4 Phone/Fax: 289-997-4602 / (289) 997-4607 http://www.EMSL.com / torontolab@emsl.com EMSL Canada Order 551609915 Customer ID: 55GLDE34 Customer PO: 1654158-323-S

Project ID:

Client Sample ID:	323-S-21A					Lab Sample ID:	551609915-0102
Sample Description:	Walls & Ceilings/Drywall Join	t Compound					
	Analyzod		Non	-Asbestos			
TEST	Analyzed Date	Color		Non-Fibrous	Asbestos	Comment	
PLM	9/28/2016	White	0%	100%	None Detected	Comment	
		***************************************			None Detected		
Client Sample ID:	323-S-21B					Lab Sample ID:	551609915-0103
Sample Description:	Walls & Ceilings/Drywall Join	t Compound					
	Analyzed		Non	-Asbestos			
TEST	Date	Color	Fibrous	Non-Fibrous	Asbestos	Comment	
PLM	9/28/2016	Beige	0%		2% Chrysotile		
Client Sample ID:	323-S-21C				· · · · · · · · · · · · · · · · · · ·	Lab Sample ID:	551609915-0104
Sample Description:	Walls & Ceilings/Drywall Join	t Compound					
Sumple Description.	Walls & Cellings/Drywall John	t Compound					
	Analyzed		Non	-Asbestos			
TEST	Date	Color	Fibrous	Non-Fibrous	Asbestos	Comment	
PLM	9/28/2016			Positiv	e Stop (Not Analyzed)		
Client Sample ID:	323-S-21D					Lab Sample ID:	551609915-0105
Sample Description:	Walls & Ceilings/Drywall Join	t Compound				-	
,,	. rano a comingorory wall boll	pourio					
	Analyzed		Non	-Asbestos			
TEST	Date	Color	Fibrous	Non-Fibrous	Asbestos	Comment	
PLM	9/28/2016			Positiv	e Stop (Not Analyzed)		
Client Sample ID:	323-S-21E					Lab Sample ID:	551609915-0106
Sample Description:	Walls & Ceilings/Drywall Join	t Compound					
	Analyzed			-Asbestos			
TEST	Date	Color	Fibrous	Non-Fibrous	Asbestos	Comment	
PLM	9/28/2016			Positiv	e Stop (Not Analyzed)		
Client Sample ID:	323-S-21F					Lab Sample ID:	551609915-0107
Sample Description:	Walls & Ceilings/Drywall Join	t Compound					
	A 1			Ashantas			
TEST	Analyzed Date	Color		-Asbestos Non-Fibrous	Asbestos	Comment	
PLM	9/28/2016	00101	1 101005		e Stop (Not Analyzed)	Johnnent	
					(Hot, Haryzou)	Lah Sampla ID:	55160001F 0400
Client Sample ID:	323-S-21G					Lab Sample ID:	551609915-0108
Sample Description:	Walls & Ceilings/Drywall Join	t Compound					
	Analyzed		Non	-Asbestos			
TEST	Date	Color		Non-Fibrous	Asbestos	Comment	
PLM	9/28/2016			Positiv	e Stop (Not Analyzed)		
Client Sample ID:	323-S-22A					Lab Sample ID:	551609915-0109
Sample Description:	Ceiling/Textured Coat					•	
pio 2000 ipiloli.	Gennig/Textured Coat						
	Analyzed		Non	-Asbestos			
TEST	Analyzed Date	Color		-Asbestos Non-Fibrous	Asbestos	Comment	



2756 Slough Street Mississauga, ON L9T 5N4 Phone/Fax: 289-997-4602 / (289) 997-4607 http://www.EMSL.com/torontolab@emsl.com/

EMSL Canada Order 551609915 Customer ID: 55GLDE34 Customer PO: 1654158-323-S

Project ID:

Client Sample ID:	323-S-22B				Lab Sample ID:	551609915-0110
Sample Description:	Ceiling/Textured Coat					
	Analyzed		Non-Asbestos			
TEST	Date	Color	Fibrous Non-Fibrous	Asbestos	Comment	
PLM	9/28/2016	White	0% 100%	None Detected		
Client Sample ID:	323-S-22C				Lab Sample ID:	551609915-0111
Sample Description:	Ceiling/Textured Coat					
	Analyzed		Non-Asbestos			
TEST	Date	Color	Fibrous Non-Fibrous	Asbestos	Comment	
PLM	9/28/2016	White	0% 100%	None Detected		
Client Sample ID:	323-S-22D				Lab Sample ID:	551609915-0112
Sample Description:	Ceiling/Textured Coat					
	Analyzed		Non-Asbestos			
TEST	Date	Color	Fibrous Non-Fibrous	Asbestos	Comment	
PLM	9/28/2016	White	0% 100%	None Detected		
Client Sample ID:	323-S-22E				Lab Sample ID:	551609915-0113
Sample Description:	Ceiling/Textured Coat					
	Analyzed		Non-Asbestos			
TEST	Date	Color	Fibrous Non-Fibrous	Asbestos	Comment	
PLM	9/28/2016	White	0% 100%	None Detected	· · · · · · · · · · · · · · · · · · ·	
Client Sample ID:	323-S-22F				Lab Sample ID:	551609915-0114
Sample Description:	Ceiling/Textured Coat					
	Analyzed		Non-Asbestos			
TEST	Date	Color	Fibrous Non-Fibrous	Asbestos	Comment	
PLM	9/28/2016	White	0% 100%	None Detected		
Client Sample ID:	323-S-22G				Lab Sample ID:	551609915-0115
Sample Description:	Ceiling/Textured Coat					
	Analyzed	_	Non-Asbestos			
TEST	Date	Color	Fibrous Non-Fibrous	Asbestos	Comment	
PLM	9/28/2016	White	0% 100%	None Detected		



2756 Slough Street Mississauga, ON L9T 5N4 Phone/Fax: 289-997-4602 / (289) 997-4607 http://www.EMSL.com / torontolab@emsl.com

EMSL Canada Order 551609915 Customer ID: 55GLDE34 Customer PO: 1654158-323-S

Project ID:

Test Report: Asbestos Analysis of Bulk Materials for Ontario Regulation 278/05 via EPA600/R-93/116 Method

Analyst(s):

Natalie D'Amico PLM (45)

Romeo Samson PLM (18)

400 PLM PtCt Grav. Red (2)

Ronald Ng 400 PLM PtCt Grav. Red (4)

Reviewed and approved by:

Matthew Davis or Other Approved Signatory

Time

BAH

None Detected = <0.1%. EMSL maintains liability limited to cost of analysis. This report relates only to the samples reported above and may not be reproduced, except in full, without written approval by EMSL. EMSL bears no responsibility for sample collection activities or analytical method limitations. Interpretation and use of test results are the responsibility of the client. Samples received in good condition unless otherwise noted. This report must not be used to claim product endorsement by NVLAP of any agency of the U.S. Government.

Samples analyzed by EMSL Canada Inc. Mississauga, ON NVLAP Lab Code 200877-0

Report amended: 10/12/201613:56:24 Replaces initial report from: 09/28/201614:39:20 Reason Code: Client-Additional Analysis

As a global, employee-owned organisation with over 50 years of experience, Golder Associates is driven by our purpose to engineer earth's development while preserving earth's integrity. We deliver solutions that help our clients achieve their sustainable development goals by providing a wide range of independent consulting, design and construction services in our specialist areas of earth, environment and energy.

For more information, visit golder.com

Africa + 27 11 254 4800 Asia + 86 21 6258 5522 Australasia + 61 3 8862 3500 Europe + 44 1628 851851 North America + 1 800 275 3281 South America + 56 2 2616 2000

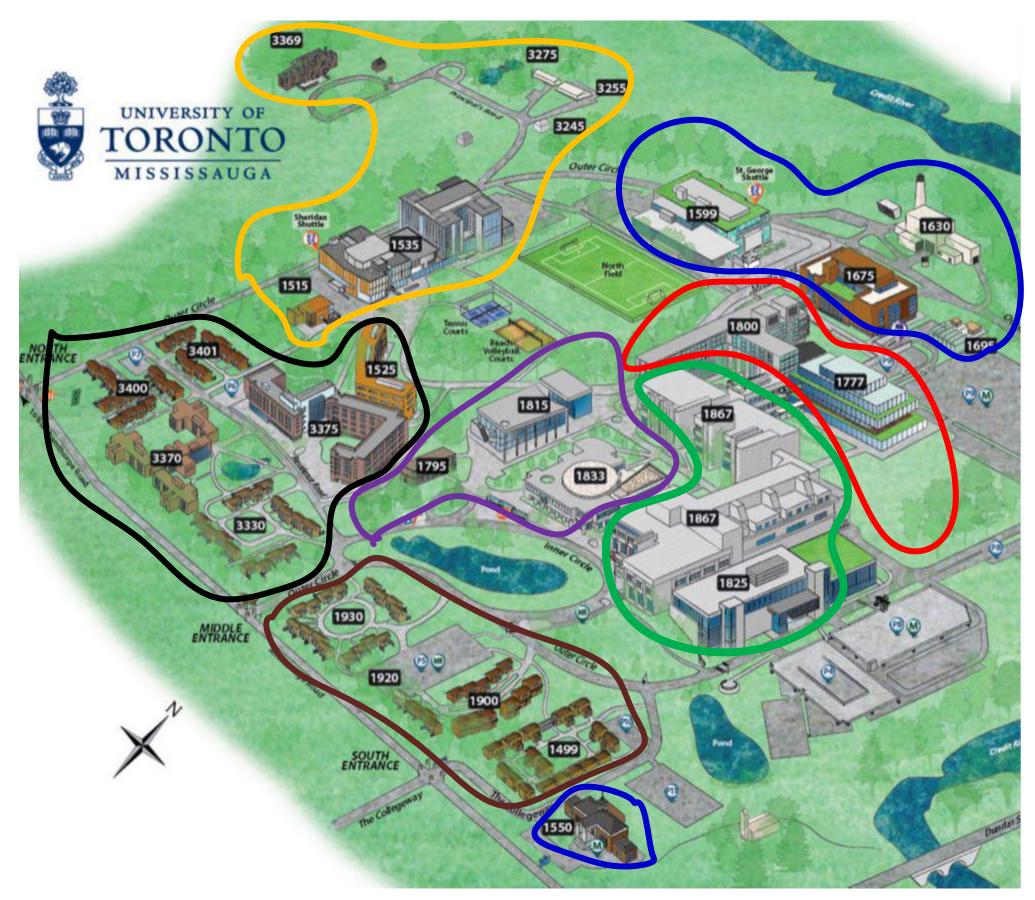
solutions@golder.com www.golder.com

Golder Associates Ltd. 6925 Century Avenue, Suite #100 Mississauga, Ontario, L5N 7K2 Canada

T: +1 (905) 567 4444



Appendix 5c Existing Site Data Fibre Map



DRAWING - UTM001

Building Address*

Outer Circle

1630 Central Utilities Plant

1535 Deerfield Hall

1920 Early Learning Child Care Centre

1525 Erindale Hall

1515 Erindale Studio Theatre

1675 Hazel McCallion Academic Learning Centre & Library

1599 Instructional Centre

1900 Leacock Lane Residence

1535 North Building

1930 Putnam Place Residence

1825 Recreation, Athletics & Wellness Centre

1695 Research Greenhouse

Terrence Donnelly Health Sciences Complex

Inner Circle

1795 Academic Annex

1833 Innovation Complex

1833 Kaneff Centre, Blackwood Gallery

1815 Student Centre

1867 William G. Davis Building

Middle Road

1800 Communication, Culture & Technology Building

The Collegeway

1550 Alumni House & Parking Office

1499 MaGrath Valley Residence

Residence Road

BBBD McLuhan Court Residence

3375 Oscar Peterson Hall &

Colman Commons Dining Hall

3370 Roy Ivor Hall

3400 Schreiberwood Residence

3401 Schreiberwood Residence

Principal's Road

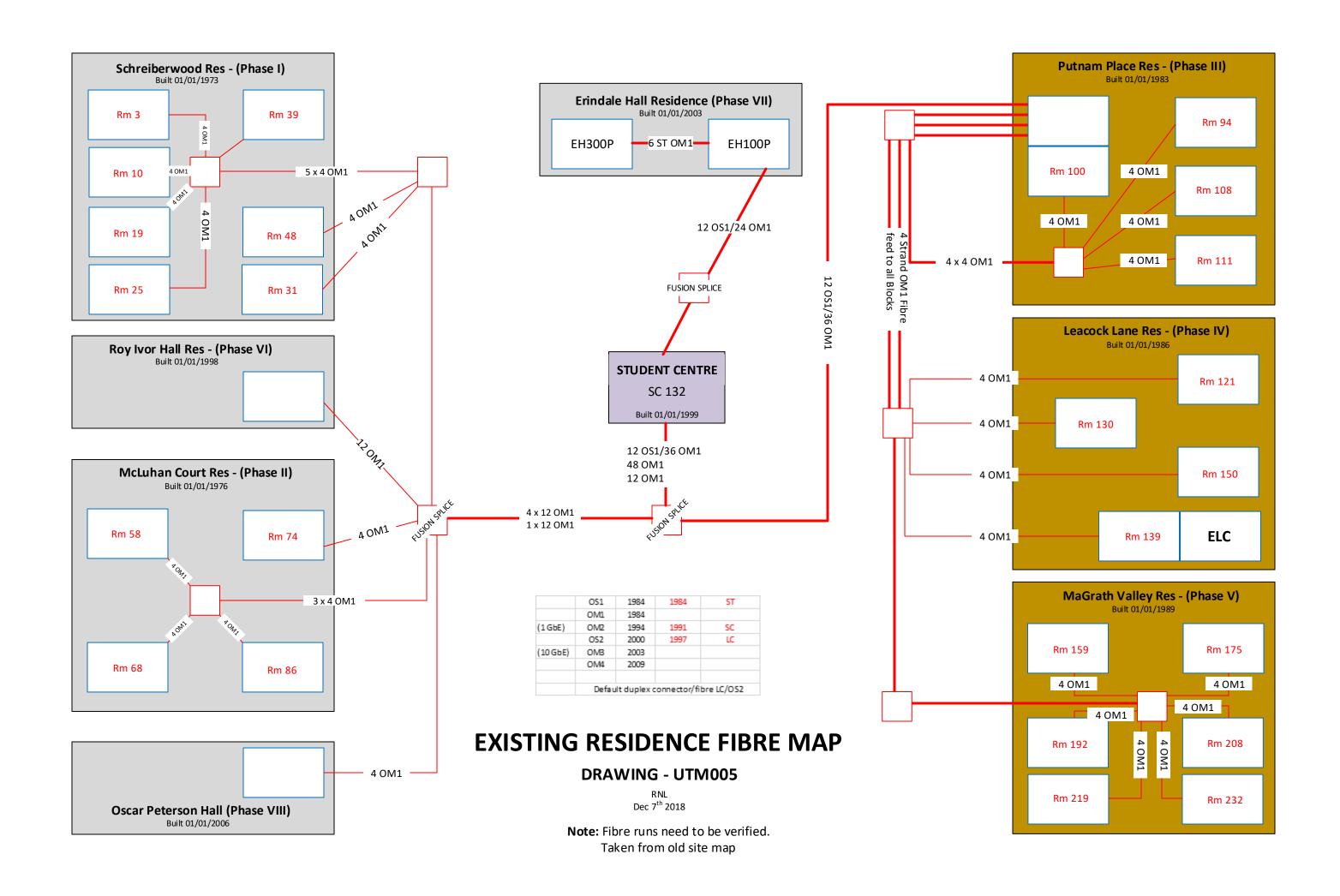
5245 Forensic Anthropology Field School

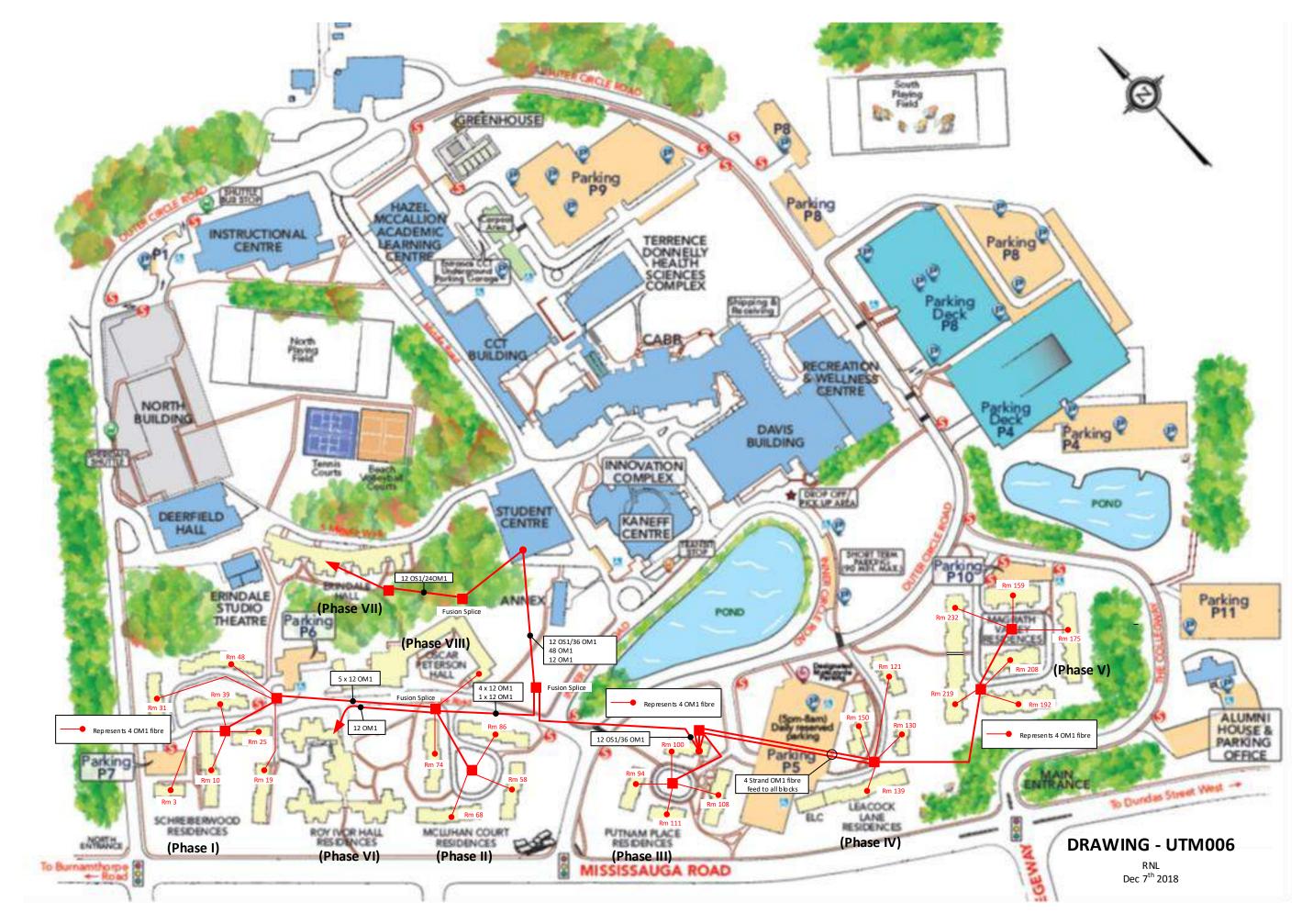
3255 Grounds Building

3369 Lislehurst


3275 Paleomagnetism Lab

PROPOSED ROUTER MAP DRAWING - UTM001

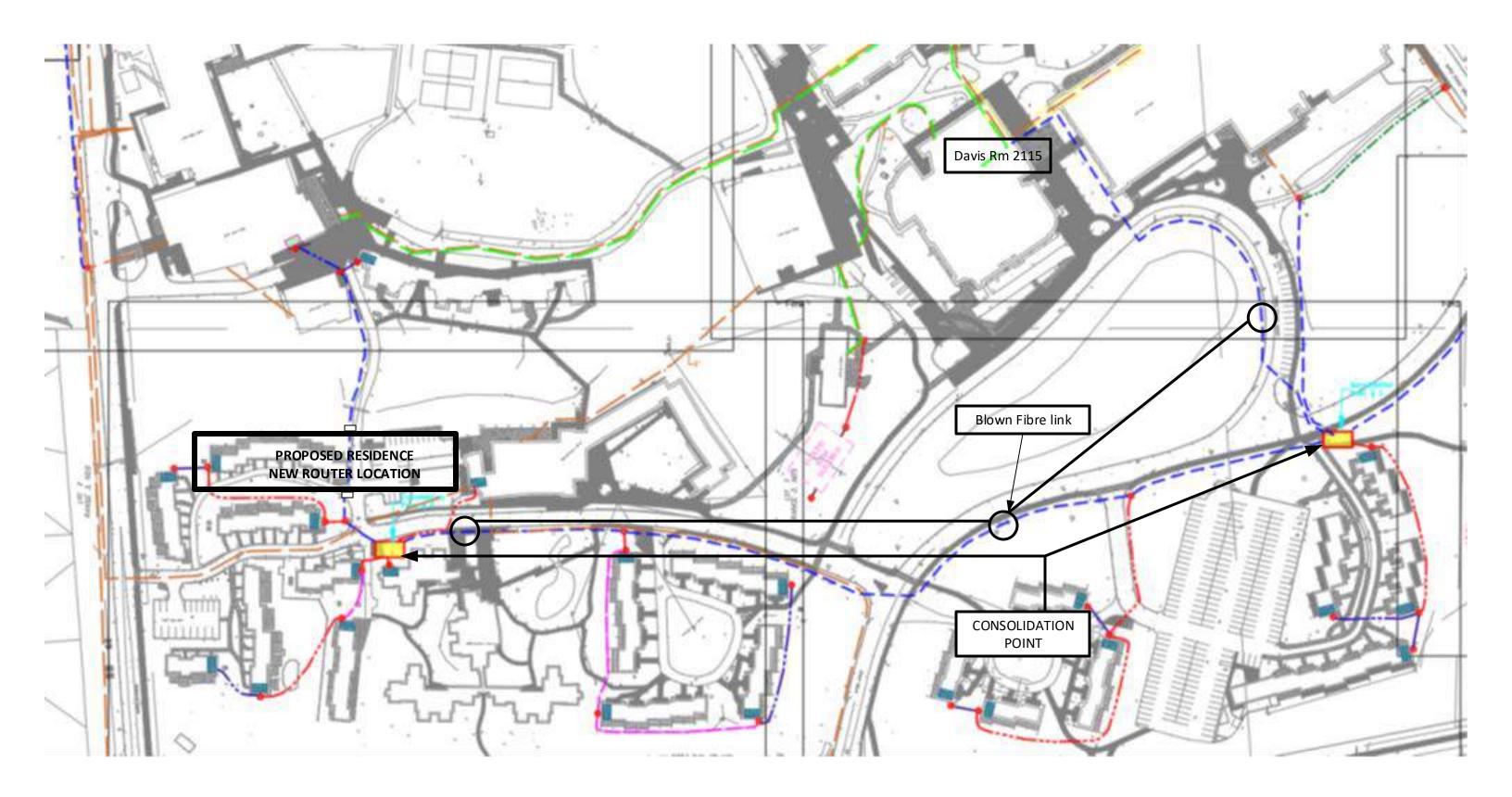




Appendix 5d Local Fibre Considerations







Appendix 6 University of Toronto Policy Statement of Energy Efficiency PPR New Project Charter

Appendix 6a Charter

New Construction Project Charter PPR Form Input Cells								
Project Characteristics								
Project Name	UTM New Student Re	esidence (2019)						
Proposed Occupancy Date	2022-2026							
Programming Breakdown Categorize the project's programmed areas as net assignable floor area ("NASM") into the appropriate use-types, following the descriptions provided below. Apply multipliers as appropriate to reach the total anticipated gross floor area ("GSM") of the project. When all space uses have been assigned, the total NASM and GSM should align with the PPR.								
Space Use Types	NASM (m2)	Multiplier	GSM (m2)	Notes				
Residence Space - including living quarters, amenity and common spaces, laundry rooms, etc.	5,622.9	1.7	9,558.9	Residential Space; Common Rooms; Vending Machine				
Retail Space - including sales area, kitchen, dining/seating area, servery, etc.	0.0	2.0	0.0					
Athletic Space - including exercise rooms, gymnasiums, change rooms, lockers, multipurpose rooms, etc.	0.0	2.0	0.0					
Wet Laboratory Space - laboratory and lab support/storage spaces that have high ventilation exhaust requirements and high equipment power density.	0.0	2.0	0.0					
Dry Laboratory Space - laboratory and lab support/storage spaces that have high equipment power density but no ventilation exhaust requirements.	0.0	2.0	0.0					
Office Space - including staff, faculty & grad offices, and associated areas	192.0	1.7	326.4	Office and support areas: Server & Communications				
<u>Academic Space</u> - including classroom and lecture, meeting rooms, multipurpose academic	555.0	1.7	943.5	Academic and support areas; Student Space; Study Space				
spaces, etc. All Other Areas - any space not attributed above	0.0	2.0	0.0					
Total (m2)	6,369.9]	10,828.8					
Connected to District Energy?	No]						
Performance Targets								
Total Energy Use Intensity	74.7	ekWh/m2/yr						
Greenhouse Gas Intensity	4.9	kg CO2e/m2/yr						
Heating Thermal Energy Demand Intensity	30.6	kWh/m2/yr						
Cooling Thermal Energy Demand Intensity	20.3	kWh/m2/yr						
Indoor Water Use Reduction	50%							
Outdoor Water Use Reduction	60%							
On-Site Renewable Requirements	if any							
Charter Agreement								
Name	Role	Initials	Date					

Appendix 6b 100% CD Energy Report

University of Toronto Mississauga

New Residence Building

100% CD Energy Analysis Report June 7, 2023

introba.com



FORMERLY





Issue	Description	Date	Prepared By	Signed Off
1	Issued for 100% CD	2023-06-07	EC, RD, LM	EC

PROJECT NUMBER

2020.210344.000

PROJECT OFFICE

Introba 380 Wellington Street West, Toronto, ON M5V 1E3 1.416.488.4425

PROJECT CONTACT

Eric Campbell
eric.campbell@introba.com

DISCLAIMER

The information contained in this report may contain confidential or legally privileged information. It has been prepared for the sole benefit of our client and can only be relied upon only for its intended use. Integral Group do not confer or purport to confer on any third party, any benefit or any right to rely upon or use any part of this report. Copyright of this document remains with Introba.

© Introba 2023

www.introba.com

V1.1

LIMITING CONDITIONS

This report has been prepared for Montgomery Sisam Architects to provide estimated energy performance of the proposed building design for Construction Documentation stage. The analysis and the results present the estimated, annual energy use for the proposed building design. The proposed design calculations are applicable only for determining compliance with the targets set by the University of Toronto. Energy performance results are not predictions of actual energy use or costs of the proposed design after construction. Actual experience will differ from these calculations due to the variations such as occupancy, building operation and maintenance, weather, process loads estimations, and precision of the calculation tool.

Table of Contents

1	Ρ	Project Overview	2
		Project Charter	
2		Building Form	
3		nergy Model Inputs	
4		nergy Modeling Results	
5		Discussion	
	5.1	Summary of High-Performance Features	
į	5.2		
į	5.3	Laundry	4
ļ	5.4		
6	C	Conclusion	
Αr	pe	endix A – Energy Model Inputs	7



1 Project Overview

A new residence hall is being built at the University of Toronto Mississauga campus. The building with a gross floor area of about 11,300 m2 includes single and double occupancy dorm rooms, study rooms and common areas, conference rooms, a music room, and an event space.

The intent of this modelling exercise is to present the results from the energy model along with the input assumptions for the model to evaluate compliance with the University's project charter.

Energy modelling was used throughout design to study the thermal heating and cooling energy demand of the building, and the impact of various design parameters such as wall and roof insulation, window-to-wall ratios, and glazing specifications. In addition to this, the energy model was used to study different HVAC system parameters and their impact on the total energy use intensity (TEUI) and greenhouse gas intensity (GHGI) of the building.

1.1 Project Charter

The energy performance thresholds set by the university for this building typology and configuration are as follows:

- Total Energy Use Intensity (TEUI): 80.5 kWh/m²/yr
- Greenhouse Gas emissions Intensity (GHGI): 4.9 kgCO_{2e}/m²/yr
- Heating Thermal Energy Demand Intensity (H-TEDI): 30.6 kWh/m²/yr
- Cooling Thermal Energy Demand Intensity (C-TEDI): 20.3 kWh/m²/yr

2 Building Form

For reference purposes, a 3D rendering of the building in the eQuest 3.65 software is shown in the figure below. The grey portions depict exterior walls, the blue portions depict exterior glazing.




Figure-2.1: 3D Rendering of Energy Model



3 Energy Model Inputs

The inputs of the energy model are drawn from the 75% mechanical, electrical, and architectural drawing sets. The detailed list of these inputs is presented in the appendix.

4 Energy Modeling Results

Figure 1 below shows an energy end-use breakdown for the building. Energy in this case has been calculated for the proposed design using as-designed envelope parameters, lighting values, and HVAC systems. The primary energy use metrics for this design case are as follows:

TEUI: 80.6 kWh/m²/yr
 GHGI: 3.2 kgCO₂e/m²/yr

• H-TEDI: 35.8 kWh/m²/yr

• C-TEDI: 18.5 kWh/m²/yr

These results are based on 100% occupancy from January to April and September to December, with 67% occupancy during the summer (double rooms to be used as single rooms). Energy use is very sensitive to the building's usage patterns, the design team is encouraged to review the energy model input assumptions outlined in Appendix A.

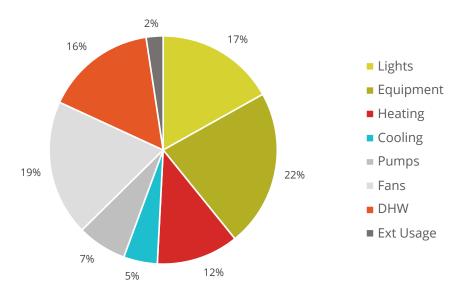


Figure-4.1: Annual building TEUI by end use

Figure-5.1 depicts the primary drivers of energy use in the building. Of the total EUI of 81 kWh/m²/yr, about 36% is attributable to HVAC energy (heating, cooling, fan energy), 16% is attributable to service (DHW) water heating energy, 22% to equipment energy, and 17% to lighting energy.



5 Discussion

The energy model demonstrates that the building is performing very well overall, although it is meeting the project charter on only the GHGI and C-TEDI metrics. The TEUI performance is marginally high, but on the H-TEDI metric the proposed building exceeds the charter by about 17%. Below is a summary of why the building performance is high and additional details on areas where it falls short of the charter targets.

5.1 Summary of High-Performance Features

The low energy use intensity is primarily a result of aggressive targets for lighting energy, heating energy, cooling energy, and domestic hot water. The following building features contribute to the project's current modelled energy performance:

- 1. High performance triple pane glazing with thermally broken frames
- 2. Optimized shading across the entire façade and building massing with long side facing south
- 3. High performance walls with an assembly performance of R-14 effective
- 4. High performance lighting design (space-by-space lighting power densities 20% lower than those prescribed by ASHRAE 90.1-2013 for all spaces except bedrooms)
- 5. Advanced occupancy-based lighting controls, daylight dimming, and demand control ventilation in common spaces
- 6. Decoupled systems to address ventilation and zone sensible loads more efficiently
- 7. Enthalpy recovery wheels with 85% overall effectiveness

5.2 Increase in Heating TEDI from 100% DD

While most performance metrics have stayed approximately the same since 100% DD, TEDI has increased. This is due to a few reasons:

- Detailed envelope thermal bridging was performed. These calculations showed a decrease in wall R value from R-18 to R-14.
- Average glazing U value increased from 0.23 to 0.265 using the performance of the specified aluminum frame triple glazed windows.
- Laundry was previously anticipated to make use of condensing dryers. The decision to use non-condensing dryers added a makeup air requirement and associated heating load. More details about this impact are available in section 5.3.
- Air infiltration was increased to account for leakage through the roof assembly instead of only façade. However, an improved air tightness target was added, and the impacts ended up cancelling out.

The TEDI is fundamentally still performing well for a building of a student residence typology, with a particularly high density of occupants, and with a shallow floorplate with only exterior occupied/living zones. See section 5.4 for more information.



5.3 Laundry

Since laundry loads (electrical load, service hot water, and subsequent makeup air conditioning) have no bearing on building envelope design, the heating required for makeup air could be considered as a process load. If laundry were to be treated as such and excluded from the proposed design calculation, the primary energy use metrics are as follows:

TEUI: 75.2 kWh/m²/yr
 GHGI: 3.0 kgCO₂e/m²/yr
 H-TEDI: 34.5 kWh/m²/yr
 C-TEDI: 18.4 kWh/m²/yr

Excluding laundry does not fundamentally alter the performance of the building in terms of compliance with the charter metrics for H-TEDI.

5.4 Adjusted Metrics

The proposed design currently achieves the CEDI and GHGI targets set by the project charter while narrowly missing the TEDI and TEUI targets. However, the project archetype (on which the charter targets are based) and proposed building differ in that the archetype has a GFA of 10,890 m² with 174 residence beds (63 m²/bed) and the proposed building has a GFA of 11,300 m² with 400 residence beds (28 m²/bed). On a per-bed basis, the proposed building performs extremely well, as summarized in the table below.

Metric	Project Charter Archetype	Proposed Building at 100% CD	Percentage Change
Total Energy Use Intensity (TEUI) (kWh/m²/yr)	74.7 (adjusted to 80.5 at 100% DD)	80.6	+7.9%
Total Energy Use per person (kWh/bed/yr)	4,675	2,277	-51.3%
Greenhouse Gas Intensity (GHGI) (kg CO₂e/m²/yr)	4.9	3.2	-34.7%
Greenhouse Gas per person (kg CO₂e/bed/year)	307	90.4	-70.6%
Heating Thermal Energy Demand Intensity (H-TEDI) (kWh/m²/yr)	30.6	35.8	+17.0%
Heating Thermal Energy Demand per person (kWh/bed/yr)	1,915	1,011	-47.2%
Cooling Thermal Energy Demand Intensity <i>(C-TEDI)</i> (kWh/m²/yr)	20.3	18.5	-8.9%
Cooling Thermal Energy Demand per person (kWh/bed/yr)	1,271	523	-58.9%

When adjusting for the function of the building (i.e., providing healthy living spaces for students), the proposed building performs far better than the archetype in all metrics evaluated, with high level takeaways being 50% lower energy use and 70% lower emissions per bed for the proposed building. Embodied carbon has not been evaluated here, but the drastic reduction in floor area per occupant



would result in significant greenhouse gas emissions savings there as well.

6 Conclusion

The proposed UTM New Residence building has a total energy use intensity of 80.6 kWh/m²/yr, a greenhouse gas intensity of 3.1 kgCO₂e/m²/yr, a heating thermal energy demand intensity of 35.8 kWh/m²/yr, and a cooling thermal demand intensity of 18.5 kWh/m²/yr. While the TEUI and H-TEDI do not meet the thresholds set by the University of Toronto Project Charter, the building has a much higher occupant density and therefore increased ventilation requirements compared to the archetype on which the standards were based. On a per-bed basis, the proposed building has 50% lower energy and 70% lower greenhouse gas emissions compared to the archetype, representing a more efficient use of resources.



Appendix A – Energy Model Inputs

The table below provides a summary of the building characteristics for the proposed design that are used as key input parameters for the energy model.

GENERAL PARAMETERS

Location	Mississauga, ON; Canada
Building Type	Residential Dorm Common Rooms Community Spaces
Conditioned Area	11,300 m ²
Modelling Software	eQuest v3.65 DOE 2.3

ENVELOPE PARAMETERS

	Proposed Design
Exterior Walls	Assembly U: 0.071 Btu/h- ft²-°F [R-14] ¹
Roof Construction	Assembly U:0.025 Btu/h- ft²-°F [R-40]
Windows	Assembly U:0.20-0.28 Btu/h- ft²-°F; ² SHGC: 0.275
Window to Wall Ratio	South-facing: 31%; Southwest-facing: 36%; North-facing: 35%; Northeast-facing: 26%
Slab-on-grade	Vertical exterior R-10 insulation at the perimeter going 4 ft deep
Infiltration Rates	1.0 L/s-m ² at 75Pa i.e. 0.034 cfm/ ft ² -above grade envelope area at ambient condition

¹ R-30 nominal insulation reduced to R-14 effective after accounting for thermal bridges per NECB 2017. Value provided by envelope consultant.

SPACE LOAD PARAMETERS

Space Type	Baseline Lighting	Proposed Lighting	Equipment	Occupants ²	Outside Air
Bedroom	0.36 W/ft ²	0.36 W/ft ²	0.5 W/ ft ²	150 ft ² /pp	18-25 cfm/room
Study Room ¹	1.23 W/ft ²	0.98 W/ft ²	0.5 W/ ft ²	150 ft ² /pp	7.1 cfm/pp + 0.086 cfm/ft ²
Commons ¹	0.92 W/ft ²	0.74 W/ft ²	0.5 W/ft ²	75 ft²/pp	7.1 cfm/pp + 0.086 cfm/ft ²
Conference Room ¹	1.23 W/ft ²	0.98 W/ft ²	0.5 W/ft ²	25 ft²/pp	7.1 cfm/pp + 0.086 cfm/ft ²
Event Space ¹	1.23 W/ft ²	0.98 W/ft ²	0.5 W/ft ²	45 ft²/pp	14.3 cfm/pp + 0.086 cfm/ft ²
Circulation ¹	0.69 W/ft ²	0.55 W/ft ²	-	500 ft ² /pp	0.086 cfm/ft ²
Restrooms	1.21 W/ft ²	0.97 W/ft ²	-	-	0.286 cfm/ft ²
Laundry ¹	0.60 W/ft ²	0.48 W/ft ²	5.0 W/ft ²	215 ft ² /pp	6.3 cfm/pp + 0.150 cfm/ft ²
Music ¹	1.23 W/ft ²	0.99 W/ft ²	0.5 W/ft ²	150 ft²/pp	6.3 cfm/pp + 0.086 cfm/ft ²
Kitchen ¹	0.92 W/ft ²	0.74 W/ft ²	1.5 W/ft ²	75 ft²/pp	10.7 cfm/pp + 0.257 cfm/ft ² 0.43 cfm/ft ² KX
Elec/Mech ¹	0.42 W/ft ²	0.42 W/ft ²	-	-	-
Storage ¹	0.63 W/ft ²	0.50 W/ft ²	0.1 W/ft ²	500 ft ² /pp	0.171 cfm/ft ²
IT ¹	0.42 W/ft ²	0.42 W/ft ²	3.0 W/ft ²	-	-

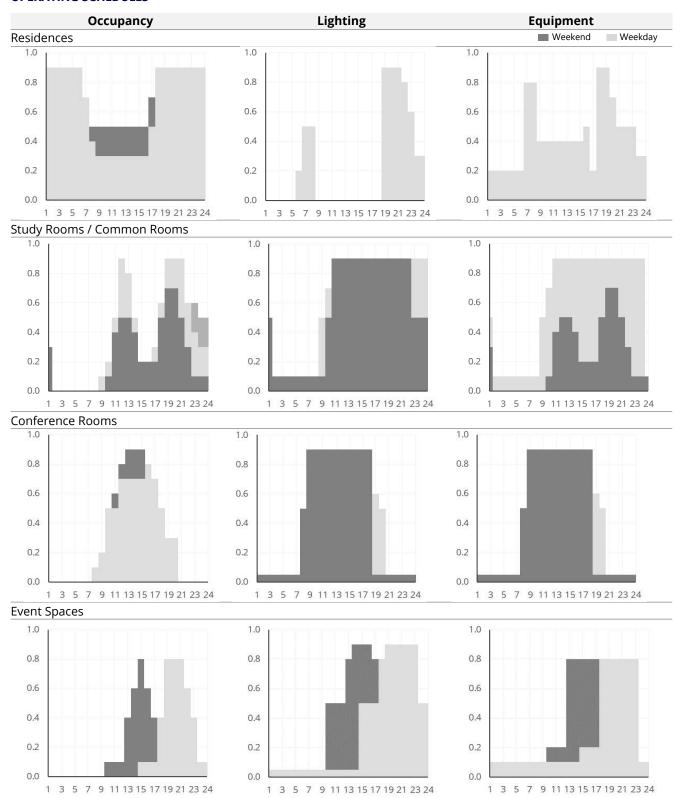
¹ Ventilation rates based on ASHRAE 62.1-2013 and a ventilation effectiveness of 70% per mechanical design

²Occupancy assumed to drop to 65% during the summer (double occupancy rooms used as single rooms)



² Triple pane glazing performance as per email conversation with MSA dated April 4, 2022.

OPERATING SCHEDULES ¹



¹ Occupancy assumed to drop to 65% during the summer - May to August (double occupancy rooms used as single rooms)



HVAC SYSTEM


	Fixture type Central laundry	Litres per load 53	(L) Frequency Biwe		Total Usage (L/yr) 572,000		
DITAN DEILIGITA	Residential showerhead	480	6.6	1	6,410,000		
DHW Demand	Fixture type Residential lavatory faucet	Duration (sec) 60	1.9	Uses/day 5	Total Usage (L/yr) 1,154,000		
	Eivturo typo	Duration (cos)	Flow rate (lpm)	Hees/day	Total Heaga (LAw)		
	Annual days of operation	365	1				
	Number of residents	400					
DHW Source	+ Electric boiler top-up to COP: 4.0 (annual average)	140°F/60.0°C;	_		μριο 123 F/30.0 C		
•	Chilled water pumps (build Hot water from central uti			<u> </u>	in to 122°E/50 6°C		
Pumps	Hot water pumps (building						
Heating Source	Hot water from central utility plant connected to geo-exchange wells; COP: 4.0 (annual average); 120°F/48.9°C Supply 100°F/37.8°C Return; Reset based on load						
Cooling Source	Chilled water from central utility plant connected to geo-exchange wells; COP: 4.8 (annual average); 42°F/5.6°C Supply 56°F/13.3°C Return; Reset based on load						
Outside Air Controls	Economizer: 100% OA eco Energy recovery: Enthalpy Demand controlled ventila	wheels, 81% se	nsible effectiver	ness, 66% lat	ent effectiveness;		
Outside Airflow	ERV 1-8: 19,200 cfm; ERV 9				Townstial DDT:		
	Laundry MAU: 0.33 W/cfm	1 (30% min flow,	Off when unuse	ed)			
Fan System	Air handling units: VAV, 2.5 FCUs: EC motors, 0.5" TSP		.0" TSP Return				
Supply Air Temperature	Humidifier integrated into Laundry MAU: 75°F/23.9°C	ERVs .	·		o c 1151,		
	Zone four-pipe fan coil units with EC motors for space conditioning; Makeup Air Unit for laundry with electric preheat, CHW and HW coils DOA AHUs: 65°F/18.3°C DBT reset up to 70°F/21.1°C 37-64°F/2.8-17.8°C WBT;						
System Type	Decentralized ERVs with C				all spaces;		
	Corridors: Cooling 81°F/27						
Zone Conditions	Residences: Cooling 75°F/						
	64°F/17.8°C)						

EVALUATION METRICS

GHG Emissions Factor	Electricity: 40 gCO ₂ /kWh		
-------------------------	---------------------------------------	--	--



🕼 Introba



Appendix 6c Energy Target Comparison

Project Charter

Overview

Introduction

The Project Charter has been developed to aid in the calculation of the project-specific performance targets and provide a central repository for the assumptions and design characteristics that drive the utility performance of buildings. It must be used in conjunction with the <u>University of Toronto Tri-Campus Energy Modelling & Utility Performance Standard</u>. The Project Charter serves as a reference point throughout the design process to ensure the performance goals are clearly understood by all involved parties and ultimately achieved.

Navigation

This workbook contains two versions of the Project Charter: for Renovation ("Reno") projects and for New Construction ("NC") projects, as categorized by U of T. For both of these versions, the Project Charter is comprised of three components: the PPR Form; the Design Form; and the Project Submissions Checklist. These components must be completed in accordance with the Standard, as summarized below:

Renovation Projects

Component	Worksheet	Instruction
PPR Form	"Reno-PPR"	Completed by U of T at PPR stage.
Design Form	"Reno-Design"	Completed by Project Consultant Team at Project Initiation.
Project Submissions Checklist	"Reno-Submissions	Completed by Project Consultant Team at each project stage.

New Construction Projects		
Component	Worksheet	Instruction
PPR Form	"NC-PPR"	Completed by U of T at PPR stage.
Design Form	"NC-Design"	Completed by Project Consultant Team at Project Initiation.
Prroject Submissions Checklist	"NC-Submissions Checklist"	Completed by Project Consultant Team at each project stage.

Instructions For Use

The Project Charter is completed by providing the required inputs as indicated by the visual cues defined below.

Input Cell
Input Cell
Sample Drop Down
Calculated Cell
Greyed Out Cell

Instruction

Cells that require input by U of T are identified in blue.

Cells that require input by Project Consultant Teams are identified in green.

Some input cells have drop down menus.

Calculated values are displayed in white cells with borders.

Cells that are not applicable to the current project are greyed out.

Possible Error Types

Missing a required input

** No Target Year

This type of error is resolved by finding and completing the input that was missed.

Calculation error

** Too Much Wet Lab

This error indicates the area inputs used to generate performance targets fall outside the expected bounds. It should be resolved in communication with U of T Facilities & Services.

Description Brain of Charter			land Calla	1
Renovation Project Charter PPR Form			Input Cells	
Project Characteristics				
Project Name				
Proposed Occupancy Date	Choose Target Year	Ī		
Programming Breakdown		•		
In the table below, categorize the project's prograprovided. Apply multipliers as appropriate to react total NASM and GSM should align with the PPR.				
Space Use Types	NASM (m2)	Multiplier	GSM (m2)	Notes
Residence Space - including living quarters, amenity and common spaces, laundry rooms, etc.	0.0	2.0	0.0	
Retail Space - including sales area, kitchen,	0.0	2.0	0.0	
dining/seating area, servery, etc. Athletic Space - including exercise rooms,	0.0	2.0	0.0	
gymnasiums, change rooms, lockers, multi- purpose rooms, etc.				
<u>Wet Laboratory Space</u> - laboratory and lab support/storage spaces that have high ventilation exhaust requirements and high equipment power	0.0	2.0	0.0	
density.				
<u>Dry Laboratory Space</u> - laboratory and lab support/storage spaces that have high equipment power density but no ventilation	0.0	2.0	0.0	
exhaust requirements. Office Space - including staff, faculty & grad offices, and associated areas	8,700.0	1.84	16,008.0	
Academic Space - including classroom and lecture, meeting rooms, multipurpose academic spaces, etc.	0.0	2.0	0.0	
All Other Areas - any space not attributed above	0.0	2.0	0.0	
Total (m2)	8,700.0]	16,008.0	
Baseline Energy Performance				
Calculate the building's baseline energy performa data available, making sure that usage from all fu				
Fuel Type	Annual Usage			Notes
Electricity	2,359,579.2	ekWh		
Natural Gas	0.0	ekWh		
District Heating	3,105,552.0	ekWh		
District Cooling Other Fuel	0.0	ekWh ekWh		
		1		F : (: TFIN INVIOLATION
Total Baseline Energy Usage	5,465,131.2	ekWh	341.4	Existing TEUI, ekWh/GSM
Performance Targets The scope of the renovation project (major or min energy use of the building?	or) is assigned by Facili	ties & Services, and is	based on the question:	will the project meaningfully impact the
Scope of Renovation	Major Renovation	I		
Performance Targets for Minor Renovation Meet the mandatory and prescriptive provisions o ANSI/ASHRAE/IES 90.1 for all improvements.	f SB-10 Division 3 Chap	oter 2 "Additional Requi	rements to 2013	
Refer to Reno-Design tab for additional prescripti	ve requirements.			
Performance Targets for Major Renovation Renovation Category	Interior	HVAC	Envelope	
Select all that apply	Yes	Yes	Yes	
% Energy Use Reduction	** No Target Year			
Target Energy Usage	** No Target Year	ekWh		
Indoor Water Use Reduction	50%]		
Outdoor Water Use Reduction	60%]		
On-Site Renewable Requirements	5%	<u> </u>		<u> </u>
Charter Agreement				
Name	Role	Initials	Date	

Renovation Project Charter Design Form			Input Cells	
Project Name				
Proposed Occupancy Date				
Renovation Scope		<u> </u> 		
·				
Baseline Energy Usage		ekWh		
Performance Targets				
Prescriptive Requirements - Minor Renovation	<u>1S</u>			
Requirement			Applicable?	Notes
Meet the mandatory and prescriptive provisions o Requirements to 2013 ANSI/ASHRAE/IES 90.1 for Provide a separate control zone for each solar ex	or all improvements. posure and interior spa	ace. Provide	Yes	
controls capable of sensing space conditions and response to space demand for all private offices a conference rooms, classrooms).	~	,		
Reduce the connected interior lighting power den- by SB-10 Division 3 Chapter 2 as calculated using	, ,			
Install daylight-responsive controls in all regularly ft) of windows and under skylights for at least 25% controls must switch or dim electric lights in respo	6 of the connected ligh	ting load. Daylight		
Install occupancy sensors for at least 75% of the	connected lighting load	d.		
Install Energy Star appliances, office equipment, service equipment for 100% of equipment and ap		ercial food		
Comply with the requirements of SB-10 Division 3	Chapter 2 for the per			
exterior building envelope components impacted Comply with the requirements of SB-10 Division 3 HVAC components impacted by the renovation process.	Chapter 2 for the per			
Reduce indoor water use by 50% below the LEED		nsumption.		
Reduce outdoor water use by 50% below the LEE	ED version 4 baseline of	consumption.		
Performance Targets - Major Renovations				
	Interior Systems	HVAC Systems	Envelope	Renovation GSM
Applicable Renovation Categories	Yes	Yes	Yes	16,008.0
Target % Energy Use Reduction	** No Target Year	Ī	341.4	Existing TEUI, ekWh/GSM
Target Energy Use	** No Target Year	ekWh	#VALUE!	New TEUI, ekwh/GSM
Indoor Water Use Reduction	50%	_		
Outdoor Water Use Reduction On-Site Renewable Requirements	60%	-	#VALUE!	Estimated solar, kWh/yr
	370	1	#VALUE:	Estimated Solar, KWII/yi
Proposed Calculation Methodology				
Charter Agreement	J			
<u>Charter Agreement</u>				
The project characteristics and performance target undersigned. Any changes to the project scope w				
U of T Implementation Committee	Name	Initials		
Project Manager				
Facilities & Services				
Design Consultants Team	Name	Firm	Initials	
Architect Energy Consultant				
Mechanical Engineer				
Electrical Engineer				
Landscape Consultant				

Date of Agreement	

Renovation Project Cha Project Submissions Checklist	rter						Input Cells
To be completed at each design sta	ge.						
Project Name]		
		PPR	Project Initializaton	SD	DD	CD	Occupancy
Date							
Documentation Submitted (Y/N)							
Project Charter							
Utilities Performance Report							
Water Efficiency Worksheets							
Summary of Changes							
Equipment Cut Sheets							
Performance	Unit						
Target % Energy Use Reduction	%	** No Target Year	** No Target Year				
Target Energy Usage	ekWh	** No Target Year	** No Target Year				
Indoor water reduction (%)	%	50%	50%				
Outdoor water reduction (%)	%	60%	60%				
Renewable Energy	%	0.1	5%				

New Construction Project Charter

Input Cells

1084

New Construction Project Charte Design Form	r		Input Cells	
Project Name	UTM New Student Re	esidence (2019)		Ī
Proposed Occupancy Date	2022-2026]		I
Performance Targets		_		
Connected to District Energy?	No	Ī		
Total Energy Use Intensity	74.7	ekWh/m2/yr		
Greenhouse Gas Intensity	4.9	kg CO2e/m2/yr		
Heating Thermal Energy Demand Intensity	30.6	kWh/m2/yr		
Cooling Thermal Energy Demand Intensity	20.3	kWh/m2/yr		
Indoor Water Use Reduction	50%			
Outdoor Water Use Reduction	60%	†		
On-Site Renewable Requirements	if any	†		
Project Characteristics	ii diiy	1		
	Manday Friday	Cotumdou	Complete	Natas
Weekly Operating Schedule	Monday - Friday	Saturday	Sunday	Notes
Hours per Day		10	10	<u> </u>
Annual Scheduled Closures	32	4.		
Total Annual Hours of Operation	11 6	hours	5.1.0	
Interior Design Conditions	Heating	Cooling	Relative	
	(°C)	(°C)	Humidity	
Lab Characteristics (if applicable)				
Lab Ventilation Requirement	6	Air Changes per I	Day	
Anticipated Lab Equipment		W/m2	Бау	
	10	1 44/1112		
Energy Model Details				
Energy Modelling Software				
Weather File	Choose File			
Target Air Leakage Rate		L/s-m2 of above-o		
		window areas at 5	5 Pa	
Charter Agreement				
The project characteristics and performance targe scope will require review and revision of this Char		ject Charter are co	onfirmed by the un	dersigned. Any changes to the project
U of T Implementation Committee	Name	Initials		
Project Manager				
Facilities & Services				
Design Consultants Team	Name	Firm	- Initials	
_				
Architect		+		
	·			
Energy Consultant				
Energy Consultant Mechanical Engineer				
Energy Consultant Mechanical Engineer Electrical Engineer				
Energy Consultant Mechanical Engineer		ī		

New Construction Project CharterProject Submissions Checklist To be completed at each design stage.

Input Cells

Occupancy

CD

Project Name

UTM New Student Residence (2019)

PPR

Project

Initializaton

Date Documentation Submitted (Y/N)

Project Charter
Energy Simulation Files
Energy Performance Report
Water Efficiency Worksheets
Summary of Changes

Equipment Cut Sheets

Air Leakage Test Report

		Attached		
		Attached	Attached	
				_

DD

SD

Performance	Unit
TEUI	ekWh/m2
GHGI	kg CO2e/mi
TEDI-heating	kWh/m2
TEDI-cooling	kWh/m2
Indoor water reduction	%
Outdoor water reduction	%
Renewable Energy	%

2	74.7	74.7	90.6	80.5	80.6	
m2	4.9	4.9	3.9	3.5	3.2	
2	30.6	30.6	26.5	28.5	35.8	
2	20.3	20.3	26.9	20.3	18.5	
	50%	50%	TBC	45%		
	60%	60%				
	if any	if any	TBC	TBC		

Optional Project Specific Factors

TO BE USED BY PPR TEAM FOR UNIQUE PROJECT SPECIFIC DESIGNS. MUST BE APPROVED. Examples are for density greater than COU factors

Metric	Unit	Adjustment Factor
Energy Use Intensity - DES	kWh/m2	1
Energy Use Intensity - Non-DES	kWh/m2	1
GHG Intensity - DES	kg CO2e/m2	1
GHG Intensity - Non-DES	kg CO2e/m2	1
TEDI-Heating	kWh/m2	1
TEDI-Cooling	kWh/m2	1
Retrofit - Interior		1
Retrofit - HVAC		1
Retrofit - Envelope		1

2020-2022 Targets Baseline Targets

2020-2022 Targets

		Admin/Academic	Admin/Academic					
Metric	Unit	(Academic)	(Office)	Wet Lab	Dry Lab	Retail	Residence	Athletic
Energy Use Intensity - DES	kWh/m2	105	105	510	230	130	105	112
Energy Use Intensity - Non-DES	kWh/m2	80	80	430	210	105	80	85
GHG Intensity - DES	kg CO2e/m2	15	15	50	16	16	15	16
GHG Intensity - Non-DES	kg CO2e/m2	6	6	30	11	11	6	6
TEDI-Heating	kWh/m2	40	40	100	20	25	30	40
TEDI-Cooling	kWh/m2	25	25	100	110	25	20	35
Retrofit - Interior		6%	6%	2%	5%	11%	12%	9%
Retrofit - HVAC		30%	30%	36%	26%	26%	17%	27%
Retrofit - Envelope		20%	20%	3%	5%	2%	17%	16%

DES-Connected				EUI	G	HGI	TEDI-I	neating	TEDI-cooling	
Space Use	Real m2	Archetype m2	Target	Energy (kWh)	Target	Emissions (kg CO2e)	Target	Demand (kWh)	Target	Demand (kWh)
Wet Lab	0.0	0.0	510	0.0	50	0.0	100	0.0	100	0.0
Dry Lab	0.0	0.0	230	0.0	16	0.0	20	0.0	110	0.0
Residence	9,558.9	9,558.9	105	1,003,687.7	15	143,384.0	30	286,767.9	20	191,178.6
Retail	0.0	0.0	130	0.0	16	0.0	25	0.0	25	0.0
Athletic	0.0	0.0	112	0.0	16	0.0	40	0.0	35	0.0
Office	326.4	326.4	105	34,272.0	15	4,896.0	40	13,056.0	25	8,160.0
Academic+Other&LabMultiplier	326.4	below								
Total	10,211.7	9,885.3	•	1,037,959.7		148,280.0		299,823.9		199,338.6
Adjusted Academic+Other		326.4	105	34,272.0	15	4,896.0	40	13,056.0	25	8,160.0
Weighted Targets			EUI (ekWh/m2)	105.0	GHGI (kg CO2e/m2)	15.0	TEDI (kWh/m2)	30.6	TEDI (kWh/m2)	20.3

Non-DES Connected			EUI		0	GHGI		TEDI		TEDI	
Space Use	Real m2	Archetype m2	Target	Energy (kWh)	Target	Emissions (kg CO2e)	Target	Demand (kWh)	Target	Demand (kWh)	
Wet Lab	0.0	0.0	430	0.0	30	0.0	100	0.0	100	0.0	
Dry Lab	0.0	0.0	210	0.0	11	0.0	20	0.0	110	0.0	
Residence	9,558.9	9,558.9	80	764,714.4	6	57,353.6	30	286,767.9	20	191,178.6	
Retail	0.0	0.0	105	0.0	11	0.0	25	0.0	25	0.0	
Athletic	0.0	0.0	85	0.0	6	0.0	40	0.0	35	0.0	
Office	326.4	326.4	80	26,112.0	6	1,958.4	40	13,056.0	25	8,160.0	
Academic+Other&LabMultiplier	326.4	below									
Total	10,211.7	9,885.3		790,826.4		59,312.0		299,823.9		199,338.6	
Adjusted Academic+Other		326.4	80	26,112.0	6	1,958.4	40	13,056.0	25	8,160.0	
Weighted Targets			EUI (ekWh/m2)	80.0	GHGI (kg CO2e/m2)	6.0	TEDI (kWh/m2)	30.6	TEDI (kWh/m2)	20.3	

Renovations - 2020-2022

Existing Targets				Interior F	tenovation	HVAC Ren	ovation	Envelope	Renovation
Space Use	Real m2	Archetype m2	Energy ekWh	Target	Energy (ekWh)	Target	Energy (ekWh)	Target	Energy (ekWh)
Wet Lab	0.0	0.0	0.0	2%	0.0	36%	0.0	3%	0.0
Dry Lab	0.0	0.0	0.0	5%	0.0	26%	0.0	5%	0.0
Residence	0.0	0.0	0.0	12%	0.0	17%	0.0	17%	0.0
Retail	0.0	0.0	0.0	11%	0.0	26%	0.0	2%	0.0
Athletic	0.0	0.0	0.0	9%	0.0	27%	0.0	16%	0.0
Office	16,008.0	16,008.0	5,465,131.2	6%	5,137,223.3	30%	3,825,591.8	20%	4,372,105.0
Academic+Other&LabMultiplier	0.0	below							
Total	16,008.0	16,008.0	5,465,131.2		5,137,223.3		3,825,591.8		4,372,105.0
Adjusted Academic+Other		0.0	0.0	6%	0.0	30%	0.0	20%	0.0
Weighted Targets		Baseline Usage:	5,465,131.2	Energy (ekWh)	327,907.9	Energy (ekWh)	1,639,539.4	Energy (ekWh)	1,093,026.2
-			•	% Reduction	6.0%	% Reduction	30.0%	% Reduction	20.0%

2022-2026 Targets 10% Reduction vs 2020/22

2022-2026 Targets

Metric	Unit	Admin/Academic (Academic)	Admin/Academic (Office)	Wet Lab	Dry Lab	Retail	Residence	Athletic
Energy Use Intensity - DES	kWh/m2	95	95	459	207	117	95	101
Energy Use Intensity - Non-DES	kWh/m2	72	72	387	189	95	72	77
GHG Intensity - DES	kg CO2e/m2	14	14	45	14	14	14	14
GHG Intensity - Non-DES	kg CO2e/m2	5	5	27	10	10	5	5
TEDI-Heating	kWh/m2	37	37	95	20	24	28	38
TEDI-Cooling	kWh/m2	23	23	95	104	24	19	33
Retrofit - Interior		6%	6%	2%	5%	11%	12%	9%
Retrofit - HVAC		30%	30%	36%	26%	26%	17%	27%
Retrofit - Envelope		20%	20%	3%	5%	2%	17%	16%

DES-Connected	DES-Connected			EUI GHO		HGI	GI TEDI-heating			TEDI-cooling	
Space Use	Real m2	Archetype m2	Target	Energy (kWh)	Target	Emissions (kg CO2e)	Target	Demand (kWh)	Target	Demand (kWh)	
Wet Lab	0.0	0.0	459	0.0	45	0.0	95	0.0	95	0.0	
Dry Lab	0.0	0.0	207	0.0	14	0.0	20	0.0	104	0.0	
Residence	9,558.9	9,558.9	95	908,098.4	14	133,825.0	28	267,650.0	19	181,619.7	
Retail	0.0	0.0	117	0.0	14	0.0	24	0.0	24	0.0	
Athletic	0.0	0.0	101	0.0	14	0.0	38	0.0	33	0.0	
Office	326.4	326.4	95	31,008.0	14	4,569.6	37	12,076.8	23	7,507.2	
Academic+Other&LabMultiplier	326.4	below									
Total	10,211.7	9,885.3		939,106.4		138,394.6		279,726.8		189,126.9	
Adjusted Academic+Other		326.4	95	31,008.0	14	4,569.6	37	12,076.8	23	7,507.2	
Weighted Targets			EUI (ekWh/m2)	95.0	GHGI (kg CO2e/m2)	14.0	TEDI (kWh/m2)	28.6	TEDI (kWh/m2)	19.3	

Non-DES Connected			EUI		G	HGI	TE	DI	TE	DI
Space Use	ce Use Real m2 Archetype m2		Target	Energy (kWh)	Target	Emissions (kg CO2e)	Target	Demand (kWh)	Target	Demand (kWh)
Wet Lab	0.0	0.0	387	0.0	27	0.0	95	0.0	95	0.0
Dry Lab	0.0	0.0	189	0.0	10	0.0	20	0.0	104	0.0
Residence	9,558.9	9,558.9	72	688,243.0	5	47,794.7	28	267,650.0	19	181,619.7
Retail	0.0	0.0	95	0.0	10	0.0	24	0.0	24	0.0
Athletic	0.0	0.0	77	0.0	5	0.0	38	0.0	33	0.0
Office	326.4	326.4	72	23,500.8	5	1,632.0	37	12,076.8	23	7,507.2
Academic+Other&LabMultiplier	326.4	below								
Total	10,211.7	9,885.3		711,743.8		49,426.7		279,726.8		189,126.9
Adjusted Academic+Other		326.4	72	23,500.8	5	1,632.0	37	12,076.8	23	7,507.2
Weighted Targets			EUI (ekWh/m2)	72.0	GHGI (kg CO2e/m2)	5.0	TEDI (kWh/m2)	28.6	TEDI (kWh/m2)	19.3

Renovations - 2022-2026

Existing Targets		Interior	Renovation	HVAC Renovation Envelope Renov			e Renovation		
Space Use	Real m2	Archetype m2	Energy ekWh	Target	Energy (ekWh)	Target	Energy (ekWh)	Target	Energy (ekWh)
Wet Lab	0.0	0.0	0.0	2%	0.0	36%	0.0	3%	0.0
Dry Lab	0.0	0.0	0.0	5%	0.0	26%	0.0	5%	0.0
Residence	0.0	0.0	0.0	12%	0.0	17%	0.0	17%	0.0

Retail	0.0	0.0	0.0	11%	0.0	26%	0.0	2%	0.0
Athletic	0.0	0.0	0.0	9%	0.0	27%	0.0	16%	0.0
Office	16,008.0	16,008.0	5,465,131.2	6%	5,137,223.3	30%	3,825,591.8	20%	4,372,105.0
Academic+Other&LabMultiplier	0.0	below							
Total	16,008.0	16,008.0	5,465,131.2		5,137,223.3		3,825,591.8		4,372,105.0
Adjusted Academic+Other		0.0	0.0	6%	0.0	30%	0.0	20%	0.0
Weighted Targets		Baseline Usage:	5,465,131.2	Energy (ekWh)	327,907.9	Energy (ekWh)	1,639,539.4	Energy (ekWh)	1,093,026.2
•				% Reduction	6.0%	% Reduction	30.0%	% Reduction	20.0%

2026-2030 Targets **20%** Reduction below 2022/26, rounded 2026-2030 Targets

		Admin/Academic	Admin/Academic					
Metric	Unit	(Academic)	(Office)	Wet Lab	Dry Lab	Retail	Residence	Athletic
Energy Use Intensity - DES	kWh/m2	76	76	367	166	94	76	81
Energy Use Intensity - Non-DES	kWh/m2	58	58	310	151	76	58	62
GHG Intensity - DES	kg CO2e/m2	11	11	36	11	11	11	11
GHG Intensity - Non-DES	kg CO2e/m2	4	4	22	8	8	4	4
TEDI-Heating	kWh/m2	30	30	76	16	19	22	30
TEDI-Cooling	kWh/m2	18.4	18	76	83	19	15	26
Retrofit - Interior		8%	8%	3%	6%	14%	15%	11%
Retrofit - HVAC		38%	38%	45%	33%	33%	21%	34%
Retrofit - Envelope		25%	25%	4%	6%	3%	21%	20%

DES-Connected			E	UI	GHGI		TEDI-heating		TEDI-cooling	
Space Use	Real m2	Archetype m2	Target	Energy (kWh)	Target	Emissions (kg CO2e)	Target	Demand (kWh)	Target	Demand (kWh)
Wet Lab	0.0	0.0	367	0.0	36	0.0	76	0.0	76	0.0
Dry Lab	0.0	0.0	166	0.0	11	0.0	16	0.0	83.2	0.0
Residence	9,558.9	9,558.9	76	726,478.7	11	105,148.2	22.4	214,120.0	15.2	145,295.7
Retail	0.0	0.0	94	0.0	11	0.0	19.2	0.0	19.2	0.0
Athletic	0.0	0.0	81	0.0	11	0.0	30.4	0.0	26.4	0.0
Office	326.4	326.4	76	24,806.4	11	3,590.4	29.6	9,661.4	18.4	6,005.8
Academic+Other&LabMultiplier	326.4	below								
Total	10,211.7	9,885.3		751,285.1		108,738.6		223,781.5		151,301.5
Adjusted Academic+Other		326.4	76	24,806.4	11	3,590.4	29.6	9,661.4	18.4	6,005.8
Weighted Targets			EUI (ekWh/m2)	76.0	GHGI (kg CO2e/m2)	11.0	TEDI (kWh/m2)	22.9	TEDI (kWh/m2)	15.4

Non-DES Connected	Non-DES Connected			UI	G	GHGI TEDI		TEDI		
Space Use	Real m2	Archetype m2	Target	Energy (kWh)	Target	Emissions (kg CO2e)	Target	Demand (kWh)	Target	Demand (kWh)
Wet Lab	0.0	0.0	310	0.0	22	0.0	76	0.0	76	0.0
Dry Lab	0.0	0.0	151	0.0	8	0.0	16	0.0	83.2	0.0
Residence	9,558.9	9,558.9	58	554,417.9	4	38,235.7	22.4	214,120.0	15.2	145,295.7
Retail	0.0	0.0	76	0.0	8	0.0	19.2	0.0	19.2	0.0
Athletic	0.0	0.0	62	0.0	4	0.0	30.4	0.0	26.4	0.0
Office	326.4	326.4	58	18,931.2	4	1,305.6	29.6	9,661.4	18.4	6,005.8
Academic+Other&LabMultiplier	326.4	below								
Total	10,211.7	9,885.3		573,349.1		39,541.3		223,781.5		151,301.5
Adjusted Academic+Other		326.4	58	18,931.2	4	1,305.6	29.6	9,661.4	18.4	6,005.8
Weighted Targets			EUI (ekWh/m2)	58.0	GHGI (kg CO2e/m2)	4.0	TEDI (kWh/m2)	22.9	TEDI (kWh/m2)	15.4

Renovations - 2026-2030
Existing Targets
Space Use
Wet Lib
Dry Lab
Residence
Retail
Athletic
Office
Academic+Other#ALabMultiplier
Total
Adjusted Academic+Other
Weighted Targets Real m2

0.0

0.0

0.0

0.0

0.0

16,008.0

16,008.0 0.0 0.0 0.0 0.0 0.0 0.0 0.0 0.0 0.0 0.0 0.0 0.0 0.0 0.0 7arget 3% 6% 15% 14% 11% 8% 45% 33% 21% 33% 34% 34% 38% Target

4%
6%
21%
3%
20%
25% 5,027,920.7 3,388,381.3 4,098,848.4 5,027,920.7 0.0 437,210.5 8.0% 3,388,381.3 0.0 2,076,749.9 38.0% 4,098,848.4 0.0 1,366,282.8 25.0% 5,465,131.2 0.0 5,465,131.2 8% Energy (ekWh) % Reduction 38% Energy (ekWh) % Reduction 25% Energy (ekWh) % Reduction

Additional Info and Inputs for Charter

Additional Info and Inputs for Charter

	Admin/Academic	Wet Lab	Dry Lab	Retail	Residential	Athletic			
Archetype Space Breakdown Office	es 21.27%	9.82%	18.80%		2.36%	2.92%	Choose Type	Choose Yes/No	Choose Reno Scope
Classroom & Lectur	e 20.61%		9.82%		2.89%		Residence	Yes	Minor Renovation
Meetings & Multipurpos	e 4.49%	15.59%	9.39%	14.62%	10.40%	19.27%	Retail	No	Major Renovation
Kitche	n			15.97%			Athletic		
Wet La	b	32.74%					Lab	Choose File	
Wet Lab Suppo	rt	13.59%					Admin/Academic	CWEC_v_2016 Tor	onto City_6158355
Dry La	b		29.23%				Other	CWEC_v_2016 Tor	onto Intl Airport_6158731
Reta	il			9.38%			Choose Target Yea	r	
Dining Area	4.16%			33.00%			2020-2022	Choose Target Yea	ar
Residence	e				40.08%		2022-2026	2020-2026	
Exercise / Fitness Are	a					43.57%	2026-2030	2026-2030	
Corridor /Stairs /Storage /Washroom	42.40%	23.94%	26.49%	27.03%	40.88%	34.24%			
Mechanic	al 7.06%	4.33%	6.27%		3.40%		Sample Drop Down	1	
Tot	al 100.00%	100.00%	100.00%	100.00%	100.00%	100.00%	Yes		
							No		