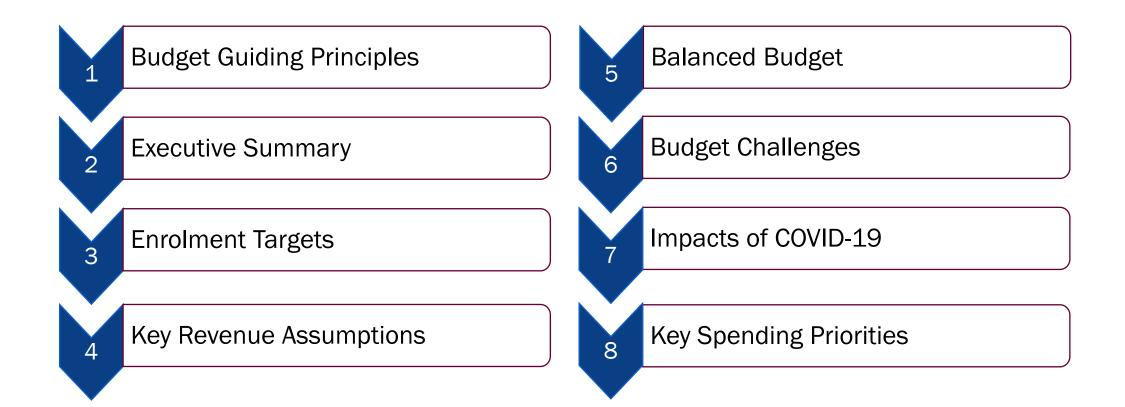
#### **Overview of UTM Campus Operating Budget for 2022-23**



#### Cycle 5

Campus Council, April 25, 2022

## **UTM Operating Budget Overview**





## **Budget Guiding Principles**

UTM's Budget:

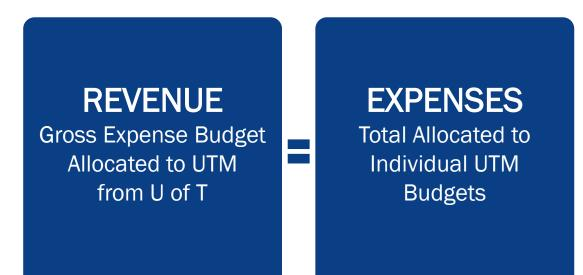
- aligns with the university's core business of teaching, learning, and research and the services and facilities required to support them
- takes into consideration activities that have revenue sources attached to it that will, in turn, help support investment in academic delivery and support services
- ensures all operating and capital spend supports the strategic framework
- ensures investments contribute to the strategic enrolment strategy
- ensures contractual obligations and legislative requirements are fulfilled



## **Executive Summary**

UTM is committed to a **Balanced Budget**, whereby Revenue = Expenses

- Gross Expense Budget the net amount UTM receives from U of T
- UTM allocates the full amount of the Gross Expense Budget but no more

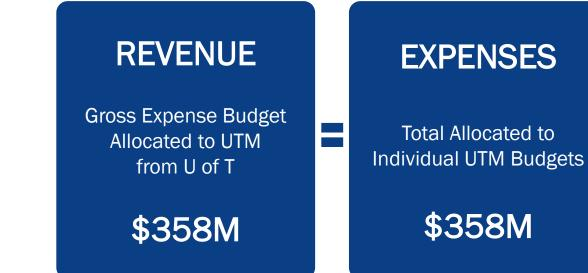




## **Executive Summary (cont'd)**

Gross Expense Budget Allocated to UTM from U o T \$358M Total UTM Initial Expense Budget \$366M

The 2022-23 Capital Plan has been reduced accordingly to balance UTM's operating budget:





## UTM Enrolment Targets 2022-23: (a) Intake

Undergraduate Intake (excluding Specials) Headcount:

- No change to intake target
- No change to domestic/international mix of intake

	2020-21	2021-22	2022-23
Domestic	2,662	2,662	2,662
International	1,180	1,180	1,180
Total			



## UTM Enrolment Targets 2022-23: (b) Total

	UTM Enrolment, Targets 2021-22		UTM Enrolment, Targets 2022-23			
	Domestic	International	Total	Domestic	International	Total
Full-time	10,169	4,162	14,331	10,089	4,494	14,583
Part-time	731	140	871	731	140	871
Total Undergraduate	10,900	4,302	15,202	10,820	4,634	
	UTM Enrolment, Targets 2021-22		UTM Enrolment, Targets 2022-23			
	Domestic	International	Total	Domestic	International	Total
Total Graduate	342	170	512	390	149	



## **Key Revenue Assumptions**

#### ENROLMENT

- 2022-23 budget assumes intake targets are met
- Summer 2021
  - Exceeded planned enrolment
- Fall 2021
  - Exceeded planned intake
  - 2021-22 retention is better than budget but worse compared to 2020-21

#### TUITION

#### **Domestic tuition**

- 2022-23 assume still frozen instead of the planned 3% increase
  - Additional \$2M reduction in 2022-23

International tuition

- 2022-23 increase of 2%
   instead of the planned 4%
   increase
  - Additional \$4.6M reduction in 2022-23

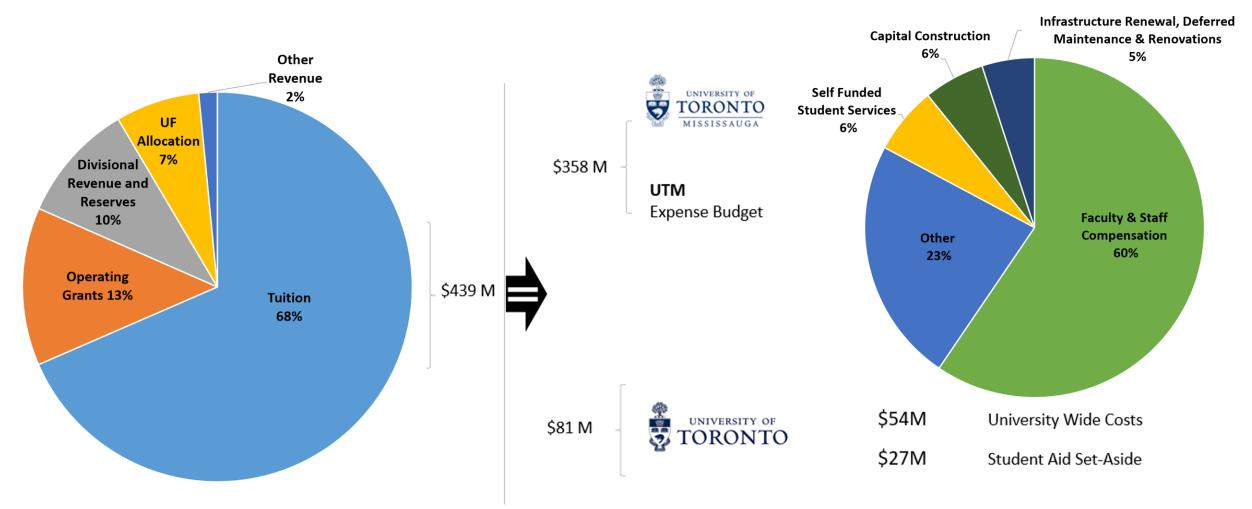
Ongoing negative impact of flat revenues for at least the next five years



#### **2022-23 Balanced Operating Budget**

#### REVENUES

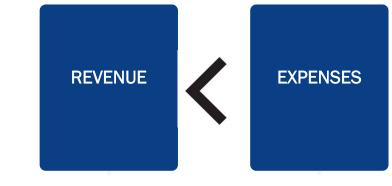
#### **EXPENDITURES**



## **Budget Challenges**

#### **Revenues:**

Enrolment growth Domestic Tuition growth International Tuition growth (net of scholarship contributions) flat flat flat



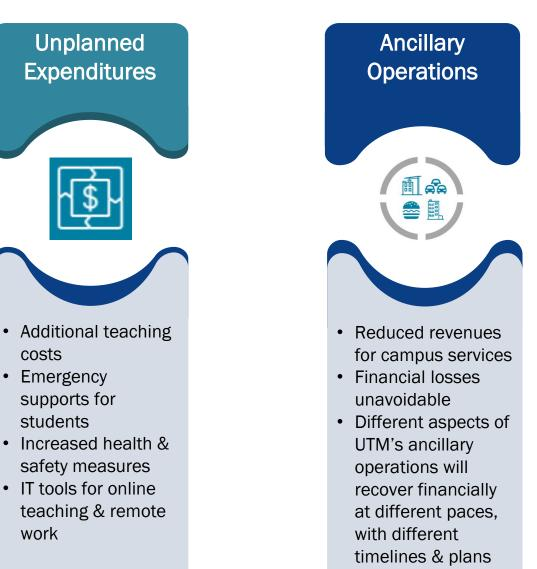
Expenses

increasing

- Many significant challenges lie ahead for following years' budgets
- Creation of UTM Budget Planning Committee to support budget development and management processes
- UTM exploring alternative approaches to address future budget challenges



#### **Impacts of COVID-19**



•



## 2022-23 Key Spending Priorities: Students

- New Intake target 2022-23 = 3,842 (same as 2021-22 and 2020-21)
- International share of intake is 30.7% of intake target
- International diversification efforts (via an International Scholarship) to temper 62% share from a single-source home country
- Continued focus on retention & student academic success
- Additional staffing for 2 Academic Advising positions; 1 Equity, Diversity, & Inclusion Strategist; 2 Campus Safety





## **International Scholarships**

- To drive diversity of recruitment/help increase the percentage of students from a variety of citizenships
- UTM contributes a percentage of our international tuition, reducing revenues:
  - 2021-22 3.0%
  - 2022-23 4.5%
  - 2023-24 6.0% (\$17M)
- Awards on entrance are \$25K or \$45K and renewable for 3 years
  - New scholarships for entering class, plus
  - Renewing those who are in their second year and qualify



#### **Investment in Faculty & Staff Complement**

#### FACULTY

- Current 2021-22 Search Schedule includes a total of 30 FTE's:
  - 12 Replacements
  - 18 Growth
- These FTE's will impact the 2022-23 Budget.
- U of T Diversity in Academic Hiring Fund & Indigenous Hiring Fund

# STAFF Future hires include: Several attached to the Academic Plan implementation Increased facilities staff to maintain the new Science Building & the F2 Site Build

- Limited administrative staff (i.e. 1 Equity, Diversity & Inclusion Strategist; 2 Campus Safety)
- Indigenous Hiring Fund



#### **UTM Mental Health & Wellness**



### **UTM Mental Health & Wellness**



#### **Accessibility Services**



16

## Space: New Buildings, Renovations, & Maintenance

#### CAPITAL

- New Science Building
- Student Services Commons
- F2 Site Build
- Central Utilities Plant
- Spigel Hall / Ancillary Kitchen Renovation
- Davis Building Teaching Lab Renovations (phase 3)
- New Residence Planning

#### INFRASTRUCTURE PLAN

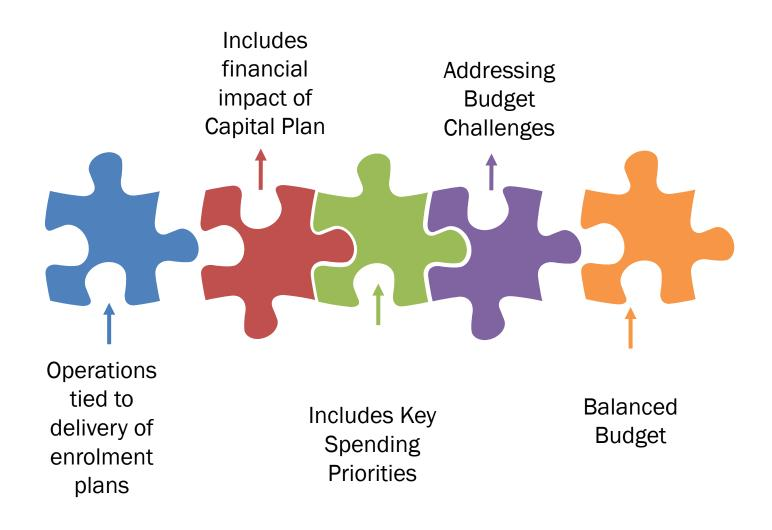
• State of Good Repair Spending

#### RENOVATIONS





#### Conclusion





## Questions

