# National Survey of Student Engagement 2017

Presentation for University Affairs Board November 19, 2018





# **About the Survey**

- Our 6<sup>th</sup> set of NSSE results 2004, 2006, 2008, 2011, 2014, 2017
- NSSE developed by a research team at Indiana University-Bloomington and launched in 2000
- Used to measure the extent to which students <u>engage</u> in effective educational practices that are empirically linked with learning as opposed to how "satisfied" they are
- 2017: 2M first-year and senior students from 722 (72 Canadian) institutions in US and Canada were invited to participate



# What is Student Engagement?

- What students <u>do</u> how they spend their time and energy, what they feel they have gained from classes and interactions with faculty, students and staff.
- What institutions <u>do</u> -- using effective educational practices to encourage students to do the right things
- Measures effective educational engagement in practices linked to learning, personal development and other designated outcomes (persistence, graduation)



# U of T respondents: 9,387 first and senior year students from

- Architecture, Landscape & Design
- Arts & Science
- Applied Science and Engineering
- Kinesiology & Physical Education

- Music
- University of Toronto Mississauga
- University of Toronto Scarborough
- Nursing (senior)\*



### **Our NSSE Comparators**

#### **U15 (Canadian Peers):**

Dalhousie, McGill,
McMaster, Queen's,
Ottawa, Université de
Montréal, Laval, Alberta,
UBC, Calgary, Manitoba,
Saskatchewan, Waterloo,
Western

#### **Ontario:**

ALL 22 universities across
 Ontario



# **Demographic Information**


|         | Canadian Citizen |     | Ethno-culturally identifies as 'White'* |     | Lives in<br>Residence |    | Lives with Parents** |     |
|---------|------------------|-----|---|-----|-----------------------|----|----------------------|-----|
|         | FY               | SR  | FY                                      | SY  | FY                    | SR | FY                   | SR  |
| UofT    | 74%              | 84% | 31%                                     | 36% | 26%                   | 5% | 71%                  | 54% |
| Ontario | 86%              | 91% | 55%                                     | 60% | 34%                   | 6% | 76%                  | 56% |
| U15     | 84%              | 89% | 61%                                     | 64% | 31%                   | 6% | n/a                  | n/a |

<sup>\*</sup>The ethno-cultural identification 'White' is a Statistics Canada category and has been included in the Canadian NSSE questions since 2008

<sup>\*\*</sup>From the respondents who indicated that they live off-campus; not all Ontario Universities asked this question




# **Engagement Indicators – Academic Challenge**



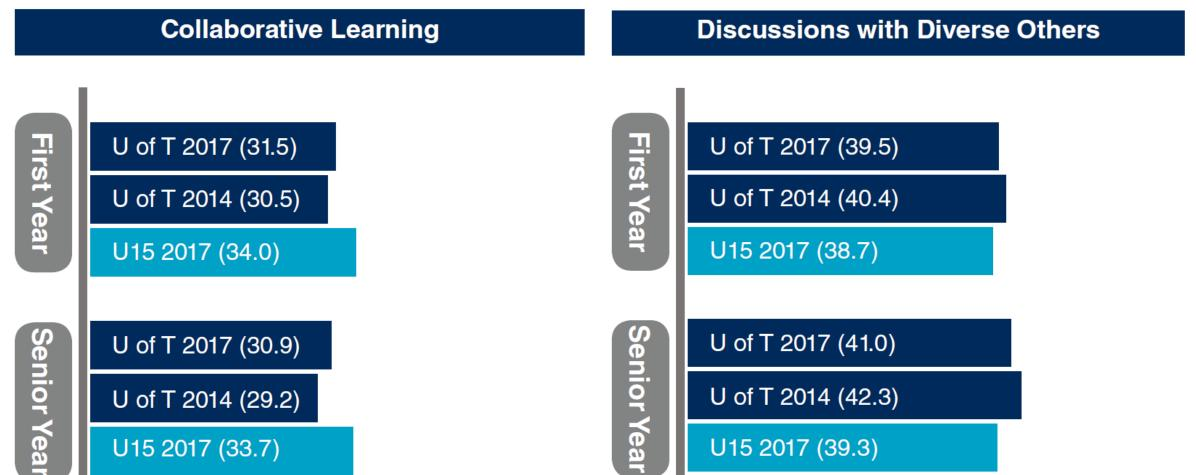


# **Engagement Indicators – Academic Challenge**






# **Engagement Indicators – Learning with Peers**



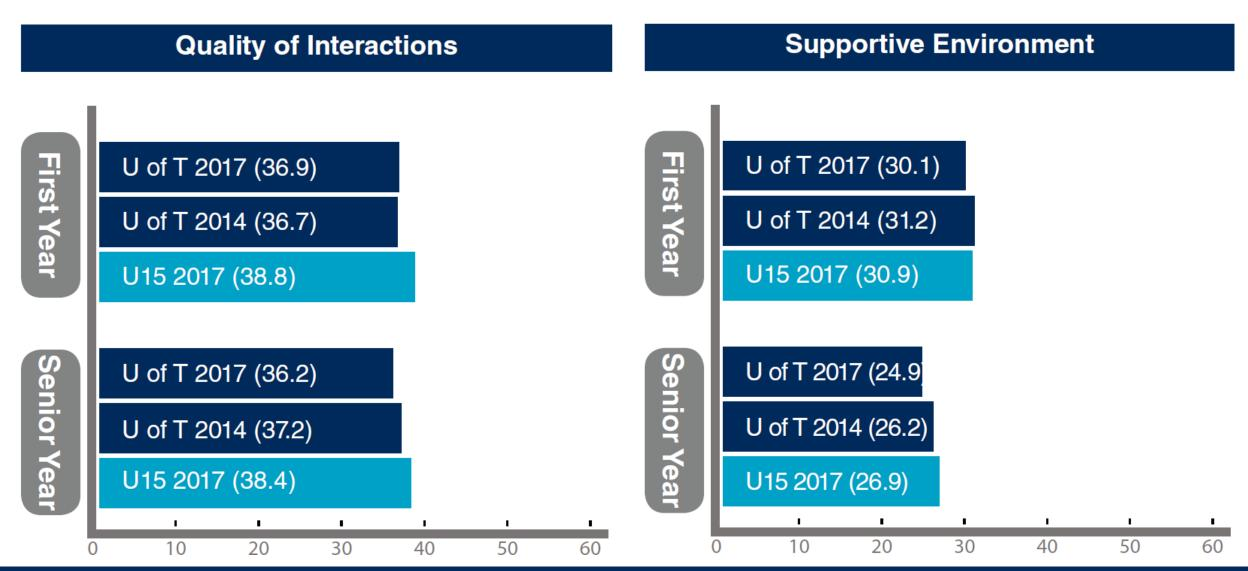


#### **Engagement Indicators – Experiences with Faculty**





### **Engagement Indicators – Campus Environment**

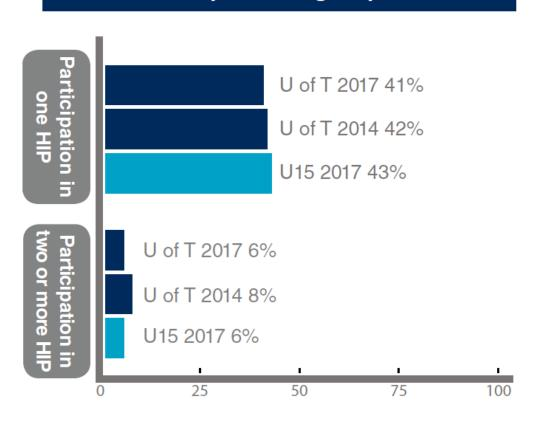


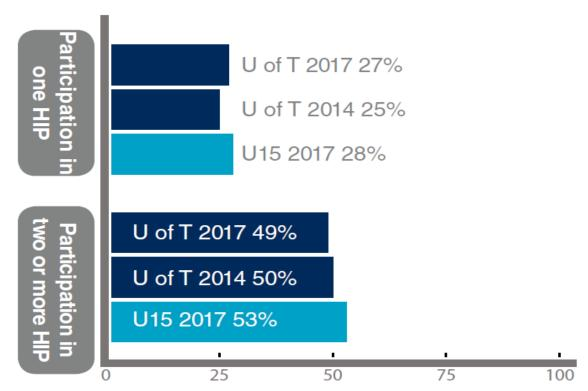


#### **High Impact Practices**

First-Year Participation in High-Impact Practices

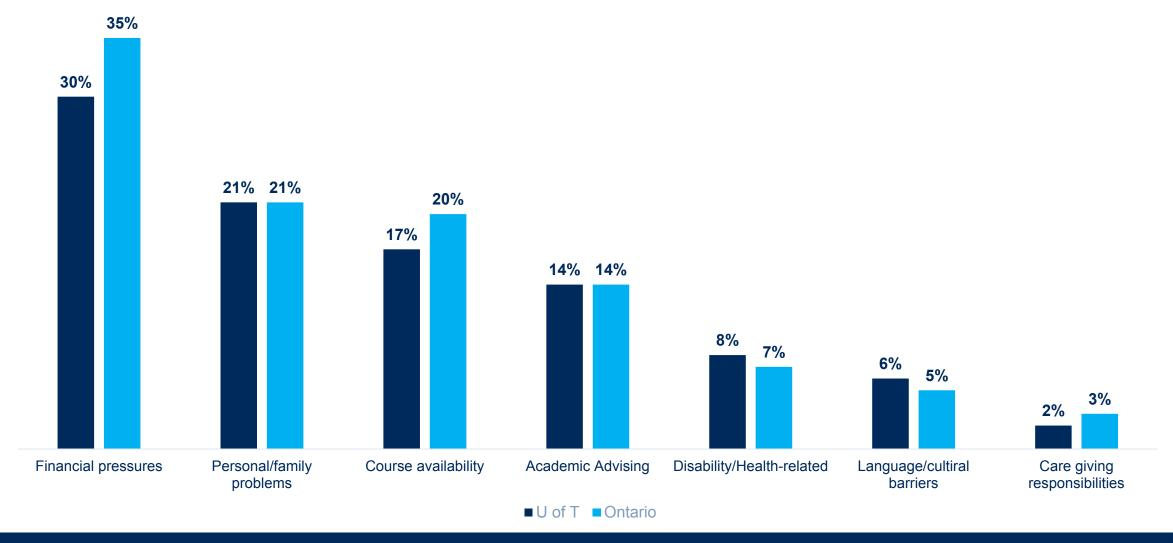
#### Final Year Participation in High Impact Practices





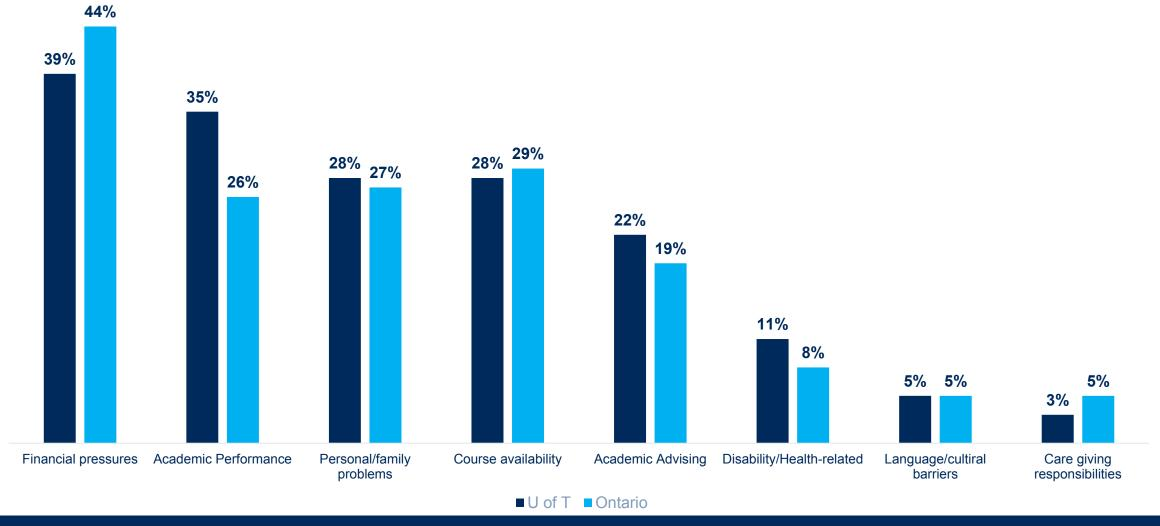


#### Major Barriers to Academic Success - First Year





#### Major Barriers to Academic Success - Final Year





#### How is this data used?

#### IN THEIR OWN WORDS

Understanding the Undergraduate Student Experience at the University of Toronto

- July 2010 -





# A Sense of Community

August 2013







#### **Examples of U of T Initiatives from NSSE Data**

- Co-Curricular Record
- Development of student spaces on all campuses
- First-year Foundations Programs
- Improvements to Orientation
- Interactive campus maps
- Just in Time slides in Convocation Hall
- Mentorship Resource Centre
- Next Generation Student Information Services projects
- Student Initiative Fund
- Experiential Learning Opportunities



#### **Questions**

The report on the National Survey of Student Engagement 2017 can be found online at:

http://www.viceprovoststudents.utoronto.ca/reportsandpresentations/ National\_Survey\_on\_Student\_Engagement\_- NSSE\_Reports.htm

