Budget 2016

Governing Council April 7, 2016

The budget is primarily a bottom-up process



2015-16 Operating Budget \$2.16B

2016-17 Operating Budget \$2.318B

Toronto \$1.67 billion

54,982 Students 2,662 Faculty 4,694 Staff 627,982 NASM

Mississauga

significantly between the three campuses, with a higher proportion of professional and graduate programs at the St. George campus.

Mississauga

\$257 million

11,573 Students

330 Faculty

637 Staff

97,338 NASM

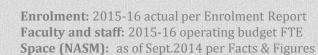
Scarborough \$232 million

10,575 Students

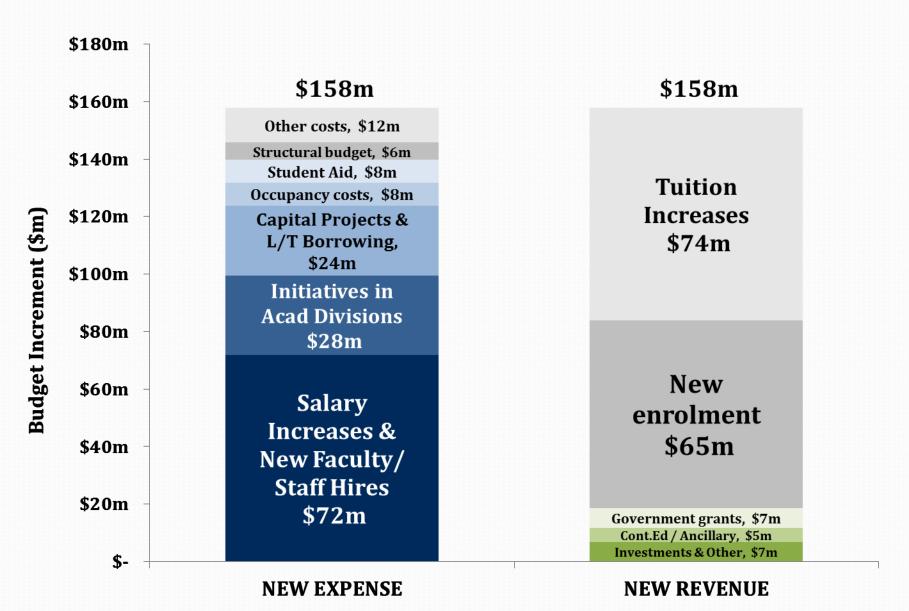
331 Faculty

605 Staff

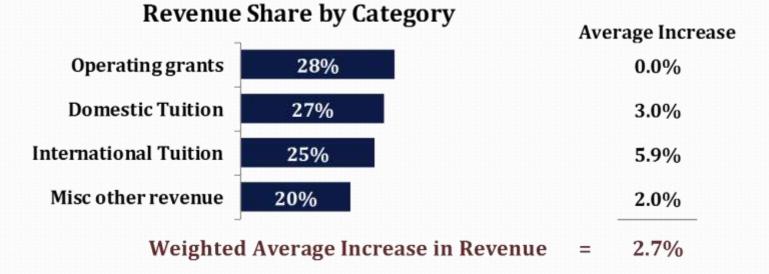
71,706 NASM

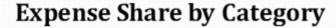


Sources of Funding for New Expenses



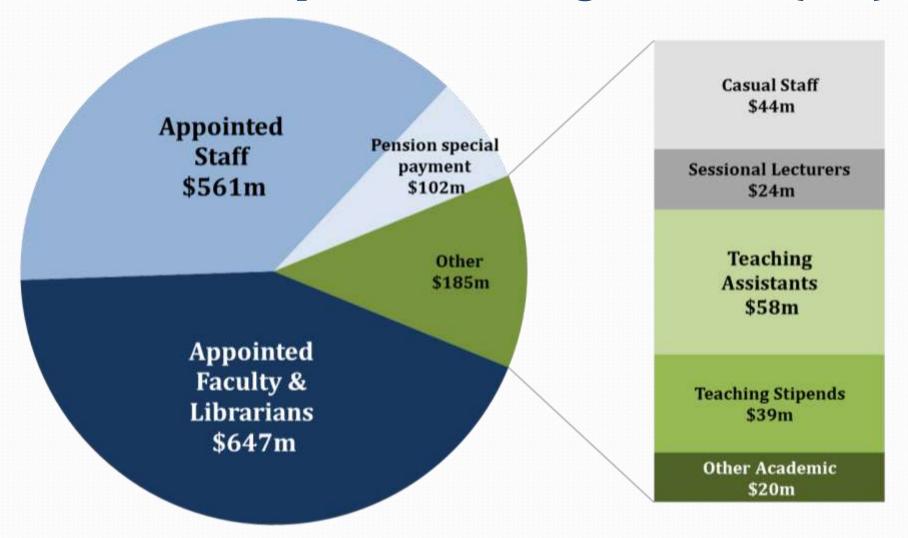
Structural deficit







2016-17 Compensation Budget \$1.49B (Est.)



2015-16 Budget \$1.42B + Budget Increase \$72M

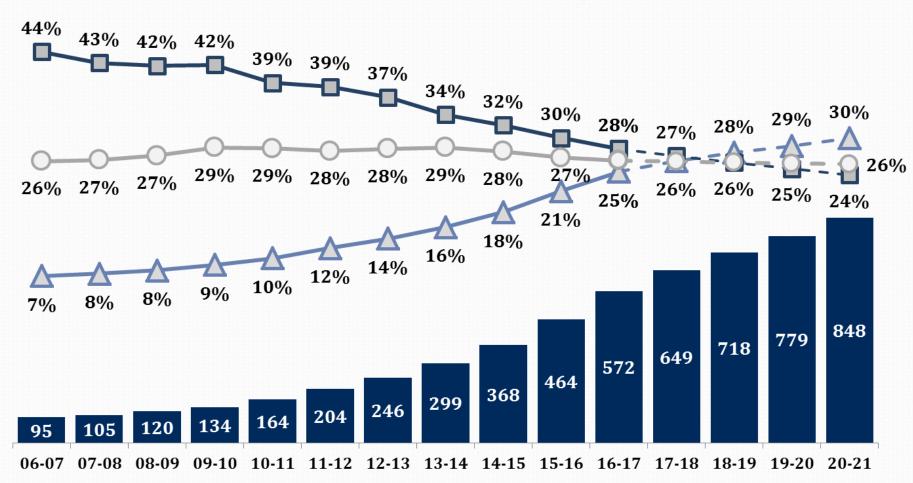
What makes up university-wide costs? (\$527m in 2016-17)

Pension special payment **Shared service** portfolio operations \$102m \$276m \$124m \$25m **Non-discretionary** expenses **Academic** initiative funds

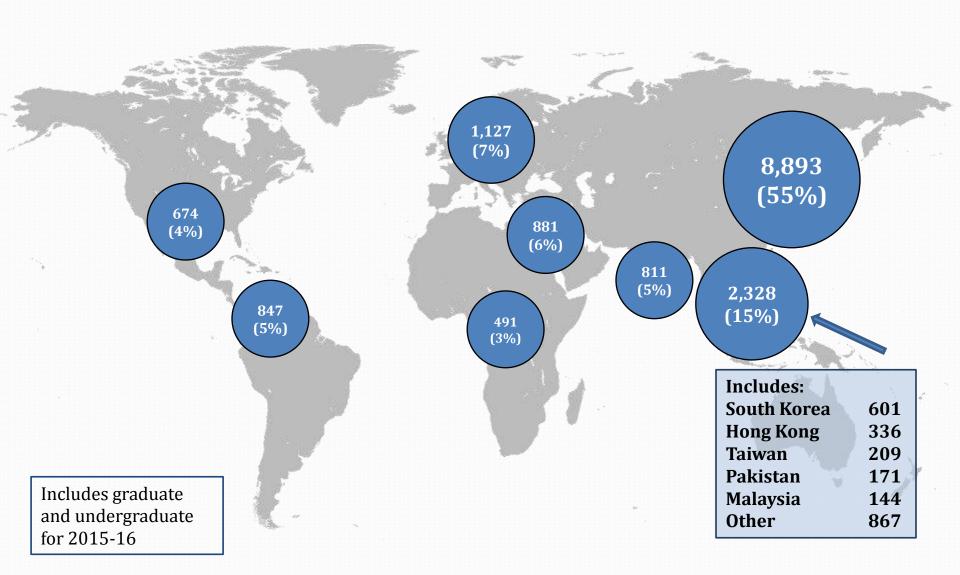
The changing revenue landscape

(excludes divisional income)

■Int'l Tuition (\$M) Int'l Tuition % Operating Grant % ODom Tuition %

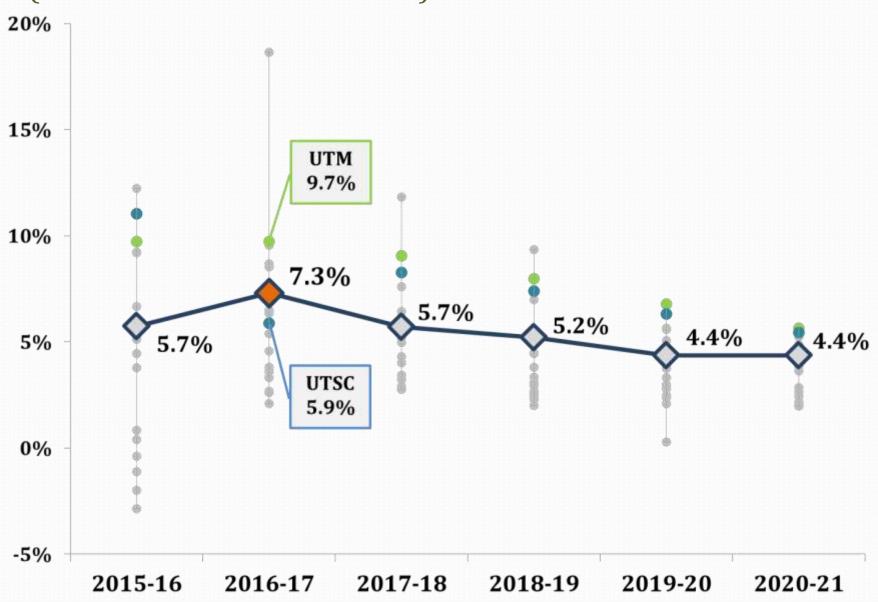


International Students by Geographic Region

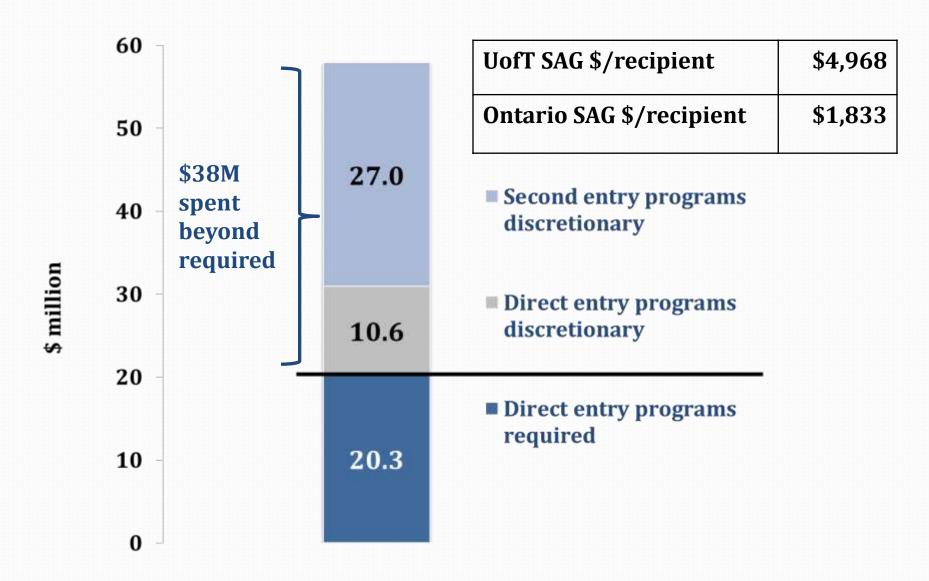


Projected Revenue Growth Rates

(with division-level distribution)



UofT "Student Access Guarantee" expenditure: \$58 million in 2014-15



University Fund Allocations \$19m

- Excellence in Education \$5.35m
- Excellence through Access & Diversity \$3.3m
- Research Excellence \$4.8m
- Structural Budget Support \$5.7m

Risks

Structural deficit

MTCU policy changes

Pension solvency

Capital markets

Cdn. \$

Opportunities

Leverage our location

SMA- Funding Formula

CFREF

Operating reserves

Cdn. \$