

Budget 2017

Governing Council

April 4, 2017



Strategic Mandate Agreements

Basis for Ontario's differentiation policy

2014 2017 2020 2023

SMA1 (14-17)

- UofT's distinct role in Ontario
- Graduate spaces
- Conversion of teacher ed.

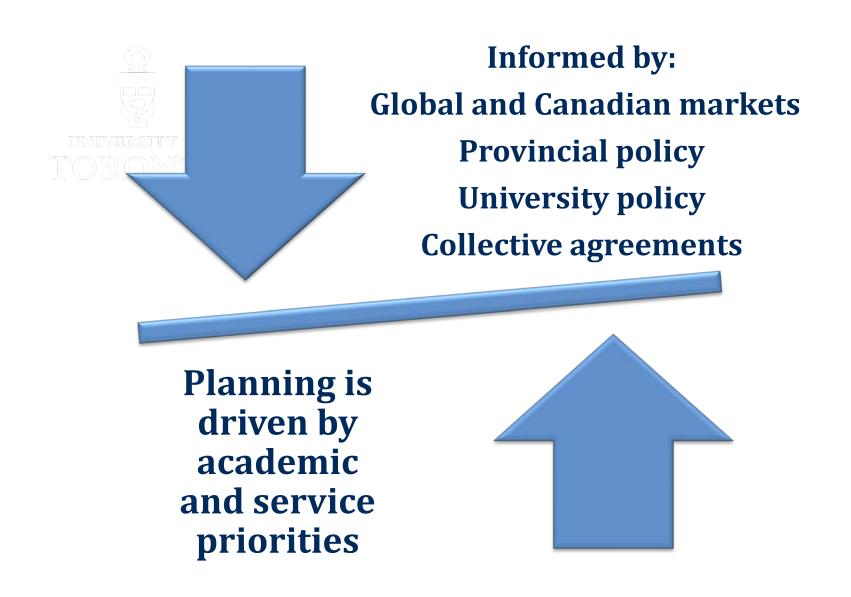
SMA2 (17-20)

- Negotiations spring 2017
- Funding formula redesign
- Revenue neutral

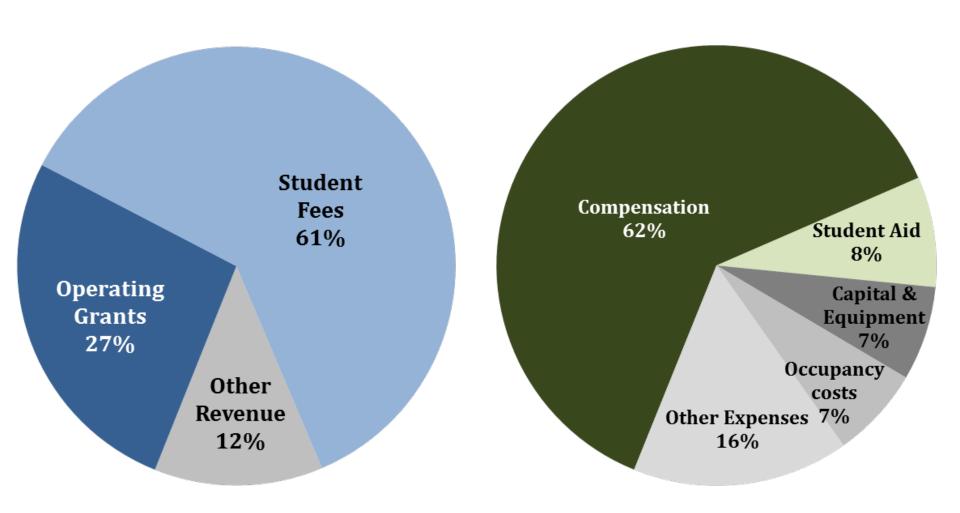
SMA3 (20-23)

Operationalize differentiation metrics

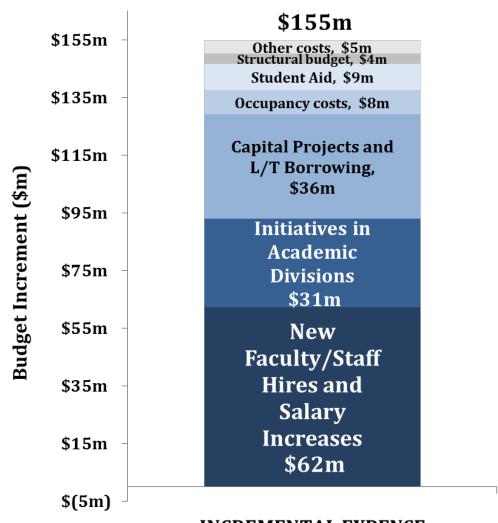
The budget is primarily a bottom-up process



Balanced Budget for 2017-18 - \$2.47 billion



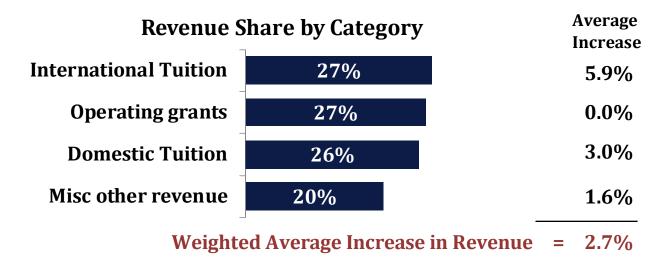
Incremental Expenses \$155m

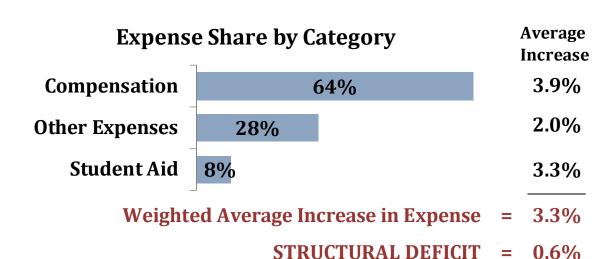


INCREMENTAL EXPENSE

Costs Rise Faster than Steady State Revenues

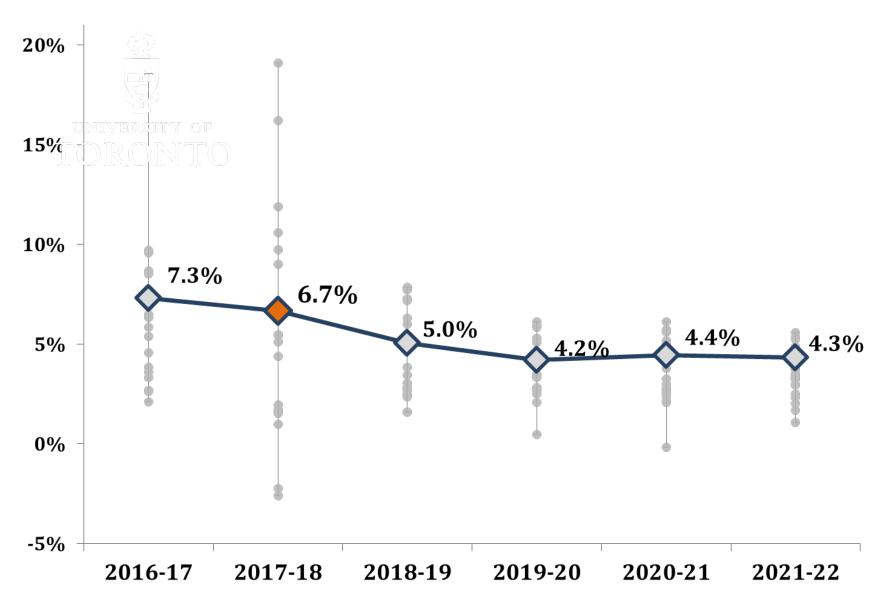
(Rates of increase based on 5-year historical average)



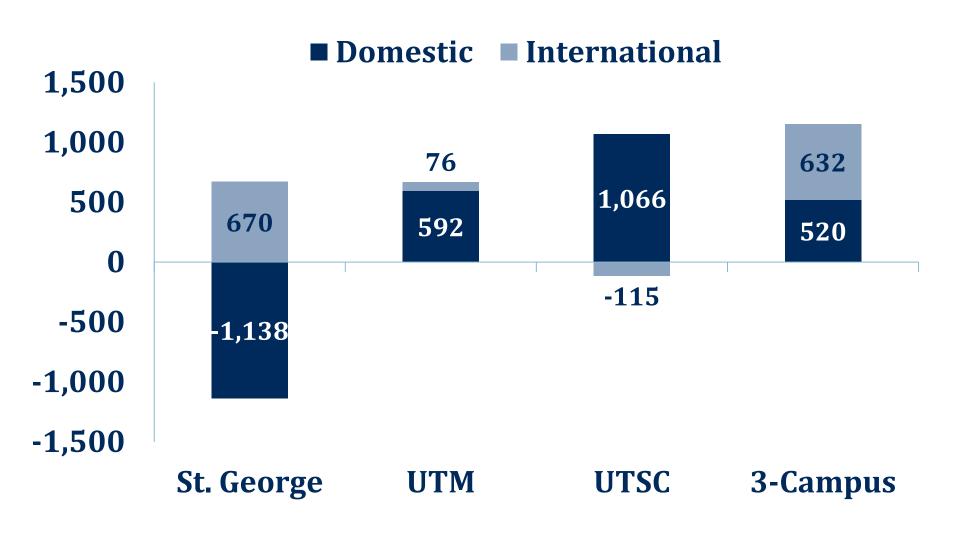


Projected Revenue Growth Rates

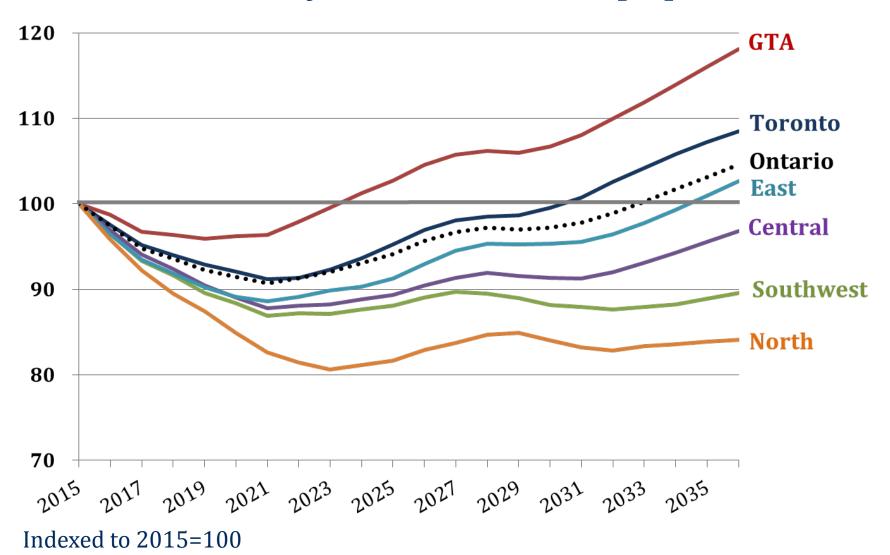
(with division-level distribution)



5-year undergraduate growth plan (FTE)



Trend in 18-20 year-old Ontario population



What makes up university-wide costs?

2017-18 University Wide Costs: \$552 million

Portfolio Operations \$284 million (51%) Non-discretionary \$120 million

Pension Special Payment \$107 million

Acad & Admin Initiative Funds \$41m

UTM/UTSC spend an additional \$91m on campus service costs

2017-18 University Fund \$18 million **Advancing our Priorities**

Undergraduate & International Experience TOTAL: \$3.8 million

Diversity and TRC-Related Supports TOTAL: \$4.95 million

Cities Initiatives
TOTAL: \$2.5 million

Structural Budget & Infrastructure
TOTAL: \$7.1 million



Risks

Structural deficit

Pension solvency

Funding for grad growth

Cdn. \$

Opportunities

Leverage our location

SMA2- Differentiation

Operating reserves

Cdn. \$