Performance Indicators for Governance

Annual Report

September 2003



University of Toronto Office of the Vice-President and Provost

Sixth Annual Report

The University of Toronto in national and international perspective

NOT Maclean's

The Goal

To be in the top rank of public research and teaching universities internationally and to offer a quality of undergraduate, graduate & professional education consistent with that rank

International Comparisons

International Comparisons: The Library

In 2001/02, UofT ranked 4th among research universities in North America, and 2nd among public research universities on the composite index of the Association of Research Libraries

Major North American Research Libraries

RANK UNIVERSITY

- Harvard Yale
- California, Berkeley
- Toronto
- Stanford
- Michigan
- Illinois, Urbana California, Los Angeles
- Cornell
- 10 Columbia

Top 4 Canadian Universities (after Toronto)

- RANK UNIVERSITY
- 25 Alberta
- British Columbia 28
- Montreal

International Comparisons: Scholarly Awards

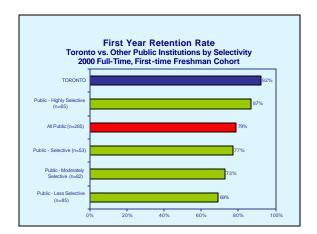
UofT faculty account for

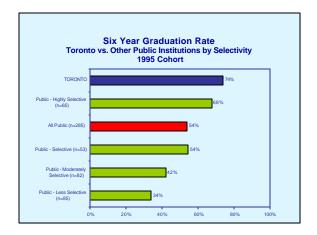
- 9 37.5% of select honours awarded by national bodies to Canadian academics
- 13.5 56% of select honours awarded by international bodies to Canadian academics

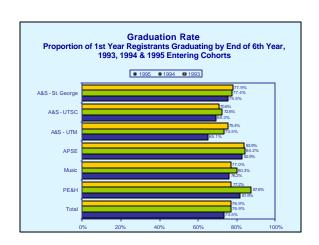


International Comparisons: Undergraduate Education

- First year retention and six-year graduation rates at UofT compare favorably with the category of highly selective public research universities in the USA
- But some peer institutions such as U of California at Berkeley and U of Michigan have higher graduation rates





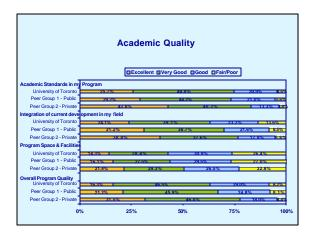


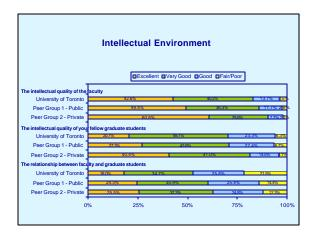
International Comparisons: Graduate Student Satisfaction

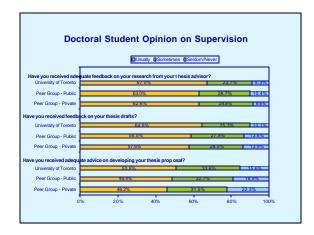
- HEDS Survey 2002 allows comparison of UofT student experience with that of participating public and private universities in US
- UofT (N=1883)
- Public group: UC Davis, UCLA, U of Kansas (N=4760)
- Private group: CMU, Emory, MIT, Rice (N=4816)

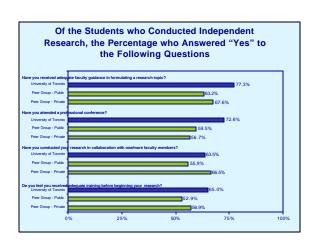
International Comparisons: Graduate Student Satisfaction

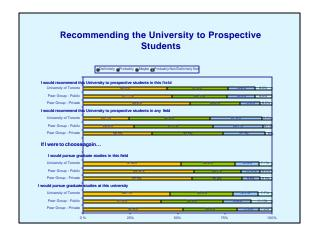
- Over 90% of students at UofT and in the peer groups rated the overall academic quality of the program and the intellectual quality of faculty and fellow graduate students as "Excellent", "Very good", or "Good."
- In overall assessments, UofT students are less likely to assign an "excellent" rating, or to "agree strongly" that certain positive program qualities exist.
- UofT students are more likely to report engagement and/or satisfaction with specific program components such as feed-back from faculty











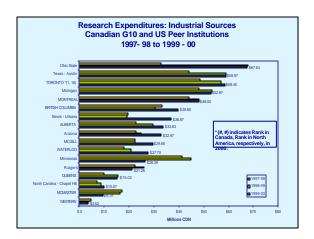
International Comparisons: Research & Technology Transfer

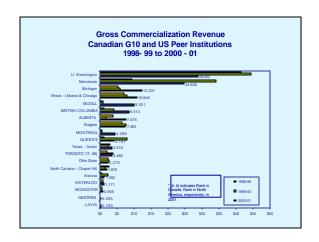
Peer-reviewed grants: no comparable data Research contracts:

-UofT ranked 16th among AUTM-surveyed institutions (1st in Canada) in the level of research funding from industrial sources in 2000

Technology transfer:

-UofT ranked 68th among surveyed institutions (7th in Canada) in gross revenues from commercialization in 2000-01

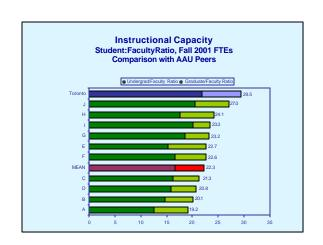


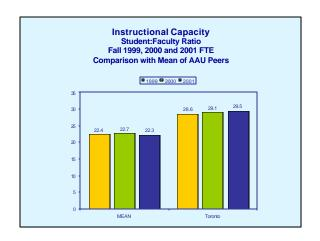


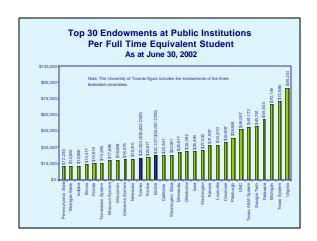
International Comparisons: Resources

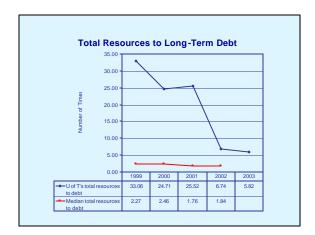
Student:Faculty ratios at UofT are almost 30 percent greater than the mean for AAU peers

UofT ranks 20th among North American public research universities in the value of endowment per FTE student



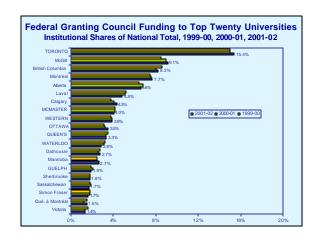




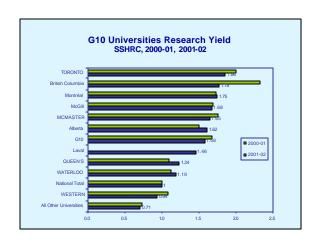


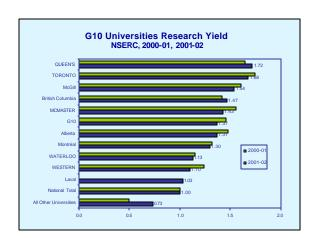


Research UofT continued to lead in federal granting council funding, and improved its share But key issue for the future is securing funding for the full costs of research, including full indirect as well as direct costs



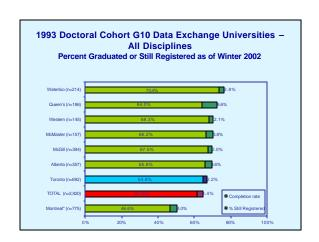
Research Yield Research Funding per eligible faculty member, relative to national average National Average = 1.0

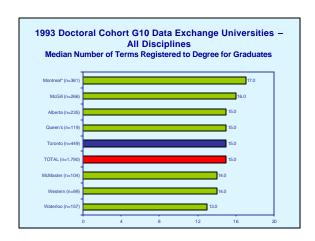




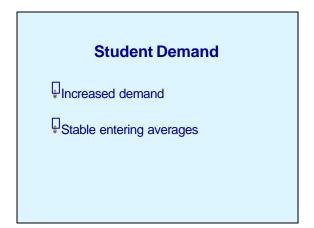
Departmental and divisional self-studies and reports provide detail and peer assessments of scholarly activity

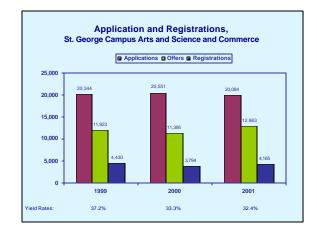
Graduate Education Doctoral Attrition Rates improved from the 1991 to 1993 cohorts, but are of continuing concern, especially in social sciences and humanities where attrition was about 40 percent after nine years Time to Completion: median number of terms was 15 (5 years) in doctoral programs Experience of later cohorts is expected to improve due to guaranteed funding packages and revisions to supervisory practices.

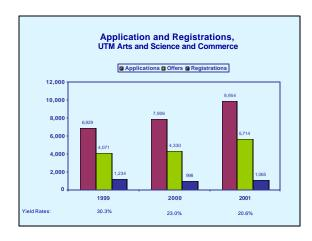


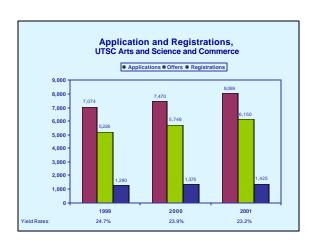


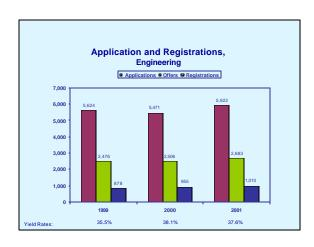


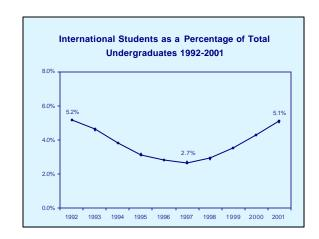


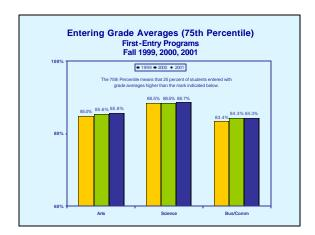


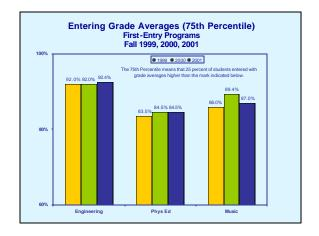






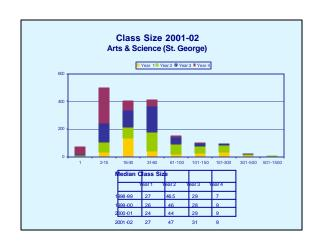


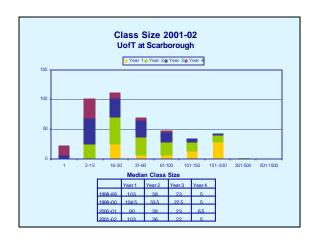


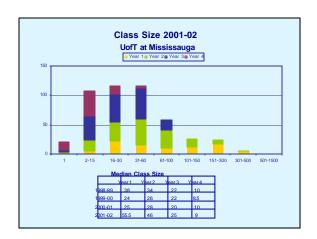


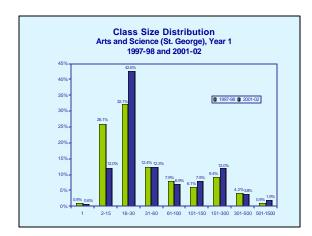
Class Size

- Median class sizes in arts and science at St George and Scarborough were relatively stable between 1998-99 and 2001-02 despite enrolment increases
- At UTM, median class sizes in first year increased in 2001-02, reflecting the increased size of a number of sections in multiplesection courses.
- These data do not yet show the effect of the "double cohort."

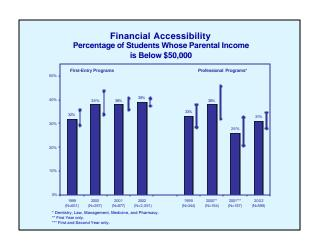




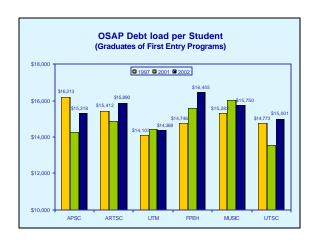


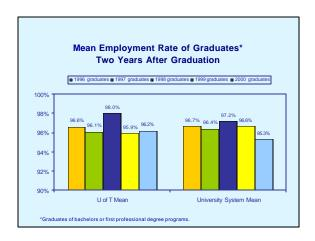






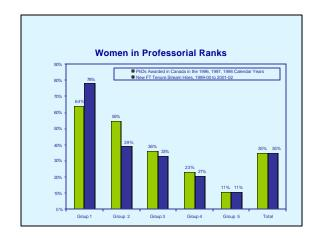
Student Debt More than one-half of students graduating from first-entry programs graduated with no student loan debt Proportion graduating from first-entry programs with student loan debt greater than \$15,000 has decreased

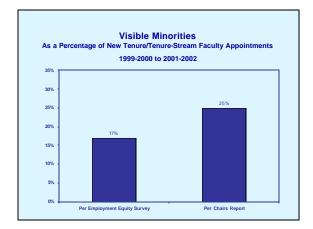




Employment Equity

- Women: proportion appointed to tenure/tenurestream positions from 1999-2000 to 2001-02 met or exceeded the estimated proportion in the available pool in two of five disciplinary groupings, and overall.
- Visible minorities: proportion appointed to tenure/tenure-stream positions from 1999-2000 to 2001-02 was estimated at 17% (based on self-reporting) or 25% (based on comprehensive reporting by department chairs.





Benchmarking and Academic Planning

- Monitoring progress and international benchmarking is key to the next academic plan
- At unit level: academic units to choose metrics that are appropriate to their programs and activities – e.g. student evaluations, graduate placement, faculty publications and honours, peer rankings, qualitative assessments through external reviews.

Benchmarking and Academic Planning

At university-wide level: Continue to develop benchmarks against international peers.

- Research: bibliometric analysis in certain disciplines
- Expand reporting on international prizes
- Graduate completion rates: Statistics Canada to expand Canadian version of US Survey of Earned Doctorates
- Undergraduate student experience: Participate in National Survey of Student Experience (>400 US and 8 Canadian institutions)