

Seneca Access Assessment

William A. Gough
Curtis Cole
January 15, 2019
Academic Affairs Committee



Seneca FT Agreement

In 2012, UTSC and Seneca signed a facilitated transfer agreement, renewed in 2018

Three programs:

College to University Pathway (Seneca)

Redirect Pathway (UTSC)

Second Chance (UTSC)

Students spend up to 2 years at Seneca earning 6.5 FCEs toward a UTSC degree

61 students have participated since 2013



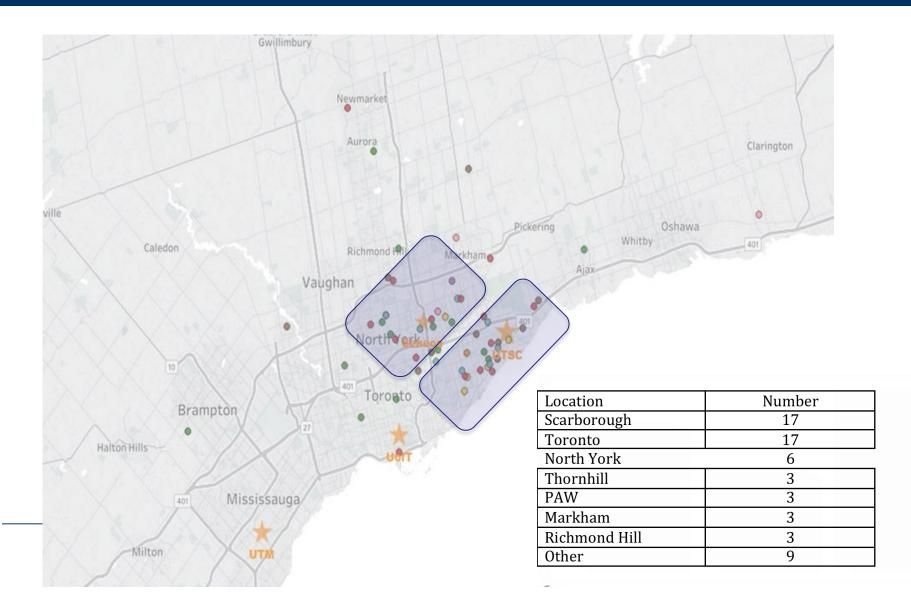
Cohorts

Cohort	Total Number	Liberal Arts (LAT)	Arts & Science (ASU)
Sept 2013	7	7	0
Sept 2014	4	4	0
Sept 2015	10	10	0
Sept 2016	10	9	1
May 2017	3	0	3
Sept 2017	7	4	3
May 2018	3	1	2
Sept 2018	17	2	15
Total	61	37	24

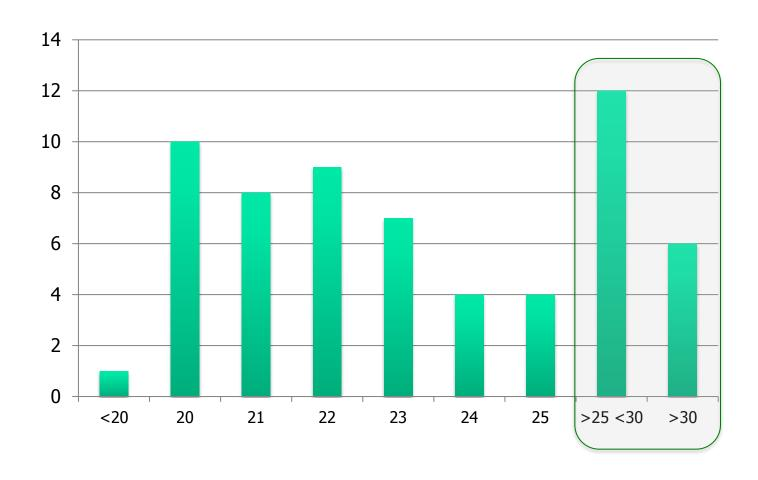
31 Women, 30 Men



Geographic Distribution



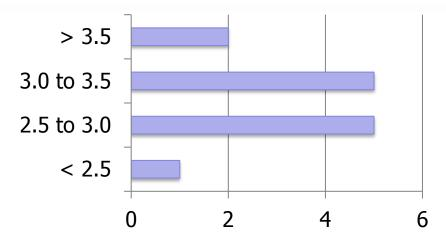
30%





Graduation Stats

Cohort	Total Number	Graduated	Not registered	In program
Sept 2013	7	6	1	0
Sept 2014	4	4	0	0
Sept 2015	10	2	2	6
Sept 2016	10	1	3	6
May 2017	3	0	0	3
Sept 2017	7	0	1	6
May 2018	3	0	0	3
Sept 2018	17	0	0	17
Total	61	13	7	41



Median: 3.3



Assessment

Student performance and completion rate is excellent

Accessing an older cohort

Not clear on success in attracting targeted underrepresented groups

Need student self-declaration for assessment





Connecting with Seneca

Increase enrolment?

Monitor Centennial first cohort

Expedite Loyalist Agreement

Explore more colleges

Durham College (PAW)

Fleming (Lindsay, Peterborough, Cobourg)

St. Lawrence (Kingston, Prescott, Brockville)