

University of Toronto

Compulsory Non-Academic Incidental Fees 2005-06

January 9, 2006



JD / Fees 05-06.xls

© Copyright 2006, University of Toronto

Office of Student Affairs, University of Toronto 214 College Street, Room 307, Toronto, ON M5T 2Z9

Phone: (416) 978-5536 • Fax: (416) 971-2037

student.affairs@utoronto.ca • www.sa.utoronnto.ca

Fees for divisional student societies and other divisional fees are listed in a white background.

Fees for central and cross-divisional student societies are listed in a light shaded background.

Fees for University operated services are listed in a dark shaded background.

ARTS AND SCIENCE DIVISIONS

	Summe	er 2005		2005	Winte	r 2006	Summe		Fall		Winte	
	Full-time			Part-time		Part-time		Part-time		Part-time	Full-time	
Innis College Student Society	0.00	0.00	22.21	22.21	22.21	22.21	0.00	0.00	22.21	22.21	22.21	22.21
Innis College Student Services Fee	7.50	2.25	7.50	2.25	7.50	2.25	7.50	2.25	7.50	2.25	7.50	2.25
Students' Administrative Council	25.75	-	105.94	-	105.94	-	16.65	-	99.19	-	99.19	-
Association of Part-time Undergraduate Students	-	14.14	-	67.33	-	67.33	-	11.00	-	37.44	-	37.44
Arts & Science Students' Union	5.50	-	5.50	-	5.50	-	5.50	-	5.50	-	5.50	-
U of T Community Radio	2.50	-	2.50	-	2.50	_	2.50	_	2.50	_	2.50	_
The Varsity	0.63	-	0.63	-	0.63	_	0.63	_	0.63	_	0.63	-
Athletics & Recreation	99.64	19.93	99.64	19.93	99.64	19.93	97.69	19.54	97.69	19.54	97.69	19.54
Hart House	61.52	12.30	61.52	12.30	61.52	12.30		12.06	60.31	12.06	60.31	12.06
Health Service	17.13	3.43	17.13	3.43	17.13			3.43	17.13	3.43	17.13	3.43
Student Services	54.39	10.88	54.39	10.88	54.39	10.88		10.66	53.32	10.66	53.32	10.66
Student Affairs	22.97	4.59	22.97	4.59	22.97	4.59	22.52	4.50	22.52	4.50	22.52	4.50
Total	297.53	67.52	399.93	142.92	399.93	142.92	283.75	63.44	388.50	112.09	388.50	112.09
Change From Previous Year	+4.9%	+6.4%	+2.9%	+27.5%	+2.9%	+27.5%	+11.3%	+3.1%	-2.2%	+6.9%	-2.2%	+6.9%
			Fall + Wir	iter:	Full-time	799.86			Fall + Wir	iter:	Full-time	777.00
					Part-time	285.84	L				Part-time	224.18
New College	Summe	er 2005	Fall	2005	Winte	r 2006	Summe	er 2004	Fall	2004	Winte	er 2005
	Full-time	Part-time	Full-time	Part-time	Full-time	Part-time	Full-time	Part-time	Full-time	Part-time	Full-time	Part-time
New College Student Council	0.00	0.00	27.00	12.00	27.00	12.00	0.00	0.00	27.00	12.00	27.00	12.00
Students' Administrative Council	25.75	-	105.94	-	105.94	-	16.65	-	99.19	-	99.19	-
Association of Part-time Undergraduate Students	_	14.14	-	67.33	-	67.33		11.00	-	37.44	-	37.44
Arts & Science Students' Union	5.50		5.50		5.50	07.00	5.50	-	5.50	51.14	5.50	57.14
U of T Community Radio	2.50	_	2.50	_	2.50	_	2.50	_	2.50		2.50	_
				_					0.63			
The Varsity Athletics & Recreation	0.63 99.64	- 19.93	0.63	- 19.93	0.63	- 19.93	0.63 97.69	- 19.54	97.69	- 19.54	0.63 97.69	- 19.54
			99.64		99.64							
Hart House	61.52	12.30	61.52	12.30	61.52	12.30		12.06	60.31	12.06	60.31	12.06
Health Service	17.13	3.43	17.13	3.43	17.13			3.43	17.13	3.43	17.13	3.43
Student Services	54.39	10.88	54.39	10.88	54.39	10.88		10.66	53.32	10.66	53.32	10.66
Student Affairs	22.97	4.59	22.97	4.59	22.97	4.59	22.52	4.50	22.52	4.50	22.52	4.50
Total	290.03	65.27	397.22		397.22		276.25	61.19	385.79	99.63	385.79	
Change From Previous Year	+5.0%	+6.7%	+3.0%	+30.9%	+3.0%	+30.9%	+11.6%	+3.2%	-2.2%	+7.8%	-2.2%	+7.8%
			Fall + Wir	nter:	Full-time	794.44			Fall + Wir	nter:	Full-time	771.58
					Part-time	260.92					Part-time	199.26
University College	Summe	er 2005	Fall	2005	Winte	r 2006	Summe	er 2004	Fall	2004	Winte	r 2005
University College	Summe Full-time	er 2005 Part-time		2005 Part-time		r 2006 Part-time	Summe Full-time		Fall Full-time	2004 Part-time	Winte Full-time	er 2005 Part-time
University College University College Literary & Athletic Society												Part-time
	Full-time	Part-time	Full-time	Part-time	Full-time	Part-time	Full-time	Part-time	Full-time	Part-time	Full-time	Part-time
University College Literary & Athletic Society Students' Administrative Council	Full-time 0.00	Part-time 0.00 –	Full-time 16.52	Part-time 7.34	Full-time 16.52	Part-time 7.34	Full-time 0.00 16.65	Part-time 0.00 –	Full-time 16.52	Part-time 7.34	Full-time 16.52	Part-time 7.34
University College Literary & Athletic Society Students' Administrative Council Association of Part-time Undergraduate Students	Full-time 0.00 25.75 –	Part-time 0.00	Full-time 16.52 105.94 –	Part-time 7.34	Full-time 16.52 105.94 –	Part-time	Full-time 0.00 16.65 –	Part-time 0.00	Full-time 16.52 99.19	Part-time 7.34	Full-time 16.52 99.19 –	Part-time
University College Literary & Athletic Society Students' Administrative Council Association of Part-time Undergraduate Students Arts & Science Students' Union	Full-time 0.00 25.75 - 5.50	Part-time 0.00 - 14.14	Full-time 16.52 105.94 - 5.50	Part-time 7.34 - 67.33 -	Full-time 16.52 105.94 - 5.50	Part-time 7.34 - 67.33 -	Full-time 0.00 16.65 – 5.50	Part-time 0.00 – 11.00	Full-time 16.52 99.19 - 5.50	Part-time 7.34 - 37.44	Full-time 16.52 99.19 - 5.50	Part-time 7.34
University College Literary & Athletic Society Students' Administrative Council Association of Part-time Undergraduate Students Arts & Science Students' Union U of T Community Radio	Full-time 0.00 25.75 - 5.50 2.50	Part-time 0.00 - 14.14 -	Full-time 16.52 105.94 - 5.50 2.50	Part-time 7.34 - 67.33 -	Full-time 16.52 105.94 - 5.50 2.50	Part-time 7.34 - 67.33 -	Full-time 0.00 16.65 - 5.50 2.50	Part-time 0.00 – 11.00 –	Full-time 16.52 99.19 - 5.50 2.50	Part-time 7.34 - 37.44	Full-time 16.52 99.19 - 5.50 2.50	Part-time 7.34
University College Literary & Athletic Society Students' Administrative Council Association of Part-time Undergraduate Students Arts & Science Students' Union U of T Community Radio The Varsity	Full-time 0.00 25.75 - 5.50 2.50 0.63	Part-time 0.00 	Full-time 16.52 105.94 - 5.50 2.50 0.63	Part-time 7.34 - 67.33 - - -	Full-time 16.52 105.94 - 5.50 2.50 0.63	Part-time 7.34 - 67.33 - - -	Full-time 0.00 16.65 - 5.50 2.50 0.63	Part-time 0.00 - 11.00 - - -	Full-time 16.52 99.19 - 5.50 2.50 0.63	Part-time 7.34 - 37.44 - -	Full-time 16.52 99.19 - 5.50 2.50 0.63	Part-time 7.34 37.44 - -
University College Literary & Athletic Society Students' Administrative Council Association of Part-time Undergraduate Students Arts & Science Students' Union U of T Community Radio The Varsity Athletics & Recreation	Full-time 0.00 25.75 5.50 2.50 0.63 99.64	Part-time 0.00 14.14 - - - 19.93	Full-time 16.52 105.94 5.50 2.50 0.63 99.64	Part-time 7.34 67.33 - - - 19.93	Full-time 16.52 105.94 5.50 2.50 0.63 99.64	Part-time 7.34 67.33 - - - 19.93	Full-time 0.00 16.65 5.50 2.50 0.63 97.69	Part-time 0.00 11.00 - - 19.54	Full-time 16.52 99.19 - 5.50 2.50 0.63 97.69	Part-time 7.34 37.44 - - - 19.54	Full-time 16.52 99.19 5.50 2.50 0.63 97.69	Part-time 7.34 37.44 - - - 19.54
University College Literary & Athletic Society Students' Administrative Council Association of Part-time Undergraduate Students Arts & Science Students' Union U of T Community Radio The Varsity Athletics & Recreation Hart House	Full-time 0.00 25.75 - 5.50 2.50 0.63 99.64 61.52	Part-time 0.00 14.14 - - - - - - - - - - - - - - - - - - -	Full-time 16.52 105.94 - 5.50 2.50 0.63 99.64 61.52	Part-time 7.34 67.33 - - - 19.93 12.30	Full-time 16.52 105.94 5.50 2.50 0.63 99.64 61.52	Part-time 7.34 67.33 - - - 19.93 12.30	Full-time 0.00 16.65 - 5.50 2.50 0.63 97.69 60.31	Part-time 0.00 - 11.00 - - - - - - - - - - - - - - - - - -	Full-time 16.52 99.19 - 5.50 2.50 0.63 97.69 60.31	Part-time 7.34 37.44 - - - 19.54 12.06	Full-time 16.52 99.19 - 5.50 2.50 0.63 97.69 60.31	Part-time 7.34 37.44 - - - - 19.54 12.06
University College Literary & Athletic Society Students' Administrative Council Association of Part-time Undergraduate Students Arts & Science Students' Union U of T Community Radio The Varsity Athletics & Recreation Hart House Health Service	Full-time 0.00 25.75 - 5.50 0.63 99.64 61.52 17.13	Part-time 0.00 14.14 - - - 19.93 12.30 3.43	Full-time 16.52 105.94 - 5.50 2.50 0.63 99.64 61.52 17.13	Part-time 7.34 - 67.33 - - - 19.93 12.30 3.43	Full-time 16.52 105.94 - 5.50 2.50 0.63 99.64 61.52 17.13	Part-time 7.34 - 67.33 - - 19.93 12.30 3.43	Full-time 0.00 16.65 - 5.50 2.50 0.63 97.69 60.31 17.13	Part-time 0.00 - 11.00 - - - 19.54 12.06 3.43	Full-time 16.52 99.19 - 5.50 2.50 0.63 97.69 60.31 17.13	Part-time 7.34 - 37.44 - - - 19.54 12.06 3.43	Full-time 16.52 99.19 - 5.50 2.50 0.63 97.69 60.31 17.13	Part-time 7.34 - 37.44 - - 19.54 12.06 3.43
University College Literary & Athletic Society Students' Administrative Council Association of Part-time Undergraduate Students Arts & Science Students' Union U of T Community Radio The Varsity Athletics & Recreation Hart House Health Service Student Services	Full-time 0.00 25.75 5.50 2.50 0.63 99.64 61.52 17.13 54.39	Part-time 0.00 14.14 19.93 12.30 3.43 10.88	Full-time 16.52 105.94 - 5.50 2.50 0.63 99.64 61.52 17.13 54.39	Part-time 7.34 - 67.33 - - 19.93 12.30 3.43 10.88	Full-time 16.52 105.94 - 5.50 2.50 0.63 99.64 61.52 17.13 54.39	Part-time 7.34 - 67.33 - - 19.93 12.30 3.43 10.88	Full-time 0.00 16.65 5.50 2.50 0.63 97.69 60.31 17.13 53.32	Part-time 0.00 - 11.00 - - 19.54 12.06 3.43 10.66	Full-time 16.52 99.19 - 5.50 2.50 0.63 97.69 60.31 17.13 53.32	Part-time 7.34 - 37.44 - - 19.54 12.06 3.43 10.66	Full-time 16.52 99.19 - 5.50 2.50 0.63 97.69 60.31 17.13 53.32	Part-time 7.34 - 37.44 - - 19.54 12.06 3.43 10.66
University College Literary & Athletic Society Students' Administrative Council Association of Part-time Undergraduate Students Arts & Science Students' Union U of T Community Radio The Varsity Athletics & Recreation Hart House Health Service Student Services Student Affairs	Full-time 0.00 25.75 5.50 2.50 0.63 99.64 61.52 17.13 54.39 22.97	Part-time 0.00 	Full-time 16.52 105.94 5.50 2.50 0.63 99.64 61.52 17.13 54.39 22.97	Part-time 7.34 - 67.33 - - 19.93 12.30 3.43 10.88 4.59	Full-time 16.52 105.94 5.50 2.50 0.63 99.64 61.52 17.13 54.39 22.97	Part-time 7.34 - 67.33 - - 19.93 12.30 3.43 10.88 4.59	Full-time 0.00 16.65 5.50 2.50 0.63 97.69 60.31 17.13 53.32 22.52	Part-time 0.00 - 11.00 - - - 19.54 12.06 3.43 10.66 4.50	Full-time 16.52 99.19 - 5.50 2.50 0.63 97.69 60.31 17.13 53.32 22.52	Part-time 7.34 - 37.44 - - 19.54 12.06 3.43 10.66 4.50	Full-time 16.52 99.19 5.50 2.50 0.63 97.69 60.31 17.13 53.32 22.52	Part-time 7.34 - 37.44 - - 19.54 12.06 3.43 10.66 4.50
University College Literary & Athletic Society Students' Administrative Council Association of Part-time Undergraduate Students Arts & Science Students' Union U of T Community Radio The Varsity Athletics & Recreation Hart House Health Service Student Services Student Affairs Total	Full-time 0.00 25.75 - 5.50 2.50 0.63 99.64 61.52 17.13 54.39 22.97 290.03	Part-time 0.00 14.14 - 19.93 12.30 3.43 10.88 4.59 65.27	Full-time 16.52 105.94 5.50 2.50 0.63 99.64 61.52 17.13 54.39 22.97 386.74	Part-time 7.34 67.33 - 19.93 12.30 3.43 10.88 4.59 125.80	Full-time 16.52 105.94 5.50 2.50 0.63 99.64 61.52 17.13 54.39 22.97 386.74	Part-time 7.34 67.33 - 19.93 12.30 3.43 10.88 4.59 125.80	Full-time 0.00 16.65 - 5.50 2.50 0.63 97.69 60.31 17.13 53.32 22.52 276.25	Part-time 0.00 - 11.00 - 19.54 12.06 3.43 10.66 4.50 61.19	Full-time 16.52 99.19 - 5.50 0.63 97.69 60.31 17.13 53.32 22.52 375.31	Part-time 7.34 - 37.44 - 19.54 12.06 3.43 10.66 4.50 94.97	Full-time 16.52 99.19 - 5.50 2.50 0.63 97.69 60.31 17.13 53.32 22.52 375.31	Part-time 7.34 37.44 19.54 12.06 3.43 10.66 4.50 94.97
University College Literary & Athletic Society Students' Administrative Council Association of Part-time Undergraduate Students Arts & Science Students' Union U of T Community Radio The Varsity Athletics & Recreation Hart House Health Service Student Services Student Affairs	Full-time 0.00 25.75 5.50 2.50 0.63 99.64 61.52 17.13 54.39 22.97	Part-time 0.00 	Full-time 16.52 105.94 - 5.50 2.50 0.63 99.64 61.52 17.13 54.39 22.97 386.74 +3.0%	Part-time 7.34 - 67.33 - 19.93 12.30 3.43 10.88 4.59 125.80 +32.5%	Full-time 16.52 105.94 - 5.50 2.50 0.63 99.64 61.52 17.13 54.39 22.97 386.74 +3.0%	Part-time 7.34 - 67.33 - 19.93 12.30 3.43 10.88 4.59 125.80 +32.5%	Full-time 0.00 16.65 - 5.50 2.50 0.63 97.69 60.31 17.13 53.32 22.52 22.52 276.25 +11.6%	Part-time 0.00 - 11.00 - - - 19.54 12.06 3.43 10.66 4.50	Full-time 16.52 99.19 - 5.50 2.50 0.63 97.69 60.31 17.13 53.32 22.52 375.31 -2.3%	Part-time 7.34 - 37.44 - 19.54 12.06 3.43 10.66 4.50 94.97 +8.2%	Full-time 16.52 99.19 - 5.50 2.50 0.63 97.69 60.31 17.13 53.32 22.52 375.31 -2.3%	Part-time 7.34 - 37.44 - 19.54 12.066 3.43 10.66 4.50 94.97 +8.2%
University College Literary & Athletic Society Students' Administrative Council Association of Part-time Undergraduate Students Arts & Science Students' Union U of T Community Radio The Varsity Athletics & Recreation Hart House Health Service Student Services Student Affairs Total	Full-time 0.00 25.75 - 5.50 2.50 0.63 99.64 61.52 17.13 54.39 22.97 290.03	Part-time 0.00 14.14 - 19.93 12.30 3.43 10.88 4.59 65.27	Full-time 16.52 105.94 5.50 2.50 0.63 99.64 61.52 17.13 54.39 22.97 386.74	Part-time 7.34 - 67.33 - 19.93 12.30 3.43 10.88 4.59 125.80 +32.5%	Full-time 16.52 105.94 - 5.50 2.50 0.63 99.64 61.52 17.13 54.39 22.97 386.74 +3.0%	Part-time 7.34 - 67.33 - 19.93 12.30 3.43 10.88 4.59 125.80 +32.5% 773.48	Full-time 0.00 16.65 - 5.50 2.50 0.63 97.69 60.31 17.13 53.32 22.52 22.52 276.25 +11.6%	Part-time 0.00 - 11.00 - 19.54 12.06 3.43 10.66 4.50 61.19	Full-time 16.52 99.19 - 5.50 0.63 97.69 60.31 17.13 53.32 22.52 375.31	Part-time 7.34 - 37.44 - 19.54 12.06 3.43 10.66 4.50 94.97 +8.2%	Full-time 16.52 99.19 - 5.50 2.50 0.63 97.69 60.31 17.13 53.32 22.52 375.31 -2.3% Full-time	Part-time 7.34 - 37.44 - 19.54 19.54 19.54 19.54 19.54 19.62 94.97 +8.2% 750.62
University College Literary & Athletic Society Students' Administrative Council Association of Part-time Undergraduate Students Arts & Science Students' Union U of T Community Radio The Varsity Athletics & Recreation Hart House Health Service Student Services Student Affairs Total	Full-time 0.00 25.75 - 5.50 2.50 0.63 99.64 61.52 17.13 54.39 22.97 290.03	Part-time 0.00 14.14 - 19.93 12.30 3.43 10.88 4.59 65.27	Full-time 16.52 105.94 - 5.50 2.50 0.63 99.64 61.52 17.13 54.39 22.97 386.74 +3.0%	Part-time 7.34 - 67.33 - 19.93 12.30 3.43 10.88 4.59 125.80 +32.5%	Full-time 16.52 105.94 - 5.50 2.50 0.63 99.64 61.52 17.13 54.39 22.97 386.74 +3.0%	Part-time 7.34 - 67.33 - 19.93 12.30 3.43 10.88 4.59 125.80 +32.5%	Full-time 0.00 16.65 - 5.50 2.50 0.63 97.69 60.31 17.13 53.32 22.52 22.52 276.25 +11.6%	Part-time 0.00 - 11.00 - 19.54 12.06 3.43 10.66 4.50 61.19	Full-time 16.52 99.19 - 5.50 2.50 0.63 97.69 60.31 17.13 53.32 22.52 375.31 -2.3%	Part-time 7.34 - 37.44 - 19.54 12.06 3.43 10.66 4.50 94.97 +8.2%	Full-time 16.52 99.19 - 5.50 2.50 0.63 97.69 60.31 17.13 53.32 22.52 375.31 -2.3%	Part-time 7.34 37.44 19.54 12.06 3.43 10.66 4.50 94.97
University College Literary & Athletic Society Students' Administrative Council Association of Part-time Undergraduate Students Arts & Science Students' Union U of T Community Radio The Varsity Athletics & Recreation Hart House Health Service Student Services Student Affairs Total	Full-time 0.00 25.75 - 5.50 2.50 0.63 99.64 61.52 17.13 54.39 22.97 290.03	Part-time 0.00 - 14.14 - 19.93 12.30 3.43 10.88 4.59 65.27 +6.7%	Full-time 16.52 105.94 - 5.50 2.50 0.63 99.64 61.52 17.13 54.39 22.97 386.74 +3.0% Fall + Wir Fall	Part-time 7.34 - 67.33 - 19.93 12.30 3.43 10.88 4.59 125.80 +32.5% tter: 2005	Full-time 16.52 105.94 - 5.50 2.50 0.63 99.64 61.52 17.13 54.39 22.97 386.74 +3.0% Full-time Part-time	Part-time 7.34 - 67.33 - 19.93 12.30 3.43 10.88 4.59 125.80 +32.5% 773.48	Full-time 0.00 16.65 - 5.50 2.50 0.63 97.69 60.31 17.13 53.32 22.52 276.25 +11.6%	Part-time 0.00 - 11.00 - 19.54 19.54 19.54 10.66 4.50 61.19 +3.2% ar 2004	Full-time 16.52 99.19 - 5.50 2.50 0.63 97.69 60.31 17.13 53.32 22.52 375.31 -2.3% Fall + Wir	Part-time 7.34 - 37.44 - 19.54 12.06 3.43 10.66 4.50 94.97 +8.2% tter:	Full-time 16:52 99.19 - 5:50 2:50 0.63 97.69 60:31 17:13 53:32 22:52 375:31 -2:3% Full-time Part-time Winte	Part-time 7.34 - 37.44 - - 19.54 12.06 3.43 310.66 4.50 94.97 +8.2% 750.62 189.94
University College Literary & Athletic Society Students' Administrative Council Association of Part-time Undergraduate Students Arts & Science Students' Union U of T Community Radio The Varsity Athletics & Recreation Hart House Health Service Student Services Student Affairs Total Change From Previous Year Woodsworth College	Full-time 0.00 25.75 - 5.50 2.50 0.63 99.64 61.52 17.13 54.39 22.97 290.03 +5.0%	Part-time 0.00 - 14.14 - 19.93 12.30 3.43 10.88 4.59 65.27 +6.7% er 2005	Full-time 16.52 105.94 - 5.50 2.50 0.63 99.64 61.52 17.13 54.39 22.97 386.74 +3.0% Fall + Wir Fall	Part-time 7.34 - 67.33 - 19.93 12.30 3.43 10.88 4.59 125.80 +32.5% tter:	Full-time 16.52 105.94 - 5.50 2.50 0.63 99.64 61.52 17.13 54.39 22.97 386.74 +3.0% Full-time Part-time	Part-time 7.34 - 67.33 - 19.93 12.30 3.43 10.88 4.59 125.80 +32.5% 773.48 251.60	Full-time 0.00 16.65 - 5.50 2.50 0.63 97.69 60.31 17.13 53.32 22.52 276.25 +11.6%	Part-time 0.00 - 11.00 - 19.54 19.54 19.54 10.66 4.50 61.19 +3.2% ar 2004	Full-time 16.52 99.19 - 5.50 2.50 0.63 97.69 60.31 17.13 53.32 22.52 375.31 -2.3% Fall + Wir	Part-time 7.34 - 37.44 - 19.54 12.06 3.43 10.66 4.50 94.97 +8.2% tter:	Full-time 16.52 99.19 - 5.50 2.50 0.63 97.69 60.31 17.13 53.32 22.52 375.31 -2.3% Full-time Part-time	Part-time 7.34 - 37.44 - - 19.54 12.06 3.43 310.66 4.50 94.97 +8.2% 750.62 189.94
University College Literary & Athletic Society Students' Administrative Council Association of Part-time Undergraduate Students Arts & Science Students' Union U of T Community Radio The Varsity Athletics & Recreation Hart House Health Service Student Services Student Affairs Total Change From Previous Year	Full-time 0.00 25.75 - 5.50 2.50 0.63 99.64 61.52 17.13 54.39 22.97 290.03 +5.0%	Part-time 0.00 - 14.14 - 19.93 12.30 3.43 10.88 4.59 65.27 +6.7% er 2005	Full-time 16.52 105.94 - 5.50 2.50 0.63 99.64 61.52 17.13 54.39 22.97 386.74 +3.0% Fall + Wir Fall	Part-time 7.34 - 67.33 - 19.93 12.30 3.43 10.88 4.59 125.80 +32.5% tter: 2005	Full-time 16.52 105.94 - 5.50 2.50 0.63 99.64 61.52 17.13 54.39 22.97 386.74 +3.0% Full-time Part-time Winte	Part-time 7.34 - 67.33 - 19.93 12.30 3.43 10.88 4.59 125.80 +32.5% 773.48 251.60	Full-time 0.00 16.65 - 5.50 2.50 0.63 97.69 60.31 17.13 53.32 22.52 276.25 +11.6% Full-time	Part-time 0.00 - 11.00 - 19.54 19.54 19.54 10.66 4.50 61.19 +3.2% ar 2004	Full-time 16.52 99.19 - 5.50 2.50 0.63 97.69 60.31 17.13 53.32 22.52 375.31 -2.3% Fall + Wir	Part-time 7.34 - 37.44 - 19.54 12.06 3.43 10.66 4.50 94.97 +8.2% tter:	Full-time 16:52 99.19 - 5:50 2:50 0.63 97.69 60:31 17:13 53:32 22:52 375:31 -2:3% Full-time Part-time Winte	Part-time 7.34 - 37.44 - 19.54 19.54 19.54 19.54 19.54 19.54 19.54 19.54 10.66 4.50 94.97 +8.2% 750.62 189.94
University College Literary & Athletic Society Students' Administrative Council Association of Part-time Undergraduate Students Arts & Science Students' Union U of T Community Radio The Varsity Athletics & Recreation Hart House Health Service Student Services Student Affairs Total Change From Previous Year Woodsworth College	Full-time 0.00 25.75 - 5.50 2.50 0.63 99.64 61.52 17.13 54.39 22.97 290.03 +5.0%	Part-time 0.00 - 14.14 - 19.93 19.93 10.88 4.59 65.27 +6.7% Part-time	Full-time 16.52 105.94 - 5.50 2.50 0.63 99.64 61.52 17.13 54.39 22.97 386.74 +3.0% Fall Full-time	Part-time 7.34 - 67.33 - 19.93 12.30 3.43 10.88 4.59 125.80 +32.5% tter: 2005 Part-time 7.50	Full-time 16.52 105.94 - 5.50 2.50 0.63 99.64 61.52 17.13 54.39 22.97 386.74 +3.0% Full-time Part-time Winte Full-time	Part-time 7.34 - 67.33 - - 19.93 12.30 3.43 10.88 4.59 125.80 +32.5% 773.48 251.60 r 2006 Part-time	Full-time 0.00 16.65 - 5.50 2.50 0.63 97.69 60.31 17.13 53.32 22.52 276.25 +11.6% Full-time	Part-time 0.00 - 11.00 - 19.54 19.54 19.54 19.54 19.66 4.50 61.19 +3.2% er 2004 Part-time	Full-time 16.52 99.19 - 5.50 2.50 0.63 97.69 60.31 17.13 53.32 22.52 375.31 -2.3% Fall + Wir Full-time	Part-time 7.34 - 37.44 - - 19.54 12.06 3.43 10.66 4.50 94.97 +8.2% tter: 2004 Part-time 25.00	Full-time 16:52 99.19 - 5:50 2:50 0.63 97:69 60:31 17:13 53:32 22:52 375:31 -2:3% Full-time Part-time Full-time	Part-time 7.34 - 37.44 - 19.54 12.06 3.43 10.66 4.50 94.97 +8.2% 750.62 189.94 r 2005 Part-time 25.00
University College Literary & Athletic Society Students' Administrative Council Association of Part-time Undergraduate Students Arts & Science Students' Union U of T Community Radio The Varsity Athletics & Recreation Hart House Health Service Student Services Student Affairs Total Change From Previous Year Woodsworth College Woodsworth College Students' Association	Full-time 0.00 25.75 - 5.50 2.57 0.63 99.64 61.52 17.13 54.39 22.97 290.03 +5.0% Summer Full-time 15.00	Part-time 0.00 - 14.14 - 19.93 19.93 10.88 4.59 65.27 +6.7% Part-time	Full-time 16.52 105.94 - 5.50 2.50 0.63 99.64 61.52 17.13 54.39 22.97 386.74 +3.0% Fall Full-time 7.50	Part-time 7.34 - 67.33 - 19.93 12.30 3.43 10.88 4.59 125.80 +32.5% tter: 2005 Part-time 7.50	Full-time 16.52 105.94 - 5.50 2.50 0.63 99.64 61.52 17.13 54.39 22.97 386.74 +3.0% Full-time Part-time Vintee Full-time 7.50	Part-time 7.34 - 67.33 - 19.93 12.30 3.43 10.88 4.59 125.80 +32.5% 773.48 251.60 r 2006 Part-time 7.50	Full-time 0.00 16.65 - 5.50 2.50 0.63 97.69 60.31 17.13 53.32 22.52 276.25 +11.6% Summer Full-time 50.00 16.65	Part-time 0.00 - 11.00 - 19.54 19.54 19.54 19.54 10.66 4.50 61.19 +3.2% er 2004 Part-time 50.00	Full-time 16.52 99.19 - 5.50 2.50 0.63 97.69 60.31 17.13 53.32 22.52 375.31 -2.3% Fall + Wir Full-time 25.00	Part-time 7.34 - 37.44 - - 19.54 12.06 3.43 10.66 4.50 94.97 +8.2% tter: 2004 Part-time 25.00	Full-time 16.52 99.19 - 5.50 2.50 0.63 97.69 60.31 17.13 53.32 22.52 375.31 -2.3% Full-time Part-time Wintee Full-time 25.00	Part-time 7.34 - 37.44 - - 19.54 12.06 3.43 10.66 4.50 94.97 +8.2% 750.62 189.94 r 2005 Part-time 25.00
University College Literary & Athletic Society Students' Administrative Council Association of Part-time Undergraduate Students Arts & Science Students' Union U of T Community Radio The Varsity Athletics & Recreation Hart House Health Service Student Services Student Affairs Total Change From Previous Year Woodsworth College Woodsworth College Students' Association Students' Administrative Council	Full-time 0.00 25.75 - 5.50 2.50 0.63 99.64 61.52 17.13 54.39 22.97 290.03 +5.0% Full-time 15.00 25.75	Part-time 0.00 - 14.14 - 19.93 12.30 3.43 10.88 4.59 65.27 +6.7% - er 2005 Part-time 15.00 -	Full-time 16.52 105.94 - 5.50 2.50 0.63 99.64 61.52 17.13 54.39 22.97 386.74 +3.0% Fall Full-time 7.50 105.94	Part-time 7.34 - 67.33 - 19.93 12.30 3.43 10.88 4.59 125.80 +32.5% nter: 2005 Part-time 7.50 - 67.33	Full-time 16.52 105.94 - 5.50 2.50 0.63 99.64 61.52 17.13 54.39 22.97 386.74 +3.0% Full-time Part-time 7.50 105.94	Part-time 7.34 - 67.33 - 19.93 12.30 3.43 10.88 4.59 125.80 +32.5% 773.48 251.60 Part-time 7.50 - 67.33	Full-time 0.00 16.65 - 5.50 2.50 0.63 97.69 60.31 17.13 53.32 22.52 276.25 +11.6% Summer Full-time 50.00 16.65	Part-time 0.00 - 11.00 - 19.54 12.06 3.43 10.66 4.50 61.19 +3.2% er 2004 Part-time 50.00	Full-time 16.52 99.19 - 5.50 2.50 0.63 97.69 60.31 17.13 53.32 22.52 375.31 -2.3% Fall + Wir Fall 52.00 99.19	Part-time 7.34 - 37.44 - - 19.54 12.06 3.43 10.66 4.50 94.97 +8.2% tter: 2004 Part-time 25.00 -	Full-time 16:52 99.19 - 5:50 2:50 97.69 60:31 17:13 53:32 22:52 375:31 -2.3% Full-time Part-time Winte Full-time 25:00 99.19	Part-time 7.34 - 37.44 - 19.54 12.06 3.43 10.66 4.50 94.97 +8.2% 750.62 189.94 r 2005 Part-time 25.00
University College Literary & Athletic Society Students' Administrative Council Association of Part-time Undergraduate Students Arts & Science Students' Union U of T Community Radio The Varsity Athletics & Recreation Hart House Health Service Student Services Student Affairs Total Change From Previous Year Woodsworth College Woodsworth College Students' Association Students' Administrative Council Association of Part-time Undergraduate Students	Full-time 0.00 25.75 - 5.50 0.63 99.64 61.52 17.13 54.39 22.97 290.03 +5.0% Summer Full-time 15.00 25.75 -	Part-time 0.00 - 14.14 - 19.93 12.30 3.43 10.88 4.59 65.27 +6.7% - er 2005 Part-time 15.00 -	Full-time 16.52 105.94 - 5.50 2.50 0.63 99.64 61.52 17.13 54.39 22.97 386.74 +3.0% Fall + Wir Full-time 7.50 105.94 -	Part-time 7.34 - 67.33 - 19.93 12.30 3.43 10.88 4.59 125.80 +32.5% nter: 2005 Part-time 7.50 - 67.33 - - - - - - - - - - - - -	Full-time 16.52 105.94 - 5.50 2.50 0.63 99.64 61.52 17.13 54.39 22.97 386.74 +3.0% Full-time Part-time 7.50 105.94 -	Part-time 7.34 - 67.33 - 19.93 12.30 3.43 10.88 4.59 125.80 +32.5% 773.48 251.60 Part-time 7.34 251.60 - 67.33 - - 67.33 - - - - - - - - - - - - -	Full-time 0.00 16.65 - 5.50 2.50 0.63 97.69 60.31 17.13 53.32 22.52 276.25 +11.6% Summe Full-time 50.00 16.65 -	Part-time 0.00 - 11.00 - 19.54 12.06 3.43 10.66 4.50 61.19 +3.2% er 2004 Part-time 50.00	Full-time 16.52 99.19 - 5.50 2.50 0.63 97.69 60.31 17.13 53.32 22.52 375.31 -2.3% Fall + Wir Full-time 25.00 99.19 -	Part-time 7.34 - 37.44 - - 19.54 12.06 3.43 10.66 4.50 94.97 +8.2% tter: 2004 Part-time 25.00 -	Full-time 16.52 99.19 - 5.50 2.50 0.63 97.69 60.31 17.13 53.32 22.52 375.31 -2.3% Full-time Part-time 25.00 99.19 - -	Part-time 7.34 - 37.44 - 19.54 12.06 3.43 10.66 4.50 94.97 +8.2% 750.62 189.94 r 2005 Part-time 25.000 - 37.44
University College Literary & Athletic Society Students' Administrative Council Association of Part-time Undergraduate Students Arts & Science Students' Union U of T Community Radio The Varsity Athletics & Recreation Hart House Health Service Student Services Student Services Student Affairs Total Change From Previous Year Woodsworth College Woodsworth College Students' Association Students' Administrative Council Association of Part-time Undergraduate Students Arts & Science Students' Union U of T Community Radio	Full-time 0.00 25.75 - 5.50 0.63 99.64 61.52 17.13 54.39 22.97 290.03 +5.0% Summe Full-time 15.00 25.75 - 5.50	Part-time 0.00 - 14.14 - - 19.93 12.30 3.43 10.88 4.59 65.27 +6.7% er 2005 Part-time 15.00 - 14.14 - - - - - - - - - - - - -	Full-time 16.52 105.94 - 5.50 2.50 0.63 99.64 61.52 17.13 54.39 22.97 386.74 +3.0% Fall + Wir Full-time 7.50 105.94 - 5.50	Part-time 7.34 - 67.33 - 19.93 12.30 3.43 10.88 4.59 125.80 +32.5% nter: 2005 Part-time 67.33 - - 67.33 - - - - - - - - - - - - -	Full-time 16.52 105.94 - 5.50 2.50 0.63 99.64 61.52 17.13 54.39 22.97 386.74 +3.0% Full-time Part-time Vinte Full-time 7.50 105.94 - 5.50	Part-time 7.34 - 67.33 - 19.93 12.30 3.43 10.88 4.59 125.80 +32.5% 773.48 251.60 Part-time 7.500 Part-time 67.33 - - - - - - - - - - - - -	Full-time 0.00 16.65 - 5.50 2.50 0.63 97.69 60.31 17.13 53.32 22.52 276.25 +11.6% Summe Full-time 50.00 16.65 - 5.50	Part-time 0.00 - 11.00 - 19.54 12.06 3.43 10.66 4.50 61.19 +3.2% Part-time 50.00 - 11.00 - - - - - - - - - - - - -	Full-time 16.52 99.19 - 5.50 0.63 97.69 60.31 17.13 53.32 22.52 375.31 -2.3% Fall + Wir Full-time 25.00 99.19 - 5.50	Part-time 7.34 - 37.44 - - 19.54 12.06 3.43 10.66 4.50 94.97 +8.2% tter: 2004 Part-time 25.00 -	Full-time 16.52 99.19 - 5.50 2.50 0.63 97.69 60.31 17.13 53.32 22.52 375.31 -2.3% Full-time Part-time Full-time 25.00 99.19 - 5.50	Part-time 7.34 - 37.44 - 19.54 12.06 3.43 10.66 4.50 94.97 +8.2% 750.62 189.94 r 2005 Part-time 25.000 - 37.44
University College Literary & Athletic Society Students' Administrative Council Association of Part-time Undergraduate Students Arts & Science Students' Union U of T Community Radio The Varsity Athletics & Recreation Hart House Health Service Student Services Student Services Student Affairs Total Change From Previous Year Woodsworth College Woodsworth College Students' Association Students' Administrative Council Association of Part-time Undergraduate Students Arts & Science Students' Union U of T Community Radio The Varsity	Full-time 0.00 25.75 - 5.50 2.50 0.63 99.64 61.52 17.13 54.39 22.97 290.03 +5.0% Summe Full-time 15.00 25.75 - 5.50 2.50 0.63	Part-time 0.00 - 14.14 - 19.93 12.30 3.43 10.88 4.59 65.27 +6.7% Part-time 15.00 - 14.14 - - 14.14 - - - - - - - - - - - - -	Full-time 16.52 105.94 - 5.50 2.50 0.63 99.64 61.52 17.13 54.39 22.97 386.74 +3.0% Fall Full-time 7.50 105.94 - 5.50 2.50 0.63	Part-time 7.34 - 67.33 - 19.93 12.30 3.43 10.88 4.59 125.80 +32.5% ter: 2005 Part-time 67.33 - 67.33 - - 67.33 - - - - - - - - - - - - -	Full-time 16.52 105.94 - 5.50 2.50 0.63 99.64 61.52 17.13 54.39 22.97 386.74 +3.0% Full-time Part-time 7.50 105.94 - 5.50 2.50 0.63	Part-time 7.34 - 67.33 - 19.93 12.30 3.43 10.88 4.59 125.80 +32.5% 773.48 251.60 Part-time 67.33 - 67.33 - - - - - - - - - - - - -	Full-time 0.00 16.65 2.50 0.63 97.69 60.31 17.13 53.32 22.52 276.25 +11.6% Summe Full-time 50.00 16.65 - 5.50 2.50 0.63	Part-time 0.00 - 11.00 - 19.54 12.06 3.43 10.66 4.50 61.19 +3.2% Part-time 50.00 - 11.00 - - 11.00 - - - - - - - - - - - - -	Full-time 16.52 99.19 - 5.50 2.50 0.63 97.69 96.0.31 17.13 53.32 22.52 375.31 -2.3% Fall + Wir Full-time 25.00 99.19 - 5.50 2.50 0.63	Part-time 7.34 - 37.44 - 19.54 12.06 3.43 10.66 4.50 94.97 +8.2% tter: 2004 Part-time 237.44 - 37.44 - - 37.44 - - - - - - - - - - - - -	Full-time 16.52 99.19 - 5.50 2.50 0.63 97.69 60.31 17.13 53.32 22.52 375.31 -2.3% Full-time Part-time Vinte Full-time 25.00 99.19 - 5.50 2.50 0.63	Part-time 7.34 - 37.44 - - - - - - - - - - - - - - - - - -
University College Literary & Athletic Society Students' Administrative Council Association of Part-time Undergraduate Students Arts & Science Students' Union U of T Community Radio The Varsity Athletics & Recreation Hart House Health Service Student Services Student Services Student Affairs Total Change From Previous Year Woodsworth College Woodsworth College Students' Association Students' Administrative Council Association of Part-time Undergraduate Students Arts & Science Students' Union U of T Community Radio The Varsity Athletics & Recreation	Full-time 0.00 25.75 - 5.50 2.50 0.63 99.64 61.52 17.13 54.39 22.97 290.03 +5.0% Summer Full-time 15.00 25.75 - 5.50 2.50 0.63 99.64	Part-time 0.00 - 14.14 - 19.93 12.30 3.43 10.88 4.59 65.27 +6.7% Part-time 15.00 - 14.14 - - 14.19 - - - 14.59 - - - - - - - - - - - - -	Full-time 16.52 105.94 - 5.50 2.50 0.63 99.64 61.52 17.13 54.39 22.97 386.74 +3.0% Fall + Wir Full-time 7.50 105.94 - 5.50 2.50 0.63 99.64	Part-time 7.34 - 67.33 - 19.93 12.30 3.43 10.88 4.59 125.80 +32.5% tter: 2005 Part-time 7.50 - 67.33 - - 19.93	Full-time 16.52 105.94 - 5.50 2.50 0.63 99.64 61.52 17.13 54.39 22.97 386.74 +3.0% Full-time Part-time 7.50 105.94 - 5.50 2.50 0.63 99.64	Part-time 7.34 - 67.33 - 19.93 12.30 3.43 10.88 4.59 125.80 +32.5% 773.48 251.60 Part-time 7.50 - 67.33 - - 19.93	Full-time 0.00 16.65 - 5.50 2.50 0.63 97.69 60.31 17.13 53.32 22.52 276.25 +11.6% Summe Full-time 50.00 16.65 - 5.50 2.50 0.63 97.69	Part-time 0.00 - 11.00 - 19.54 12.06 3.43 10.66 4.50 61.19 +3.2% Part-time 50.00 - 11.00 - 11.00 - 11.00	Full-time 16.52 99.19 - 5.50 2.50 0.63 97.69 60.31 17.13 53.32 22.52 375.31 -2.3% Fall + Wir Full-time 25.00 99.19 - 5.50 2.50 0.63 97.69	Part-time 7.34 - 37.44 - - 19.54 12.06 3.43 10.66 4.50 94.97 +8.2% tter: 2004 Part-time 25.00 - 37.44 - - 37.44 - - 19.54	Full-time 16.52 99.19 - 5.50 2.50 0.63 97.69 60.31 17.13 53.32 22.52 375.31 -2.3% Full-time Part-time Vinte Full-time 25.00 99.19 - 5.50 2.50 0.63 97.69	Part-time 7.34 37.44
University College Literary & Athletic Society Students' Administrative Council Association of Part-time Undergraduate Students Arts & Science Students' Union U of T Community Radio The Varsity Athletics & Recreation Hart House Health Service Student Services Student Services Student Affairs Total Change From Previous Year Woodsworth College Woodsworth College Students' Association Students' Administrative Council Association of Part-time Undergraduate Students Arts & Science Students' Union U of T Community Radio The Varsity Athletics & Recreation Hart House	Summe 5.50 2.50 0.63 99.64 61.52 17.13 54.39 22.97 290.03 +5.0% Summe Full-time 15.00 25.75 - 5.50 2.50 0.63 99.64 61.52	Part-time 0.00 - 14.14 - 19.93 12.30 3.43 10.88 4.59 65.27 +6.7% Part-time 15.00 - 14.14 - - 19.93 12.30	Full-time 16.52 105.94 - 5.50 2.50 0.63 99.64 61.52 17.13 54.39 22.97 386.74 +3.0% Fall + Wir Full-time 7.50 0.63 99.64 61.52	Part-time 7.34 - 67.33 - 19.93 12.30 3.43 10.88 4.59 125.80 +32.5% tter: 2005 Part-time 7.50 - 67.33 - 19.93 12.30	Full-time 16.52 105.94 - 5.50 2.50 0.63 99.64 61.52 17.13 54.39 22.97 386.74 +3.0% Full-time Part-time Winte Full-time 0.63 9.9.4 0.50 0.63 99.64 61.52	Part-time 7.34 - 67.33 - 19.93 12.300 *32.5% 773.48 251.60 Part-time 7.500 - 67.33 - 19.93 12.30	Full-time 0.00 16.65 - 5.50 2.50 0.63 97.69 60.31 17.13 53.32 22.52 276.25 +11.6% Summe Full-time 50.00 16.65 - 5.00 16.65 - 5.00 16.63 97.69 60.31	Part-time 0.00 - 11.00 - 19.54 12.06 3.43 10.66 4.50 61.19 +3.2% Part-time 50.00 - 11.00 - 11.00 - 19.54 12.06	Full-time 16.52 99.19 - 5.50 2.50 0.63 97.69 60.31 17.13 53.32 22.52 375.31 -2.3% Fall + Wir Full-time 25.00 99.19 - 5.00 2.50 0.63 97.69 60.31	Part-time 7.34 - 37.44 - 19.54 12.06 3.43 10.66 4.50 94.97 +8.2% tter: 2004 Part-time 25.00 - 37.44 - - 19.54 12.06	Full-time 16.52 99.19 - 5.50 2.50 0.63 97.69 60.31 17.13 53.32 22.52 375.31 -2.3% Full-time Part-time 25.00 99.19 - - 2.50 0.63 97.69 60.31	Part-time 7.34 37.44
University College Literary & Athletic Society Students' Administrative Council Association of Part-time Undergraduate Students Arts & Science Students' Union U of T Community Radio The Varsity Athletics & Recreation Hart House Health Service Student Services Student Services Student Affairs Total Change From Previous Year Woodsworth College Woodsworth College Students' Association Students' Administrative Council Association of Part-time Undergraduate Students Arts & Science Students' Union U of T Community Radio The Varsity Athletics & Recreation Hart House Health Service	Full-time 0.00 25.75 - 5.50 2.50 0.63 99.64 61.52 17.13 54.39 22.97 290.03 +5.0% Summe Full-time 15.00 25.75 - 5.50 2.50 0.63 99.64 61.52 17.13	Part-time 0.00 - 14.14 - 19.93 12.30 3.43 10.88 4.59 65.27 +6.7% Part-time 15.00 - 14.14 - 19.93 12.30 3.43	Full-time 16.52 105.94 - 5.50 2.50 0.63 99.64 61.52 17.13 54.39 22.97 386.74 +3.0% Fall + Wir Fall Full-time 7.50 105.94 - 5.50 0.63 99.64 61.52 17.13	Part-time 7.34 - 67.33 - 19.93 12.300 3.43 10.88 4.59 125.80 +32.5% tter: 2005 Part-time 7.50 - 67.33 - 19.93 12.30 3.43	Full-time 16.52 105.94 - 5.50 2.50 0.63 99.64 61.52 17.13 54.39 22.97 386.74 +3.0% Full-time Part-time Winte Full-time 7.50 0.63 99.64 61.52 17.13	Part-time 7.34 - 67.33 - 19.93 12.300 3.433 10.88 4.59 125.80 +32.5% 773.48 251.60 Part-time 7.50 - 67.33 - 19.93 12.30 3.43	Full-time 0.00 16.65 - 5.50 2.50 0.63 97.69 60.31 17.13 53.32 22.52 276.25 +11.6% Summe Full-time 50.00 16.65 - 5.50 2.50 0.63 97.69 60.31 17.13	Part-time 0.00 - 11.00 - 19.54 12.06 3.43 10.66 4.50 61.19 +3.2% Part-time 50.00 - 11.00 - 11.00 - 11.00 - 1.00 - - - - - - - - - - - - -	Full-time 16.52 99.19 - 5.50 2.50 0.63 97.69 60.31 17.13 53.32 22.52 375.31 -2.3% Fall + Wir Full-time 25.00 99.19 - 5.50 2.50 0.63 97.69 60.31 17.13	Part-time 7.34 - 37.44 - 19.54 12.06 3.43 10.66 4.50 94.97 +8.2% tter: 2004 Part-time 25.00 - 37.44 - - 37.44 - - 19.54 12.06 3.43	Full-time 16:52 99.19 - 5.50 2.50 0.63 97.69 60.31 17.13 53.32 22.52 375.31 -2.3% Full-time Part-time 25.00 99.19 - 5.50 2.500 99.19 - 5.50 2.500 99.19 - 5.50 2.500 96.31 97.69 60.31 17.13	Part-time 7.34 37.44
University College Literary & Athletic Society Students' Administrative Council Association of Part-time Undergraduate Students Arts & Science Students' Union U of T Community Radio The Varsity Athletics & Recreation Hart House Health Service Student Services Student Services Student Affairs Total Change From Previous Year Woodsworth College Woodsworth College Students' Association Students' Administrative Council Association of Part-time Undergraduate Students Arts & Science Students' Union U of T Community Radio The Varsity Athletics & Recreation Hart House Health Service Student Services	Full-time 0.00 25.75 - 5.50 0.63 99.64 61.52 17.13 54.39 22.97 290.03 +5.0% Summe Full-time 15.00 25.75 - 5.50 2.50 0.63 99.64 61.52 17.13 54.39	Part-time 0.00 - 14.14 - 19.93 12.30 3.43 10.88 4.59 65.27 +6.7% - 14.14 - 15.00 - 14.14 - 19.93 12.30 3.43 10.88 - - - - - - - - - - - - -	Full-time 16.52 105.94 - 5.50 2.50 0.63 99.64 61.52 17.13 54.39 22.97 386.74 +3.0% Fall + Wir Full-time 7.50 105.94 - 5.50 2.50 0.63 99.64 61.52 17.13 54.39	Part-time 7.34 - 67.33 - 19.93 12.30 3.43 10.88 4.59 125.80 +32.5% tter: 2005 Part-time 7.50 - 67.33 - 19.93 12.30 3.43 10.88	Full-time 16.52 105.94 - 5.50 2.50 0.63 99.64 61.52 17.13 54.39 22.97 386.74 +3.0% Full-time Part-time 7.50 105.94 - 5.50 2.50 0.63 99.64 61.52 17.13 54.39	Part-time 7.34 - 67.33 - 19.93 12.30 3.43 10.88 4.59 125.80 +32.5% 773.48 251.60 r 2006 Part-time 7.50 - 67.33 - 19.93 12.30 3.43 10.88 251.60 - 19.93 12.30 3.43 10.88 - - - - - - - - - - - - -	Full-time 0.00 16.65 - 5.50 2.50 0.63 97.69 60.31 17.13 53.32 22.52 276.25 +11.6% Summe Full-time 50.00 16.65 - 5.50 2.50 0.63 97.69 60.31 17.13 53.32	Part-time 0.00 - 11.00 - 19.54 12.06 3.43 10.66 4.50 61.19 +3.2% er 2004 Part-time 50.00 - 11.00 - 11.00 - - - - - - - - - - - - -	Full-time 16.52 99.19 - 5.50 2.50 0.63 97.69 60.31 17.13 53.32 22.52 375.31 -2.3% Fall + Wir Full-time 25.00 99.19 - 5.50 2.50 0.63 97.69 60.31 17.13 5.322 - 5.50 0.63 97.69 60.31 17.13 5.322 - 5.50 0.63 97.69 60.31 17.13 5.322 - 5.50 0.63 97.69 60.31 17.13 5.322 - 5.50 0.63 97.69 60.31 17.13 5.322 - 5.50 1.50 - 5.50 1.50 - 5.50 1.50 - 5.50 1.50 - 5.322 - 5.322 - 5.322 - 5.50 - 5.322 - 5.322 - 5.50 - 5.322 - 5.322 - 5.322 - 5.50 - 5.322 - 5.50 - 5.322 - 5.50 - 5.322 - 5.322 - 5.50 - 5.322 - 5.322 - 5.322 - 5.50 - 5.322 - 5.50 - 5.322 - 5.50 - 5.322 - 5.50 - 5.50 - 5.50 - 5.50 - 5.50 - 5.50 - 5.50 - 5.50 - 5.50 - 5.50 - 5.50 - 5.50 - 5.50 - 5.50 - 5.50 - 5.50 - 5.50 - 5.322 - 5.50 - 5.322 - 5.50 - 5.322 - 5.50 - 5.322 - 5.50 - 5.322 - 5.50 - 5.322 - 5.50 - 5.322 - 5.50 - 5.322 - 5.50 - 5.322 - 5.50 - 5.322 - 5.50 -	Part-time 7.34 - 37.44 - - 19.54 12.06 3.43 10.66 4.50 94.97 +8.2% tter: 2004 Part-time 25.00 - 37.44 - - 19.54 12.06 3.43 10.66 4.50 94.97 +8.2% 10.66 3.43 10.66 1.56 1	Full-time 16.52 99.19 - 5.50 2.50 0.63 97.69 60.31 17.13 53.32 22.52 375.31 -2.3% Full-time Part-time Part-time 25.00 99.19 - 5.50 2.50 0.63 97.69 60.31 17.13 53.32	Part-time 7.34 37.44 - 37.44 - 19.54 12.00 3.43 10.66 4.56 94.93 +8.2% 750.62 189.99 r 2005 Part-time 25.00 - 37.44 - - - - - - - - - - - - -
University College Literary & Athletic Society Students' Administrative Council Association of Part-time Undergraduate Students Arts & Science Students' Union U of T Community Radio The Varsity Athletics & Recreation Hart House Health Service Student Services Student Affairs Total Change From Previous Year Woodsworth College Woodsworth College Students' Association Students' Administrative Council Association of Part-time Undergraduate Students Arts & Science Students' Union U of T Community Radio The Varsity Athletics & Recreation Hart House Health Service Student Services Student Services Student Services Student Services Student Services Student Services Student Affairs	Full-time 0.00 25.75 - 5.50 0.63 99.64 61.52 17.13 54.39 22.97 290.03 +5.0% Summe Full-time 15.00 25.75 - 5.50 2.50 0.63 99.64 61.52 17.13 99.64 61.52 17.13 54.39 22.97	Part-time 0.00 - 14.14 - - 19.93 12.30 3.43 10.88 4.59 65.27 +6.7% - 14.14 - 15.00 - 14.14 - - 19.93 12.30 3.43 10.88 4.59 - - - - - - - - - - - - -	Full-time 16.52 105.94 - 5.50 2.50 0.63 99.64 61.52 17.13 54.39 22.97 386.74 +3.0% Fall + Wir Full-time 7.50 105.94 - 5.50 2.50 0.63 99.64 61.52 17.13 54.39 22.97	Part-time 7.34 - 67.33 - - 19.93 12.30 3.43 10.88 4.59 125.80 +32.5% nter: 2005 Part-time 7.50 - 67.33 - - 19.93 12.30 3.43 10.88 4.59 2005 Part-time 7.50 - 67.33 - - 19.93 12.80 - 12.80 - 12.80 - 12.80 - 12.80 - 12.80 - 12.80 - 12.80 - 12.80 - 12.80 - - - - - - - - - - - - -	Full-time 16.52 105.94 - 5.50 2.50 0.63 99.64 61.52 17.13 54.39 22.97 386.74 +3.0% Full-time Part-time 7.50 105.94 - 5.50 2.50 0.63 99.64 61.52 17.13 54.39 22.97	Part-time 7.34 - 67.33 - - 19.93 12.30 3.43 10.88 4.59 125.80 +32.5% 773.48 251.60 Part-time 7.50 - 67.33 - - 19.93 12.30 3.43 10.88 4.59 251.60 - 7.50 - 67.33 - - 19.93 12.30 3.43 10.88 4.59 - - - - - - - - - - - - -	Full-time 0.00 16.65 - 5.50 2.50 0.63 97.69 60.31 17.13 53.32 22.52 276.25 +11.6% Summe Full-time 50.00 16.65 - 5.50 2.50 0.63 97.69 60.31 17.13 53.32 22.52	Part-time 0.00 - 11.00 - 19.54 12.06 3.43 10.66 4.50 61.19 +3.2% er 2004 Part-time 50.00 - 11.00 - 11.00 - - - - - - - - - - - - -	Full-time 16.52 99.19 - 5.50 2.50 0.63 97.69 60.31 17.13 53.32 22.52 375.31 -2.3% Fall + Wir Fall Full-time 25.00 99.19 - 5.50 2.50 0.63 97.69 60.31 17.13 53.32 22.52	Part-time 7.34 - 37.44 - - 19.54 12.06 3.43 10.66 4.50 94.97 +8.2% tter: 2004 Part-time 25.00 - 37.44 - - 19.54 12.06 3.43 10.66 4.50 94.97 +8.2% - - - - - - - - - - - - -	Full-time 16.52 99.19 - 5.50 2.50 0.63 97.69 60.31 17.13 53.32 22.52 375.31 -2.3% Full-time Part-time Part-time 25.00 99.19 - 5.50 2.50 0.63 97.69 60.31 17.13 53.32 22.52	Part-time 7.34 37.44 - - 19.54 12.06 3.43 10.66 4.55 Part-time 25.00 - 37.44 - - - - - - - - - - - - -
University College Literary & Athletic Society Students' Administrative Council Association of Part-time Undergraduate Students Arts & Science Students' Union U of T Community Radio The Varsity Athletics & Recreation Hart House Health Service Student Services Student Affairs Total Change From Previous Year Woodsworth College Woodsworth College Students' Association Students' Administrative Council Association of Part-time Undergraduate Students Arts & Science Students' Union U of T Community Radio The Varsity Athletics & Recreation Hart House Health Service Student Services Student Services Student Services Student Services Student Services Student Services Student Services Student Affairs Total	Full-time 0.00 25.75 - 5.50 0.63 99.64 61.52 17.13 54.39 22.97 290.03 +5.0% Summe Full-time 15.00 25.75 - 5.50 2.50 0.63 99.64 61.52 17.13 54.39 22.97 305.03	Part-time 0.00 - 14.14 - 19.93 12.30 3.43 10.88 4.59 65.27 +6.7% - 14.14 - 15.00 - 14.14 - 19.93 12.30 3.43 10.88 4.59 - 9 - 19.93 12.30 - - - - - - - - - - - - -	Full-time 16.52 105.94 - 5.50 2.50 0.63 99.64 61.52 17.13 54.39 22.97 386.74 +3.0% Fall + Wir Full-time 7.50 105.94 - 5.50 2.50 0.63 99.64 61.52 17.13 54.39 22.97 377.72	Part-time 7.34 - 67.33 - 19.93 12.30 3.43 10.88 4.59 125.80 +32.5% nter: 2005 Part-time 7.50 - 67.33 - 19.93 12.30 3.43 10.88 4.59 125.96 - 125.96	Full-time 16.52 105.94 - 5.50 2.50 0.63 99.64 61.52 17.13 54.39 22.97 386.74 +3.0% Full-time Part-time 7.50 105.94 - 5.50 2.50 0.63 99.64 61.52 17.13 54.39 22.97 377.72	Part-time 7.34 - 67.33 - 19.93 12.30 3.43 10.88 4.59 125.80 +32.5% 773.48 251.60 r 2006 Part-time 7.50 - 67.33 - 19.93 12.30 3.43 10.88 4.59 125.96 125.96	Full-time 0.00 16.65 - 5.50 2.50 0.63 97.69 60.31 17.13 53.32 22.52 276.25 +11.6% Summe Full-time 50.00 16.65 - 5.50 2.50 0.63 97.69 60.31 17.13 53.32 22.52 326.25	Part-time 0.00 - 11.00 - 19.54 12.06 3.43 10.66 4.50 61.19 +3.2% Part-time 50.00 - 11.00 - 19.54 12.64 3.43 10.66 4.50 - 11.00 - 19.54 12.64 3.43 10.66 4.50 - 11.00 - 11.00 - 11.00 - 11.00 - 11.00 - 11.00 - - - - - - - - - - - - -	Full-time 16.52 99.19 - 5.50 2.50 0.63 97.69 60.31 17.13 53.32 22.52 375.31 -2.3% Fall + Wir Fall Full-time 25.00 99.19 - 5.50 2.50 0.63 97.69 60.31 17.13 53.32 22.52 383.79	Part-time 7.34 - 37.44 - - 19.54 12.06 3.43 10.66 4.50 94.97 +8.2% tter: 2004 Part-time 25.00 - 37.44 - 19.54 19.54 19.54 19.54 10.66 4.50 - 19.54 10.66 4.50 - - - 19.54 10.66 4.50 - - - - - - - - - - - - -	Full-time 16.52 99.19 - 5.50 2.50 0.63 97.69 60.31 17.13 53.32 22.52 375.31 -2.3% Full-time Part-time Vinte Full-time 25.00 99.19 - 5.50 2.50 0.63 97.69 60.31 17.13 53.32 22.52 383.79	Part-time 7.34
University College Literary & Athletic Society Students' Administrative Council Association of Part-time Undergraduate Students Arts & Science Students' Union U of T Community Radio The Varsity Athletics & Recreation Hart House Health Service Student Services Student Affairs Total Change From Previous Year Woodsworth College Woodsworth College Students' Association Students' Administrative Council Association of Part-time Undergraduate Students Arts & Science Students' Union U of T Community Radio The Varsity Athletics & Recreation Hart House Health Service Student Services Student Services Student Services Student Services Student Services Student Services Student Affairs	Full-time 0.00 25.75 - 5.50 0.63 99.64 61.52 17.13 54.39 22.97 290.03 +5.0% Summe Full-time 15.00 25.75 - 5.50 2.50 0.63 99.64 61.52 17.13 99.64 61.52 17.13 54.39 22.97	Part-time 0.00 - 14.14 - - 19.93 12.30 3.43 10.88 4.59 65.27 +6.7% - 14.14 - 15.00 - 14.14 - - 19.93 12.30 3.43 10.88 4.59 - - - - - - - - - - - - -	Full-time 16.52 105.94 - 5.50 2.50 0.63 99.64 61.52 17.13 54.39 22.97 386.74 +3.0% Fall Full-time 7.50 105.94 - 5.50 2.50 0.63 99.64 61.52 17.13 54.39 22.97 377.72 -1.6%	Part-time 7.34 - 67.33 - 19.93 12.30 3.43 10.88 4.59 125.80 +32.5% nter: 2005 Part-time 7.50 - 67.33 - - 19.93 12.30 3.43 10.88 4.59 125.80 +32.5% nter: 2005 - 67.33 - 12.30 3.43 10.88 4.59 125.80 - 125.80 - 19.93 12.30 3.43 10.88 4.59 125.80 - 19.93 - 12.30 - - - - - - - - - - - - -	Full-time 16.52 105.94 - 5.50 2.50 0.63 99.64 61.52 17.13 54.39 22.97 386.74 +3.0% Full-time Part-time 7.50 105.94 - 5.50 2.50 0.63 99.64 61.52 17.13 54.39 22.97 377.72 -1.6%	Part-time 7.34 - 67.33 - 19.93 12.30 3.43 10.88 4.59 125.80 +32.5% 773.48 251.60 Part-time 7.348 251.60 - 67.33 - - 67.33 12.30 3.43 10.88 4.59 125.96 +32.5% - - 19.93 12.30 3.43 - - - - - - - - - - - - -	Full-time 0.00 16.65 2.50 0.63 97.69 60.31 17.13 53.32 22.52 276.25 +11.6% Summe Full-time 50.00 16.65 2.50 0.63 97.69 60.31 17.13 53.32 22.52 326.25 +9.7%	Part-time 0.00 - 11.00 - 19.54 12.06 3.43 10.66 4.50 61.19 +3.2% er 2004 Part-time 50.00 - 11.00 - 11.00 - - - - - - - - - - - - -	Full-time 16.52 99.19 - 5.50 2.50 0.63 97.69 60.31 17.13 53.32 22.52 375.31 -2.3% Fall + Wir Fall Full-time 25.00 99.19 - 5.50 2.50 0.63 97.69 60.31 17.13 53.32 22.52 383.79 -2.2%	Part-time 7.34 - 37.44 - 19.54 12.06 3.43 10.66 4.50 94.97 +8.2% nter: 2004 Part-time 2004 - 37.44 - - 19.54 12.06 3.43 10.66 4.50 94.97 +8.2% 19.54 12.06 3.43 10.66 4.50 94.97 - - - - - - - - - - - - -	Full-time 16.52 99.19 - 5.50 2.50 0.63 97.69 60.31 17.13 53.32 22.52 375.31 -2.3% Full-time Part-time Vinte Full-time 25.00 99.19 - 5.50 2.50 0.63 97.69 60.31 17.13 53.32 22.52 383.79 -2.2%	Part-time 7.34 7.34 - 37.44 - - 19.55 12.06 3.43 10.66 4.55 94.91 +8.2% 750.62 189.94 r 2005 Part-time - - - - - - - - - - - - -
University College Literary & Athletic Society Students' Administrative Council Association of Part-time Undergraduate Students Arts & Science Students' Union U of T Community Radio The Varsity Athletics & Recreation Hart House Health Service Student Services Student Affairs Total Change From Previous Year Woodsworth College Woodsworth College Students' Association Students' Administrative Council Association of Part-time Undergraduate Students Arts & Science Students' Union U of T Community Radio The Varsity Athletics & Recreation Hart House Health Service Student Services Student Affairs Total	Full-time 0.00 25.75 - 5.50 0.63 99.64 61.52 17.13 54.39 22.97 290.03 +5.0% Summe Full-time 15.00 25.75 - 5.50 2.50 0.63 99.64 61.52 17.13 54.39 22.97 305.03	Part-time 0.00 - 14.14 - 19.93 12.30 3.43 10.88 4.59 65.27 +6.7% - 14.14 - 15.00 - 14.14 - 19.93 12.30 3.43 10.88 4.59 - 9 - 19.93 12.30 - - - - - - - - - - - - -	Full-time 16.52 105.94 - 5.50 2.50 0.63 99.64 61.52 17.13 54.39 22.97 386.74 +3.0% Fall + Wir Full-time 7.50 105.94 - 5.50 2.50 0.63 99.64 61.52 17.13 54.39 22.97 377.72	Part-time 7.34 - 67.33 - 19.93 12.30 3.43 10.88 4.59 125.80 +32.5% nter: 2005 Part-time 7.50 - 67.33 - - 19.93 12.30 3.43 10.88 4.59 125.80 +32.5% nter: 2005 - 67.33 - 12.30 3.43 10.88 4.59 125.80 - 125.80 - 19.93 12.30 3.43 10.88 4.59 125.80 - 19.93 - 12.30 - - - - - - - - - - - - -	Full-time 16.52 105.94 - 5.50 2.50 0.63 99.64 61.52 17.13 54.39 22.97 386.74 +3.0% Full-time Part-time 7.50 105.94 - 5.50 2.50 0.63 99.64 61.52 17.13 54.39 22.97 377.72	Part-time 7.34 - 67.33 - 19.93 12.30 3.43 10.88 4.59 125.80 +32.5% 773.48 251.60 r 2006 Part-time 7.50 - 67.33 - 19.93 12.30 3.43 10.88 4.59 125.96 125.96	Full-time 0.00 16.65 2.50 2.50 0.63 97.69 60.31 17.13 53.32 22.52 276.25 +11.6% Summe Full-time 5.00 16.65 - 5.50 2.50 0.63 97.69 60.31 17.13 53.32 22.52 37.69 60.31 17.13 53.32 22.52 37.69 60.31 17.13 53.32 22.52 37.69 60.31 17.13 53.32 22.52 37.69 60.31 17.13 53.32 22.52 37.69 60.31 17.13 53.32 22.52 37.69 60.31 17.13 53.32 22.52 37.69 60.31 17.13 53.32 22.52 37.69 60.31 17.13 53.32 22.52 37.69 60.31 17.13 53.32 22.52 37.69 60.31 17.13 53.32 22.52 37.69 60.31 17.13 53.32 22.52 37.69 60.31 17.13 53.32 22.52 37.69 60.31 17.13 53.32 22.52 37.69 60.31 17.13 53.32 22.52 37.69 57.79 57.7	Part-time 0.00 - 11.00 - 19.54 12.06 3.43 10.66 4.50 61.19 +3.2% Part-time 50.00 - 11.00 - 19.54 12.64 3.43 10.66 4.50 - 11.00 - 19.54 12.64 3.43 10.66 4.50 - 11.00 - 11.00 - 11.00 - 11.00 - 11.00 - 11.00 - - - - - - - - - - - - -	Full-time 16.52 99.19 - 5.50 2.50 0.63 97.69 60.31 17.13 53.32 22.52 375.31 -2.3% Fall + Wir Fall Full-time 25.00 99.19 - 5.50 2.50 0.63 97.69 60.31 17.13 53.32 22.52 383.79	Part-time 7.34 - 37.44 - 19.54 12.06 3.43 10.66 4.50 94.97 +8.2% nter: 2004 Part-time 2004 - 37.44 - - 19.54 12.06 3.43 10.66 4.50 94.97 +8.2% 19.54 12.06 3.43 10.66 4.50 94.97 - - - - - - - - - - - - -	Full-time 16.52 99.19 - 5.50 2.50 0.63 97.69 60.31 17.13 53.32 22.52 375.31 -2.3% Full-time Part-time Vinte Full-time 25.00 99.19 - 5.50 2.50 0.63 97.69 60.31 17.13 53.32 22.52 383.79	Part-time 7.34 37.44

ARTS AND SCIENCE DIVISIONS (continued)

	Summ	er 2005	Fall	2005	Winte	r 2006	Summe	er 2004	Fall	2004	Winte	r 2005
	Full-time	Part-time	Full-time	Part-time	Full-time	Part-time	Full-time	Part-time	Full-time	Part-time	Full-time	Part-time
Erindale College Student Union	43.13	0.00	43.33	0.00	43.33	0.00	43.13	0.00	43.13	0.00	43.13	0.00
The Medium	0.00	0.00	3.63	1.21	3.63	1.21	0.00	0.00	3.63	1.21	3.63	1.21
U of T at Mississauga Athletics Council	2.77	2.77	4.30	1.39	4.30	1.39	2.77	2.77	4.30	1.39	4.30	1.39
Erindale Part-time Undergraduate Students	0.00	17.60	0.00	8.80	0.00	8.80	0.00	17.60	0.00	8.80	0.00	8.80
VIBE - Radio Erindale	2.00	0.00	2.00	0.00	2.00	0.00	2.00	0.00	2.00	0.00	2.00	0.00
Students' Administrative Council	23.50	-	103.69	-	103.69	-	16.90	-	96.94	-	96.94	-
Association of Part-time Undergraduate Students	-	14.14	-	67.33	-	67.33	-	11.00	-	37.44	-	37.44
U of T Community Radio	0.50	-	0.50	-	0.50	-	0.50	-	0.50	-	0.50	-
The Varsity	0.63	-	0.63	-	0.63	-	0.63	-	0.63	-	0.63	-
Centre for Physical Education	68.04	13.61	68.04	13.61	68.04	13.61	51.00	10.20	51.00	10.20	51.00	10.20
Athletics Building Levy	13.66	2.73	13.66	2.73	13.66	2.73	13.26	2.65	13.26	2.65	13.26	2.65
Athletics & Recreation	12.48	2.50	12.48	2.50	12.48	2.50	12.24	2.45	12.24	2.45	12.24	2.45
Hart House	1.88	0.38	1.88	0.38	1.88	0.38	1.84	0.37	1.84	0.37	1.84	0.37
Health Service	18.15	3.63	18.15	3.63	18.15	3.63	17.50	3.50	17.50	3.50	17.50	3.50
Student Services	99.20	19.84	99.20	19.84	99.20	19.84	111.78	22.36	111.78	22.36	111.78	22.36
Total	285.94	77.20	371.49	121.42	371.49	121.42	273.55	72.90	358.75	90.37	358.75	90.37
Change From Previous Year	+4.5%	+5.9%	+3.6%	+34.4%	+3.6%	+34.4%	+8.9%	+0.8%	-4.7%	+7.0%	-4.7%	+7.0%
			Fall + Wir	nter:	Full-time	742.98			Fall + Wir	nter:	Full-time	717.50
					Part-time	242.84					Part-time	180.74
University of Toronto at Scarborough	Summ	er 2005	Fall	2005	Winte	r 2006	Summe	er 2004	Fall	2004	Winte	r 2005
		Part-time			Full-time						Full-time	
Scarborough Campus Students' Council	65.33	10.92	146.49	11.22	146.49	11.22	42.21	10.76	138.77	10.92	138.77	10.92
Scarborough Campus Students' Press (The Underground)	0.00	0.00	3.50	0.00	3.50	0.00	0.00	0.00	2.50	0.00	2.50	0.00
Scarborough College Athletic Association	0.00	0.00	3.50	0.00	3.50	0.00	0.00	0.00	3.50	0.00	3.50	0.00
Scarborough Campus Coummunity Radio (CSCR)	0.00	0.00	2.00	0.00	2.00	0.00	0.00	0.00	2.00	0.00	2.00	0.00
	0.00											
Students' Administrative Council	0.00	-	-	-	-	-	14.90	-	-	-	-	-
Students' Administrative Council Association of Part-time Undergraduate Students	0.00	- 14.14	_	- 67.33	_	- 67.33	14.90 -	- 11.00	-	- 37.44	_	- 37.44
		- 14.14 -	- - 0.50	- 67.33 -		- 67.33 -		– 11.00 –		- 37.44 -		- 37.44 -
Association of Part-time Undergraduate Students	-				-	- 67.33 - -	-		-	-	-	- 37.44 - -
Association of Part-time Undergraduate Students U of T Community Radio	- 0.50	-	0.50	-	- 0.50	-	- 0.50	-	– 0.50	-	– 0.50 0.63	- 37.44 - - 16.29
Association of Part-time Undergraduate Students U of T Community Radio The Varsity	– 0.50 0.63	-	0.50 0.63		– 0.50 0.63	-	– 0.50 0.63	-	– 0.50 0.63	-	– 0.50 0.63 81.46	-
Association of Part-time Undergraduate Students U of T Community Radio The Varsity Scarborough College Athletic Fee	– 0.50 0.63 83.90	- - 16.78	0.50 0.63 83.90	- - 16.78	– 0.50 0.63 83.90	– – 16.78	– 0.50 0.63 81.46	- - 16.29	– 0.50 0.63 81.46	- - 16.29	– 0.50 0.63 81.46	- - 16.29
Association of Part-time Undergraduate Students U of T Community Radio The Varsity Scarborough College Athletic Fee Athletics & Recreation	0.50 0.63 83.90 12.48	– – 16.78 2.50	0.50 0.63 83.90 12.48	– – 16.78 2.50	0.50 0.63 83.90 12.48	– – 16.78 2.50	- 0.50 0.63 81.46 12.24	- 16.29 2.45	0.50 0.63 81.46 12.24	- - 16.29 2.45	0.50 0.63 81.46 12.24 1.84	- - 16.29 2.45
Association of Part-time Undergraduate Students U of T Community Radio The Varsity Scarborough College Athletic Fee Athletics & Recreation Hart House	- 0.50 0.63 83.90 12.48 1.88	– 16.78 2.50 0.38	0.50 0.63 83.90 12.48 1.88	– 16.78 2.50 0.38	0.50 0.63 83.90 12.48 1.88	– 16.78 2.50 0.38	– 0.50 0.63 81.46 12.24 1.84	- 16.29 2.45 0.37	0.50 0.63 81.46 12.24 1.84	- 16.29 2.45 0.37	- 0.50 0.63 81.46 12.24 1.84 38.00	- 16.29 2.45 0.37
Association of Part-time Undergraduate Students U of T Community Radio The Varsity Scarborough College Athletic Fee Athletics & Recreation Hart House Health Service	0.50 0.63 83.90 12.48 1.88 39.14	– 16.78 2.50 0.38 7.83	0.50 0.63 83.90 12.48 1.88 39.14	– 16.78 2.50 0.38 7.83	0.50 0.63 83.90 12.48 1.88 39.14	– 16.78 2.50 0.38 7.83	0.50 0.63 81.46 12.24 1.84 38.00	- 16.29 2.45 0.37 7.60	- 0.50 0.63 81.46 12.24 1.84 38.00	- 16.29 2.45 0.37 7.60 17.32	0.50 0.63 81.46 12.24 1.84 38.00 86.59	- 16.29 2.45 0.37 7.60 17.32
Association of Part-time Undergraduate Students U of T Community Radio The Varsity Scarborough College Athletic Fee Athletics & Recreation Hart House Health Service Student Services	- 0.50 0.63 83.90 12.48 1.88 39.14 105.61	- 16.78 2.50 0.38 7.83 21.12	0.50 0.63 83.90 12.48 1.88 39.14 105.61	– 16.78 2.50 0.38 7.83 21.12	0.50 0.63 83.90 12.48 1.88 39.14 105.61	- 16.78 2.50 0.38 7.83 21.12	0.50 0.63 81.46 12.24 1.84 38.00 86.59	- 16.29 2.45 0.37 7.60 17.32	0.50 0.63 81.46 12.24 1.84 38.00 86.59	- 16.29 2.45 0.37 7.60 17.32	0.50 0.63 81.46 12.24 1.84 38.00 86.59 368.03	- 16.29 2.45 0.37 7.60
Association of Part-time Undergraduate Students U of T Community Radio The Varsity Scarborough College Athletic Fee Athletics & Recreation Hart House Health Service Student Services Total	- 0.50 0.63 83.90 12.48 1.88 39.14 105.61 309.47	- 16.78 2.50 0.38 7.83 21.12 73.67	0.50 0.63 83.90 12.48 1.88 39.14 105.61 399.63	- 16.78 2.50 0.38 7.83 21.12 127.16 +37.6%	0.50 0.63 83.90 12.48 1.88 39.14 105.61 399.63	– 16.78 2.50 0.38 7.83 21.12 127.16	0.50 0.63 81.46 12.24 1.84 38.00 86.59 278.37	- 16.29 2.45 0.37 7.60 17.32 65.79	- 0.50 0.63 81.46 12.24 1.84 38.00 86.59 368.03	- 16.29 2.45 0.37 7.60 17.32 92.39 +7.4%	0.50 0.63 81.46 12.24 1.84 38.00 86.59 368.03	- 16.29 2.45 0.37 7.60 17.32 92.39

ARTS AND SCIENCE DIVISIONS - Federated Colleges

St. Michael's College	Summe	er 2005	Fall	2005	Winte	r 2006	Summe	er 2004	Fall	2004	Winte	r 2005
	Full-time	Part-time	Full-time	Part-time	Full-time	Part-time	Full-time	Part-time	Full-time	Part-time	Full-time	Part-time
St. Michael's College Student Union	0.00	0.00	14.00	10.50	14.00	10.50	0.00	0.00	14.00	10.50	14.00	10.50
The Mike	0.00	0.00	2.60	1.50	2.60	1.50	0.00	0.00	2.60	1.50	2.60	1.50
College Fee	-	-	97.50	48.75	97.50	48.75	-	-	97.50	48.75	97.50	48.75
Campaign Fee	-	-	15.00	15.00	15.00	15.00	-	-	15.00	15.00	15.00	15.00
Students' Administrative Council	25.75	-	105.94	-	105.94	-	16.65	-	99.19	-	99.19	-
Association of Part-time Undergraduate Students	-	14.14	-	67.33	-	67.33	-	11.00	-	37.44	-	37.44
Arts & Science Students' Union	5.50	-	5.50	-	5.50	-	5.50	-	5.50	-	5.50	-
U of T Community Radio	2.50	-	2.50	-	2.50	-	2.50	-	2.50	-	2.50	-
The Varsity	0.63	-	0.63	-	0.63	-	0.63	-	0.63	-	0.63	-
Athletics & Recreation	99.64	19.93	99.64	19.93	99.64	19.93	97.69	19.54	97.69	19.54	97.69	19.54
Hart House	61.52	12.30	61.52	12.30	61.52	12.30	60.31	12.06	60.31	12.06	60.31	12.06
Health Service	17.13	3.43	17.13	3.43	17.13	3.43	17.13	3.43	17.13	3.43	17.13	3.43
Student Services	54.39	10.88	54.39	10.88	54.39	10.88	53.32	10.66	53.32	10.66	53.32	10.66
Student Affairs	22.97	4.59	22.97	4.59	22.97	4.59	22.52	4.50	22.52	4.50	22.52	4.50
Total	290.03	65.27	499.32	194.21	499.32	194.21	276.25	61.19	487.89	163.38	487.89	163.38
Change From Previous Year	+5.0%	+6.7%	+2.3%	+18.9%	+2.3%	+18.9%	+11.6%	+3.2%	-1.7%	+4.6%	-1.7%	+4.6%
			Fall + Wir	iter:	Full-time	998.64			Fall + Wir	nter:	Full-time	975.78
					Part-time	388.42					Part-time	326.76

ARTS AND SCIENCE DIVISIONS - Federated Colleges (Continued)

Trinity College	Summ	er 2005	Fall	2005	Winte	r 2006	Summ	er 2004	Fall	2004	Winte	r 2005
	Full-time	Part-time	Full-time	Part-time	Full-time	Part-time	Full-time	Part-time	Full-time	Part-time	Full-time	Part-time
Trinity College Meetings	0.00	0.00	42.67	42.67	42.68	42.68	0.00	0.00	44.17	44.17	44.18	44.18
College Fee	-	-	128.00	64.00	128.00	64.00	-	-	125.00	62.50	125.00	62.50
Students' Administrative Council	25.75	-	105.94	-	105.94	-	16.65	-	99.19	-	99.19	-
Association of Part-time Undergraduate Students	-	14.14	-	67.33	-	67.33	-	11.00	-	37.44	-	37.44
Arts & Science Students' Union	5.50	-	5.50	-	5.50	-	5.50	-	5.50	-	5.50	-
U of T Community Radio	2.50	-	2.50	-	2.50	-	2.50	-	2.50	-	2.50	-
The Varsity	0.63	-	0.63	-	0.63	-	0.63	-	0.63	-	0.63	-
Athletics & Recreation	99.64	19.93	99.64	19.93	99.64	19.93	97.69	19.54	97.69	19.54	97.69	19.54
Hart House	61.52	12.30	61.52	12.30	61.52	12.30	60.31	12.06	60.31	12.06	60.31	12.06
Health Service	17.13	3.43	17.13	3.43	17.13	3.43	17.13	3.43	17.13	3.43	17.13	3.43
Student Services	54.39	10.88	54.39	10.88	54.39	10.88	53.32	10.66	53.32	10.66	53.32	10.66
Student Affairs	22.97	4.59	22.97	4.59	22.97	4.59	22.52	4.50	22.52	4.50	22.52	4.50
Total	290.03	65.27	540.89	225.13	540.90	225.14	276.25	61.19	527.96	194.30	527.97	194.31
Change From Previous Year	+5.0%	+6.7%	+2.4%	+15.9%	+2.4%	+15.9%	+11.6%	+3.2%	-1.1%	+4.8%	-1.1%	+4.8%
			Fall + Wir	nter:	Full-time	1,081.79			Fall + Wi	nter:	Full-time	1,055.93
					Part-time	450.27					Part-time	388.61
Victoria College	Summe	er 2005	Fall	2005	Winte	r 2006	Summ	er 2004	Fall	2004	Winte	r 2005
Victoria College										2004 Part-time		
Victoria College Victoria University Students' Administrative Council				Part-time 17.67	Full-time 28.38	Part-time		Part-time	Full-time 27.63	Part-time 16.93	Full-time 27.63	Part-time
ç	Full-time	Part-time	Full-time	Part-time	Full-time	Part-time	Full-time	Part-time	Full-time	Part-time 16.93	Full-time 27.63	Part-time
Victoria University Students' Administrative Council	Full-time	Part-time	Full-time 28.37	Part-time 17.67	Full-time 28.38	Part-time 17.68	Full-time 0.00	Part-time	Full-time 27.63	Part-time 16.93 15.00	Full-time 27.63	Part-time 16.93
Victoria University Students' Administrative Council Victoria Unviersity Student Services Fee	Full-time 0.00 -	Part-time 0.00 –	Full-time 28.37 45.00	Part-time 17.67	Full-time 28.38 45.00	Part-time 17.68	Full-time 0.00 –	Part-time 0.00 –	Full-time 27.63 45.00 99.19	Part-time 16.93 15.00	Full-time 27.63 45.00	Part-time 16.93
Victoria University Students' Administrative Council Victoria Unviersity Student Services Fee Students' Administrative Council	Full-time 0.00 -	Part-time 0.00 –	Full-time 28.37 45.00 105.94	Part-time 17.67 15.00	Full-time 28.38 45.00 105.94	Part-time 17.68 15.00	Full-time 0.00 - 16.65	Part-time 0.00 - 11.00	Full-time 27.63 45.00 99.19	Part-time 16.93 15.00 	Full-time 27.63 45.00 99.19	Part-time 16.93 15.00 –
Victoria University Students' Administrative Council Victoria Unviersity Student Services Fee Students' Administrative Council Association of Part-time Undergraduate Students	Full-time 0.00 - 25.75 -	Part-time 0.00 - 14.14	Full-time 28.37 45.00 105.94	Part-time 17.67 15.00 - 67.33	Full-time 28.38 45.00 105.94 –	Part-time 17.68 15.00	Full-time 0.00 - 16.65 -	Part-time 0.00 – 11.00 –	Full-time 27.63 45.00 99.19	Part-time 16.93 15.00 - 37.44 -	Full-time 27.63 45.00 99.19 –	Part-time 16.93 15.00 –
Victoria University Students' Administrative Council Victoria Unviersity Student Services Fee Students' Administrative Council Association of Part-time Undergraduate Students Arts & Science Students' Union	Full-time 0.00 - 25.75 - 5.50	Part-time 0.00 – 14.14 –	Full-time 28.37 45.00 105.94 5.50	Part-time 17.67 15.00 - 67.33 -	Full-time 28.38 45.00 105.94 - 5.50	Part-time 17.68 15.00	Full-time 0.00 16.65 5.50	Part-time 0.00 - 11.00 - -	Full-time 27.63 45.00 99.19 - 5.50	Part-time 16.93 15.00 - 37.44 - -	Full-time 27.63 45.00 99.19 - 5.50	Part-time 16.93 15.00 –
Victoria University Students' Administrative Council Victoria Unviersity Student Services Fee Students' Administrative Council Association of Part-time Undergraduate Students Arts & Science Students' Union U of T Community Radio	Full-time 0.00 - 25.75 - 5.50 2.50	Part-time 0.00 - 14.14 - -	Full-time 28.37 45.00 105.94 - 5.50 2.50	Part-time 17.67 15.00 - 67.33 -	Full-time 28.38 45.00 105.94 - 5.50 2.50	Part-time 17.68 15.00	Full-time 0.00 - 16.65 - 5.50 2.50	Part-time 0.00 - 11.00 - - -	Full-time 27.63 45.00 99.19 - 5.50 2.50 0.63	Part-time 16.93 15.00 - 37.44 - -	Full-time 27.63 45.00 99.19 - 5.50 2.50 0.63	Part-time 16.93 15.00 –
Victoria University Students' Administrative Council Victoria Unviersity Student Services Fee Students' Administrative Council Association of Part-time Undergraduate Students Arts & Science Students' Union U of T Community Radio The Varsity	Full-time 0.00 - 25.75 - 5.50 2.50 0.63	Part-time 0.00 - 14.14 - - -	Full-time 28.37 45.00 105.94 - 5.50 2.50 0.63	Part-time 17.67 15.00 - 67.33 - - -	Full-time 28.38 45.00 105.94 - 5.50 2.50 0.63	Part-time 17.68 15.00 	Full-time 0.00 - 16.65 - 5.50 2.50 0.63	Part-time 0.00 - 11.00 - - -	Full-time 27.63 45.00 99.19 5.50 2.50 0.63 97.69	Part-time 16.93 15.00 - 37.44 - - - 19.54	Full-time 27.63 45.00 99.19 5.50 2.50 0.63 97.69	Part-time 16.93 15.00
Victoria University Students' Administrative Council Victoria Unviersity Student Services Fee Students' Administrative Council Association of Part-time Undergraduate Students Arts & Science Students' Union U of T Community Radio The Varsity Athletics & Recreation	Full-time 0.00 - 25.75 5.50 2.50 0.63 99.64	Part-time 0.00 - 14.14 - - - 19.93	Full-time 28.37 45.00 105.94 5.50 2.50 0.63 99.64	Part-time 17.67 15.00 - 67.33 - - - - 19.93	Full-time 28.38 45.00 105.94 5.50 2.50 0.63 99.64	Part-time 17.68 15.00 - 67.33 - - - - 19.93 12.30	Full-time 0.00 - 16.65 5.50 2.50 0.63 97.69	Part-time 0.00 - 11.00 - - - 19.54 12.06	Full-time 27.63 45.00 99.19 - 5.50 2.50 0.63 97.69 60.31	Part-time 16.93 15.00 - 37.44 - - 19.54 12.06	Full-time 27.63 45.00 99.19 - 5.50 2.50 0.63 97.69 60.31	Part-time 16.93 15.00
Victoria University Students' Administrative Council Victoria Unviersity Student Services Fee Students' Administrative Council Association of Part-time Undergraduate Students Arts & Science Students' Union U of T Community Radio The Varsity Athletics & Recreation Hart House	Full-time 0.00 - 25.75 - 5.50 2.50 0.63 99.64 61.52	Part-time 0.00 - 14.14 - - - 19.93 12.30	Full-time 28.37 45.00 105.94 - 5.50 2.50 0.63 99.64 61.52	Part-time 17.67 15.00 - 67.33 - - - 19.93 12.30	Full-time 28.38 45.00 105.94 - 5.50 2.50 0.63 99.64 61.52	Part-time 17.68 15.00 - 67.33 - - - - 19.93 12.30	Full-time 0.00 - 16.65 5.50 2.50 0.63 97.69 60.31	Part-time 0.00 - 11.00 - - - 19.54 12.06	Full-time 27.63 45.00 99.19 - 5.50 2.50 0.63 97.69 60.31 17.13	Part-time 16.93 15.00 - 37.44 - - 19.54 12.06 3.43	Full-time 27.63 45.00 99.19 - 5.50 2.50 0.63 97.69 60.31 17.13	Part-time 16.93 15.00
Victoria University Students' Administrative Council Victoria Unviersity Student Services Fee Students' Administrative Council Association of Part-time Undergraduate Students Arts & Science Students' Union U of T Community Radio The Varsity Athletics & Recreation Hart House Health Service	Full-time 0.00 - 25.75 5.50 2.50 0.63 99.64 61.52 17.13	Part-time 0.00 - 14.14 - - 19.93 12.30 3.43	Full-time 28.37 45.00 105.94 - 5.50 2.50 0.63 99.64 61.52 17.13	Part-time 17.67 15.00 – 67.33 – – 19.93 12.30 3.43	Full-time 28.38 45.00 105.94 - 5.50 2.50 0.63 99.64 61.52 17.13	Part-time 17.68 15.00 - 67.33 - - - - 19.93 12.30 3.43	Full-time 0.00 - 16.65 5.50 2.50 0.63 97.69 60.31 17.13	Part-time 0.00 - 11.00 - - - 19.54 12.06 3.43	Full-time 27.63 45.00 99.19 - 5.50 2.50 0.63 97.69 60.31 17.13 53.32	Part-time 16.93 15.00 - 37.44 - - 19.54 12.06 3.43 10.66	Full-time 27.63 45.00 99.19 - 5.50 2.50 0.63 97.69 60.31 17.13 53.32	Part-time 16.93 15.00
Victoria University Students' Administrative Council Victoria Unviersity Student Services Fee Students' Administrative Council Association of Part-time Undergraduate Students Arts & Science Students' Union U of T Community Radio The Varsity Athletics & Recreation Hart House Health Service Student Services	Full-time 0.00 - 25.75 5.50 2.50 0.63 99.64 61.52 17.13 54.39	Part-time 0.00 - 14.14 - 19.93 12.30 3.43 10.88	Full-time 28.37 45.00 105.94 5.50 2.50 0.63 99.64 61.52 17.13 54.39	Part-time 17.67 15.00 - 67.33 - - 19.93 12.30 3.43 10.88	Full-time 28.38 45.00 105.94 5.50 2.50 0.63 99.64 61.52 17.13 54.39	Part-time 17.68 15.00 67.33 - - 19.93 12.30 3.43 10.88 4.59	Full-time 0.00 - 16.65 5.50 2.50 0.63 97.69 60.31 17.13 53.32	Part-time 0.00 - 11.00 - 19.54 12.06 3.43 10.66 4.50	Full-time 27.63 45.00 99.19 - 5.50 0.63 97.69 60.31 17.13 53.32 22.52	Part-time 16.93 15.00 - 37.44 - 19.54 12.06 3.43 10.66 4.50	Full-time 27.63 45.00 99.19 - 5.50 0.63 97.69 60.31 17.13 53.32 22.52	Part-time 16.93 15.00
Victoria University Students' Administrative Council Victoria Unviersity Student Services Fee Students' Administrative Council Association of Part-time Undergraduate Students Arts & Science Students' Union U of T Community Radio The Varsity Athletics & Recreation Hart House Health Service Student Services Student Affairs	Full-time 0.00 - 25.75 5.50 0.63 99.64 61.52 17.13 54.39 22.97	Part-time 0.00 - 14.14 - 19.93 12.30 3.43 10.88 4.59	Full-time 28.37 45.00 105.94 - 5.50 0.63 99.64 61.52 17.13 54.39 22.97	Part-time 17.67 15.00 67.33 - - 19.93 12.30 3.43 10.88 4.59	Full-time 28.38 45.00 105.94 - 5.50 0.63 99.64 61.52 17.13 54.39 22.97	Part-time 17.68 15.00 - 67.33 - 19.93 12.30 3.43 10.88 4.59 151.14	Full-time 0.00 - 16.65 5.50 0.63 97.69 60.31 17.13 53.32 22.52	Part-time 0.00 - 111.00 - 19.54 12.06 3.43 10.66 4.50 61.19	Full-time 27.63 45.00 99.19 - 5.50 2.50 0.63 97.69 60.31 17.13 53.32 22.52 431.42	Part-time 16.93 15.00 - 37.44 - 19.54 12.06 3.43 10.66 4.50 119.56	Full-time 27.63 45.00 99.19 - 5.50 2.50 0.63 97.69 60.31 17.13 53.32 22.52 431.42	Part-time 16.93 15.00 - 37.44 - - 19.54 12.06 3.43 10.66 4.50
Victoria University Students' Administrative Council Victoria Unviersity Student Services Fee Students' Administrative Council Association of Part-time Undergraduate Students Arts & Science Students' Union U of T Community Radio The Varsity Athletics & Recreation Hart House Health Service Student Services Student Affairs Total	Full-time 0.00 - 25.75 - 5.50 2.50 0.63 99.64 61.52 17.13 54.39 22.97 290.03 +5.0%	Part-time 0.00 - 14.14 - 19.93 12.30 3.43 10.88 4.59 65.27	Full-time 28.37 45.00 105.94 5.50 2.50 0.63 99.64 61.52 17.13 54.39 22.97 443.59	Part-time 17.67 15.00 - 67.33 - 19.93 12.30 3.433 10.88 4.59 151.13 +26.4%	Full-time 28.38 45.00 105.94 - 5.50 2.50 0.63 99.64 61.52 17.13 54.39 22.97 443.60	Part-time 17.68 15.00 - 67.33 - 19.93 12.30 3.43 10.88 4.59 151.14	Full-time 0.000 - 16.655 - 5.500 0.633 97.69 60.31 17.13 53.32 22.52 276.25	Part-time 0.00 - 111.00 - 19.54 12.06 3.43 10.66 4.50 61.19	Full-time 27.63 45.00 99.19 - 5.50 2.50 0.63 97.69 60.31 17.13 53.32 22.52 431.42	Part-time 16.93 15.00 - 37.44 - 19.54 12.06 3.10.66 4.50 119.56 +9.6%	Full-time 27.63 45.00 99.19 - 5.50 2.50 0.63 97.69 60.31 17.13 53.32 22.52 431.42	Part-time 16.93 15.00 - 37.44 - 19.54 12.06 3.43 10.66 4.50 119.56

UNDERGRADUATE PROFESSIONAL DIVISIONS

Applied Science & Engineering	Summ	er 2005	Fall	2005	Winte	r 2006	Summ	er 2004	Fall	2004	Winte	r 2005
	Full-time	Part-time	Full-time	Part-time	Full-time	Part-time	Full-time	Part-time	Full-time	Part-time	Full-time	Part-time
Engineering Society	-	-	104.22	0.00	104.22	0.00	-	-	88.34	0.00	88.34	0.00
Students' Administrative Council	-	-	105.94	-	105.94	-	-	-	99.19	-	99.19	-
Association of Part-time Undergraduate Students	-	-	-	67.33	-	67.33	-	-	-	37.44	-	37.44
U of T Community Radio	-	-	2.50	-	2.50	-	-	-	2.50	-	2.50	-
The Varsity	-	-	0.63	-	0.63	-	-	-	0.63	-	0.63	-
Athletics & Recreation	-	-	99.64	19.93	99.64	19.93	-	-	97.69	19.54	97.69	19.54
Hart House	-	-	61.52	12.30	61.52	12.30	-	-	60.31	12.06	60.31	12.06
Health Service	-	-	17.13	3.43	17.13	3.43	-	-	17.13	3.43	17.13	3.43
Student Services	-	-	54.39	10.88	54.39	10.88	-	-	53.32	10.66	53.32	10.66
Student Affairs	-	-	22.97	4.59	22.97	4.59	-	-	22.52	4.50	22.52	4.50
Total	0.00	0.00	468.94	118.46	468.94	118.46	0.00	0.00	441.63	87.63	441.63	87.63
Change From Previous Year			+6.2%	+35.2%	+6.2%	+35.2%			-1.8%	+9.0%	-1.8%	+9.0%
-	-		Fall + Wir	nter:	Full-time	937.88			Fall + Wir	nter:	Full-time	883.26
					Part-time	236.92					Part-time	175.26
De stiste	C			0005		- 0000	_	0004		0004		- 0005

Dentistry	Summ	er 2005	Fall	2005	Winte	r 2006	Summ	er 2004	Fall	2004	Winte	r 2005
D.D.S.	Full-time	Part-time	Full-time	Part-time	Full-time	Part-time	Full-time	Part-time	Full-time	Part-time	Full-time	Part-time
Dental Students' Society	-	-	15.00	-	15.00	1	-	-	15.00	-	15.00	-
Students' Administrative Council	-	-	105.94	-	105.94	-	-	-	99.19	-	99.19	-
U of T Community Radio	-	-	2.50	-	2.50	-	-	-	2.50	-	2.50	-
The Varsity	-	-	0.63	-	0.63	-	-	-	0.63	-	0.63	-
Athletics & Recreation	-	-	99.64	-	99.64	-	-	-	97.69	-	97.69	-
Hart House	-	-	61.52	-	61.52	-	-	-	60.31	-	60.31	-
Health Service	-	-	17.13	-	17.13	-	-	-	17.13	-	17.13	-
Student Services	-	-	54.39	-	54.39	-	-	-	53.32	-	53.32	-
Student Affairs	-	-	22.97	-	22.97	-	-	-	22.52	-	22.52	-
Total	0.00	0.00	379.72	0.00	379.72	0.00	0.00	0.00	368.29	0.00	368.29	0.00
Change From Previous Year			+3.1%		+3.1%				-2.3%		-2.3%	
			Fall + Wir	nter:	Full-time	759.44			Fall + Wir	nter:	Full-time	736.58
					Part-time	0.00					Part-time	0.00

UNDERGRADUATE PROFESSIONAL DIVISIONS (continued)

Health Administration & Public Health Sciences	Summe	er 2005	Fall	2005	Winte	r 2006	Summ	er 2004	Fall	2004	Winte	r 2005
Degree and Diploma Programs			Full-time								Full-time	
Students' Administrative Council	-	_	105.94	-	105.94	-	_	-	99.19		99.19	-
Association of Part-time Undergraduate Students	_	_	_	67.33	_	67.33	_	_	_	37.44	_	37.44
U of T Community Radio	_	_	2.50	_	2.50	_	_	_	2.50		2.50	_
The Varsity	_	_	0.63	_	0.63	_	_	_	0.63	_	0.63	_
Athletics & Recreation	_	_	99.64	19.93	99.64	19.93	_	_	97.69		97.69	19.54
Hart House			61.52	12.30	61.52	12.30		_	60.31	12.06		12.06
Health Service	-	-	17.13		17.13		_	_			17.13	3.43
	-	-				3.43	-		17.13			
Student Services	-	-	54.39	10.88	54.39	10.88	-	-	53.32			10.66
Student Affairs	-	-	22.97	4.59	22.97	4.59	-	-	22.52		22.52	4.50
Total	0.00	0.00	364.72		364.72	118.46	0.00	0.00	353.29		353.29	87.63
Change From Previous Year			+3.2%	+35.2%	+3.2%	+35.2%			-2.4%		-2.4%	+9.0%
			Fall + Wir	nter:	Full-time	729.44			Fall + Wir	nter:	Full-time	706.58
					Part-time	236.92					Part-time	175.26
Law	Summe	er 2005	Fall	2005	Winte	r 2006	Summ	er 2004	Fall	2004	Winte	r 2005
Undergraduate Programs	Full-time			Part-time		Part-time		Part-time		Part-time		
Students' Law Society	-	-	35.00	-	35.00	-	-	-	35.00	-	35.00	-
Students' Administrative Council	_	_	105.94	_	105.94		_	_	99.19	_	99.19	
U of T Community Radio	_	_	2.50	_	2.50	_	_	_	2.50	_	2.50	_
	_	_	0.63	_	0.63	_	_	_	0.63	_	0.63	_
The Varsity Athletics & Recreation	_			_		_	_	_				_
	-	-	99.64	-	99.64	-	-		97.69		97.69	-
Hart House	-	-	61.52	-	61.52	-	-	-	60.31	-	60.31	-
Health Service	-	-	17.13	-	17.13	-	-	-	17.13	-	17.13	-
Student Services	-	-	54.39	-	54.39	-	-	-	53.32	-	53.32	-
Student Affairs	-	-	22.97	-	22.97	-	-	-	22.52	-	22.52	-
Total	0.00	0.00	399.72	0.00	399.72	0.00	0.00	0.00	388.29	0.00	388.29	0.00
Change From Previous Year			+2.9%		+2.9%				-2.2%		-2.2%	
Half-time program students are charged 50% of full-time fees			Fall + Wir	nter:	Full-time	799.44			Fall + Wir	nter:	Full-time	776.58
Note: First year students are charged an additional SLS Orientation Fee	(COE 00 por 0											
note. I not year students are charged an additional SES Onefilation Fee	(\$25.00 per s	ession)			Part-time	0.00					Part-time	0.00
			Fall	2005				or 2004	Fall	2004		
Medicine	Summe	er 2005		2005	Winte	r 2006		er 2004		2004	Winte	r 2005
Medicine M.D.	Summe		Full-time	2005 Part-time	Winte Full-time	r 2006		er 2004 Part-time	Full-time	2004 Part-time	Winte Full-time	r 2005
Medicine M.D. Medical Society	Summe Full-time –	er 2005 Part-time –	Full-time 29.27	Part-time -	Winte Full-time 29.27	r 2006	Full-time -	Part-time -	Full-time 29.27	Part-time -	Winte Full-time 29.27	r 2005
Medicine M.D. Medical Society Students' Administrative Council	Summe Full-time –	er 2005 Part-time – –	Full-time 29.27 105.94	Part-time - -	Winte Full-time 29.27 105.94	r 2006	Full-time – –	Part-time - -	Full-time 29.27 99.19	Part-time - -	Winte Full-time 29.27 99.19	r 2005
Medicine M.D. Medical Society Students' Administrative Council U of T Community Radio	Summe Full-time – –	er 2005 Part-time – –	Full-time 29.27 105.94 2.50	Part-time - - -	Winte Full-time 29.27 105.94 2.50	r 2006	Full-time - - -	Part-time - - -	Full-time 29.27 99.19 2.50	Part-time – –	Winte Full-time 29.27 99.19 2.50	r 2005
Medicine M.D. Medical Society Students' Administrative Council U of T Community Radio The Varsity	Summe Full-time –	er 2005 Part-time – – – –	Full-time 29.27 105.94 2.50 0.63	Part-time - -	Winte Full-time 29.27 105.94 2.50 0.63	r 2006	Full-time -	Part-time - - -	Full-time 29.27 99.19 2.50 0.63	Part-time – – –	Winte Full-time 29.27 99.19 2.50 0.63	r 2005
Medicine M.D. Medical Society Students' Administrative Council U of T Community Radio The Varsity Athletics & Recreation	Summe Full-time – –	er 2005 Part-time – –	Full-time 29.27 105.94 2.50 0.63 99.64	Part-time - - -	Winte Full-time 29.27 105.94 2.50 0.63 99.64	r 2006	Full-time - - -	Part-time – – – –	Full-time 29.27 99.19 2.50 0.63 97.69	Part-time – – – – –	Winte Full-time 29.27 99.19 2.50 0.63 97.69	r 2005
Medicine M.D. Medical Society Students' Administrative Council U of T Community Radio The Varsity Athletics & Recreation Hart House	Summe Full-time – –	er 2005 Part-time – – – –	Full-time 29.27 105.94 2.50 0.63 99.64 61.52	Part-time - - -	Winte Full-time 29.27 105.94 2.50 0.63 99.64 61.52	r 2006	Full-time -	Part-time - - -	Full-time 29.27 99.19 2.50 0.63 97.69 60.31	Part-time – – –	Winte Full-time 29.27 99.19 2.50 0.63 97.69 60.31	r 2005
Medicine M.D. Medical Society Students' Administrative Council U of T Community Radio The Varsity Athletics & Recreation	Summe Full-time – –	er 2005 Part-time - - - - -	Full-time 29.27 105.94 2.50 0.63 99.64	Part-time – – – – –	Winte Full-time 29.27 105.94 2.50 0.63 99.64	r 2006	Full-time – – – –	Part-time – – – –	Full-time 29.27 99.19 2.50 0.63 97.69	Part-time – – – – –	Winte Full-time 29.27 99.19 2.50 0.63 97.69	r 2005
Medicine M.D. Medical Society Students' Administrative Council U of T Community Radio The Varsity Athletics & Recreation Hart House	Summe Full-time – –	er 2005 Part-time - - - - -	Full-time 29.27 105.94 2.50 0.63 99.64 61.52	Part-time – – – – –	Winte Full-time 29.27 105.94 2.50 0.63 99.64 61.52	r 2006	Full-time – – – –	Part-time – – – – –	Full-time 29.27 99.19 2.50 0.63 97.69 60.31	Part-time	Winte Full-time 29.27 99.19 2.50 0.63 97.69 60.31	r 2005
Medicine M.D. Medical Society Students' Administrative Council U of T Community Radio The Varsity Athletics & Recreation Hart House Health Service	Summe Full-time – –	er 2005 Part-time - - - - -	Full-time 29.27 105.94 2.50 0.63 99.64 61.52 17.13	Part-time – – – – –	Winte Full-time 29.27 105.94 2.50 0.63 99.64 61.52 17.13	r 2006	Full-time – – – –	Part-time	Full-time 29.27 99.19 2.50 0.63 97.69 60.31 17.13	Part-time	Winte Full-time 29.27 99.19 2.50 0.63 97.69 60.31 17.13	r 2005
Medicine M.D. Medical Society Students' Administrative Council U of T Community Radio The Varsity Athletics & Recreation Hart House Health Service Student Services	Summe Full-time – –	er 2005 Part-time - - - - -	Full-time 29.27 105.94 2.50 0.63 99.64 61.52 17.13 54.39	Part-time	Winte Full-time 29.27 105.94 2.50 0.63 99.64 61.52 17.13 54.39	r 2006	Full-time – – – –	Part-time	Full-time 29.27 99.19 2.50 0.63 97.69 60.31 17.13 53.32	Part-time	Winte Full-time 29.27 99.19 2.50 0.63 97.69 60.31 17.13 53.32	r 2005
Medicine M.D. Medical Society Students' Administrative Council U of T Community Radio The Varsity Athletics & Recreation Hart House Health Service Student Services Student Affairs	Summe Full-time 	er 2005 Part-time – – – – – – – – – – – –	Full-time 29.27 105.94 2.50 0.63 99.64 61.52 17.13 54.39 22.97	Part-time	Winte Full-time 29.27 105.94 2.50 0.63 99.64 61.52 17.13 54.39 22.97	r 2006 Part-time 	Full-time	Part-time	Full-time 29.27 99.19 2.50 0.63 97.69 60.31 17.13 53.32 22.52	Part-time	Winte Full-time 29.27 99.19 2.50 0.63 97.69 60.31 17.13 53.32 22.52	r 2005 Part-time – – – – – – – – – –
Medicine M.D. Medical Society Students' Administrative Council U of T Community Radio The Varsity Athletics & Recreation Hart House Health Service Student Services Student Affairs Total	Summe Full-time 	er 2005 Part-time – – – – – – – – – – – –	Full-time 29.27 105.94 2.50 0.63 99.64 61.52 17.13 54.39 22.97 393.99	Part-time	Winte Full-time 29.27 105.94 2.50 0.63 99.64 61.52 17.13 54.39 22.97 393.99	r 2006 Part-time 	Full-time	Part-time	Full-time 29.27 99.19 2.50 0.63 97.69 60.31 17.13 53.32 22.52 382.56	Part-time	Winte Full-time 29.27 99.19 2.50 0.63 97.69 60.31 17.13 53.32 22.52 382.56	r 2005 Part-time – – – – – – – – – –
Medicine M.D. Medical Society Students' Administrative Council U of T Community Radio The Varsity Athletics & Recreation Hart House Health Service Student Services Student Affairs Total	Summe Full-time 	er 2005 Part-time – – – – – – – – – – – –	Full-time 29.27 105.94 2.50 0.63 99.64 61.52 17.13 54.39 22.97 393.99 +3.0%	Part-time	Winte Full-time 29.27 105.94 2.50 0.63 99.64 61.52 17.13 54.39 22.97 393.99 +3.0%	r 2006 Part-time – – – – – – – – – – – – –	Full-time	Part-time	Full-time 29.27 99.19 2.50 0.63 97.69 60.31 17.13 53.32 22.52 382.56 -2.2%	Part-time	Winte Full-time 29.27 99.19 2.500 0.633 97.69 60.31 17.13 53.32 22.52 382.56 -2.2%	r 2005 Part-time – – – – – – – – – – – – –
Medicine M.D. Medical Society Students' Administrative Council U of T Community Radio The Varsity Athletics & Recreation Hart House Health Service Student Services Student Affairs Total Change From Previous Year	Summe Full-time - - - - - - - - - - - - - 0.00	er 2005 Part-time - - - - - - - - - - - - - - - - - - -	Full-time 29.27 105.94 2.50 0.63 99.64 61.52 17.13 54.39 22.97 393.99 +3.0% Fall + Wir	Part-time	Winte Full-time 29.27 105.94 2.50 0.63 99.64 61.52 17.13 54.39 22.97 393.99 +3.0% Full-time Part-time	r 2006 Part-time - - - - - - - - - - - - - - - - 787.98 0.00	Full-time	Part-time	Full-time 29.27 99.19 2.50 0.63 97.69 60.31 17.13 53.32 22.52 382.56 -2.2% Fall + Wir	Part-time	Winte Full-time 29.27 99.19 2.50 0.63 97.69 60.31 17.13 53.32 22.52 382.56 -2.2% Full-time Part-time	r 2005 Part-time - - - - - - - - - - - - - - - - - - -
Medicine M.D. Medical Society Students' Administrative Council U of T Community Radio The Varsity Athletics & Recreation Hart House Health Service Student Services Student Affairs Total Change From Previous Year Medicine	Summe Full-time - - - - - - - - - - - - - - - - - - -	er 2005 Part-time 	Full-time 29.27 105.94 2.50 0.63 99.64 61.52 17.13 54.39 22.97 393.99 +3.0% Fall + Wir	Part-time	Winte Full-time 29.27 105.94 2.50 0.63 99.64 61.52 17.13 54.39 22.97 393.99 +3.0% Full-time Part-time Winte	r 2006 Part-time - - - - - - - - - - - - - - - - - - -	Full-time 	Part-time 	Full-time 29.27 99.19 2.50 0.63 97.69 60.31 17.13 53.32 22.52 382.56 -2.2% Fall + Wir	Part-time	Winte Full-time 29.27 99.19 2.50 0.63 97.69 60.31 17.13 53.32 22.52 382.56 -2.2% Full-time Part-time Winte	r 2005 Part-time
Medicine M.D. Medical Society Students' Administrative Council U of T Community Radio The Varsity Athletics & Recreation Hart House Health Service Student Affairs Total Change From Previous Year Medicine Radiation Sciences	Summe Full-time - - - - - - - - - - - - - - - - - - -	er 2005 Part-time 	Full-time 29.27 105.94 2.50 0.63 99.64 61.52 17.13 54.39 22.97 393.99 +3.0% Fall + Wir Fall Full-time	Part-time 	Winte Full-time 29.27 105.94 2.50 0.63 99.64 61.52 17.13 54.39 22.97 393.99 +3.0% Full-time Part-time Winte Full-time	r 2006 Part-time - - - - - - - - - - - - - - - - - - -	Full-time 	Part-time 	Full-time 29.27 99.19 2.50 0.63 97.69 60.31 17.13 53.32 22.52 382.56 -2.2% Fall + Wir Fall Full-time	Part-time	Winte Full-time 29.27 99.19 2.50 0.63 97.69 60.31 17.13 53.32 22.52 382.56 -2.2% Full-time Part-time Winte Full-time	r 2005 Part-time
Medicine M.D. Medical Society Students' Administrative Council U of T Community Radio The Varsity Athletics & Recreation Hart House Health Service Student Services Student Affairs Total Change From Previous Year Medicine Radiation Sciences Students' Administrative Council	Summe Full-time - - - - - - - - - - - - - - - - - - -	er 2005 Part-time 	Full-time 29.27 105.94 2.50 0.63 99.64 61.52 17.13 54.39 22.97 393.99 +3.0% Fall + Wir Full-time 105.94	Part-time 	Winte Full-time 29.27 105.94 2.50 0.63 99.64 61.52 17.13 54.39 22.97 393.99 +3.0% Full-time Part-time Wintee Full-time 105.94	r 2006 Part-time 	Full-time 	Part-time 	Full-time 29.27 99.19 2.50 0.63 97.69 60.31 17.13 53.32 22.52 382.56 -2.2% Fall + Wir Full-time 99.19	Part-time 	Winte Full-time 29.27 99.19 2.50 0.63 97.69 60.31 17.13 53.32 22.52 382.56 -2.2% Full-time Part-time Winte Full-time 99.19	r 2005 Part-time
Medicine M.D. Medical Society Students' Administrative Council U of T Community Radio The Varsity Athletics & Recreation Hart House Health Service Student Services Student Affairs Total Change From Previous Year Medicine Radiation Sciences Students' Administrative Council U of T Community Radio	Summe Full-time - - - - - - - - - - - - - - - - - - -	er 2005 Part-time 	Full-time 29.27 105.94 2.50 0.63 99.64 61.52 17.13 54.39 22.97 393.99 +3.0% Fall + Wir Full-time 105.94 2.50	Part-time 	Winte Full-time 29.27 105.94 2.50 0.63 99.64 61.52 17.13 54.39 22.97 393.99 +3.0% Full-time Part-time Winte Full-time 105.94 2.50	r 2006 Part-time 	Full-time 	Part-time 	Full-time 29.27 99.19 2.50 0.63 97.69 60.31 17.13 52.52 382.56 -2.2% Fall + Wir Full-time 99.19 2.50	Part-time	Winte Full-time 29.27 99.19 2.50 0.63 97.69 60.31 17.13 53.32 22.52 382.56 -2.2% Full-time Part-time Winte Full-time 99.19 2.50	r 2005 Part-time
Medicine M.D. Medical Society Students' Administrative Council U of T Community Radio The Varsity Athletics & Recreation Hart House Health Service Student Services Student Affairs Total Change From Previous Year Medicine Radiation Sciences Students' Administrative Council U of T Community Radio The Varsity	Summe Full-time - - - - - - - - - - - - - - - - - - -	er 2005 Part-time 	Full-time 29.27 105.94 2.50 0.63 99.64 61.52 17.13 52.97 393.99 +3.0% Fall + Wir Full-time 105.94 2.50 0.63	Part-time 	Winte Full-time 29.27 105.94 2.50 0.63 99.64 61.52 17.13 54.39 22.97 393.99 +3.0% Full-time Part-time 105.94 2.50 0.63	r 2006 Part-time – – – – – – – – – – – – – – – – – – –	Full-time	Part-time 	Full-time 29.27 99.19 2.50 0.63 97.69 60.31 17.13 52.52 382.56 -2.2% Fall + Wir Full-time 99.19 2.50 0.63	Part-time 	Winte Full-time 29.27 99.19 2.50 0.63 97.69 60.31 17.13 53.32 22.52 382.56 -2.2% Full-time Part-time 99.19 2.50 0.63	r 2005 Part-time
Medicine M.D. Medical Society Students' Administrative Council U of T Community Radio The Varsity Athletics & Recreation Hart House Health Service Student Services Student Affairs Total Change From Previous Year Medicine Radiation Sciences Students' Administrative Council U of T Community Radio The Varsity Athletics & Recreation	Summe Full-time - - - - - - - - - - - - - - - - - - -	er 2005 Part-time 	Full-time 29.27 105.94 2.50 0.63 99.64 61.52 17.13 54.39 22.97 393.99 +3.0% Fall + Wir Full-time 105.94 2.50 0.63 99.64	Part-time - - - - - - - - - - - - -	Winte Full-time 29.27 105.94 2.50 0.63 99.64 61.52 17.13 54.39 22.97 393.99 +3.0% Full-time Part-time 105.94 2.50 0.63 99.64	r 2006 Part-time – – – – – – – – – – – – – – – – – – –	Full-time 	Part-time 	Full-time 29.27 99.19 2.50 0.63 97.69 60.31 17.13 53.32 22.52 382.56 -2.2% Fall + Wir Full-time 99.19 2.50 0.63 97.69	Part-time 	Winte Full-time 29.27 99.19 2.50 0.63 97.69 60.31 17.13 53.32 22.52 382.56 -2.2% Full-time Part-time 99.19 2.50 0.63 97.69	r 2005 Part-time
Medicine M.D. Medical Society Students' Administrative Council U of T Community Radio The Varsity Athletics & Recreation Hart House Health Service Student Services Student Affairs Total Change From Previous Year Medicine Radiation Sciences Students' Administrative Council U of T Community Radio The Varsity Athletics & Recreation Hart House	Summe Full-time - - - - - - - - - - - - - - - - - - -	er 2005 Part-time 	Full-time 29.27 105.94 2.50 0.63 99.64 61.52 17.13 52.97 393.99 +3.0% Fall + Wir Full-time 105.94 2.50 0.63	Part-time - - - - - - - - - - - - -	Winte Full-time 29.27 105.94 2.50 0.63 99.64 61.52 17.13 54.39 22.97 393.99 +3.0% Full-time Part-time 105.94 2.50 0.63	r 2006 Part-time – – – – – – – – – – – – – – – – – – –	Full-time 	Part-time 	Full-time 29.27 99.19 2.50 0.63 97.69 60.31 17.13 52.52 382.56 -2.2% Fall + Wir Full-time 99.19 2.50 0.63	Part-time 	Winte Full-time 29.27 99.19 2.50 0.63 97.69 60.31 17.13 53.32 22.52 382.56 -2.2% Full-time Part-time 99.19 2.50 0.63	r 2005 Part-time – – – – – – – – – – – – – – – – – – –
Medicine M.D. Medical Society Students' Administrative Council U of T Community Radio The Varsity Athletics & Recreation Hart House Health Service Student Services Student Affairs Total Change From Previous Year Medicine Radiation Sciences Students' Administrative Council U of T Community Radio The Varsity Athletics & Recreation	Summe Full-time - - - - - - - - - - - - - - - - - - -	er 2005 Part-time 	Full-time 29.27 105.94 2.50 0.63 99.64 61.52 17.13 54.39 22.97 393.99 +3.0% Fall + Wir Full-time 105.94 2.50 0.63 99.64	Part-time - - - - - - - - - - - - -	Winte Full-time 29.27 105.94 2.50 0.63 99.64 61.52 17.13 54.39 22.97 393.99 +3.0% Full-time Part-time 105.94 2.50 0.63 99.64	r 2006 Part-time - - - - - - - - - - - - - - - - - - -	Full-time 	Part-time 	Full-time 29.27 99.19 2.50 0.63 97.69 60.31 17.13 53.32 22.52 382.56 -2.2% Fall + Wir Full-time 99.19 2.50 0.63 97.69	Part-time - - - - - - - - - - - - -	Winte Full-time 29.27 99.19 2.50 0.63 97.69 60.31 17.13 53.32 22.52 382.56 -2.2% Full-time Part-time 99.19 2.50 0.63 97.69	r 2005 Part-time – – – – – – – – – – – – – – – – – – –
Medicine M.D. Medical Society Students' Administrative Council U of T Community Radio The Varsity Athletics & Recreation Hart House Health Service Student Services Student Services Student Affairs Total Change From Previous Year Medicine Radiation Sciences Students' Administrative Council U of T Community Radio The Varsity Athletics & Recreation Hart House	Summe Full-time - - - - - - - - - - - - - - - - - - -	er 2005 Part-time 	Full-time 29.27 105.94 2.50 0.63 99.64 61.52 17.13 54.39 22.97 393.99 +3.0% Fall Full-time 105.94 2.50 0.63 99.64 61.52	Part-time - - - - - - - - - - - - -	Winte Full-time 29.27 105.94 2.50 0.63 99.64 61.52 17.13 54.39 22.97 393.99 +3.0% Full-time Part-time 105.94 2.50 0.63 99.64 105.94 2.50 0.63 99.64 1.52	r 2006 Part-time 	Full-time 	Part-time 	Full-time 29.27 99.19 2.50 0.63 97.69 60.31 17.13 53.32 22.52 382.56 -2.2% Fall + Wir Full-time 99.19 2.50 0.63 97.69 60.31	Part-time 	Winte Full-time 29.27 99.19 2.50 0.63 97.69 60.31 17.13 53.32 22.52 382.56 -2.2% Full-time Part-time 99.19 2.50 0.63 97.69 0.63 97.69 0.63 97.69 60.31	r 2005 Part-time – – – – – – – – – – – – – – – – – – –
Medicine M.D. Medical Society Students' Administrative Council U of T Community Radio The Varsity Athletics & Recreation Hart House Health Service Student Services Student Services Student Affairs Total Change From Previous Year Medicine Radiation Sciences Students' Administrative Council U of T Community Radio The Varsity Athletics & Recreation Hart House Health Service	Summe Full-time - - - - - - - - - - - - - - - - - - -	er 2005 Part-time 	Full-time 29.27 105.94 2.50 0.63 99.64 61.52 17.13 54.39 22.97 393.99 +3.0% Fall + Wir Full-time 105.94 2.50 0.63 99.64 61.52 17.13	Part-time - - - - - - - - - - - - -	Winte Full-time 29.27 105.94 2.50 0.63 99.64 61.52 17.13 54.39 22.97 393.99 +3.0% Full-time Part-time 105.94 2.50 0.63 99.64 10.5.94 2.50 0.63 99.64 61.52 17.13	r 2006 Part-time 	Full-time 	Part-time 	Full-time 29.27 99.19 2.50 0.63 97.69 60.31 17.13 53.32 22.52 382.56 -2.2% Fall Full-time 99.19 2.50 0.63 97.69 0.63 97.69 60.31 17.13	Part-time - - - - - - - - - - - - -	Winte Full-time 29.27 99.19 2.50 0.63 97.69 60.31 17.13 53.32 22.52 382.56 -2.2% Full-time Part-time 99.19 2.50 0.63 97.69 60.31 7.69 60.31 97.69 60.31 97.69 60.31 17.13	r 2005 Part-time – – – – – – – – – – – – – – – – – – –
Medicine M.D. Medical Society Students' Administrative Council U of T Community Radio The Varsity Athletics & Recreation Hart House Health Service Student Services Student Affairs Total Change From Previous Year Medicine Radiation Sciences Student's Administrative Council U of T Community Radio The Varsity Athletics & Recreation Hart House Health Service Student Services	Summe Full-time - - - - - - - - - - - - - - - - - - -	er 2005 Part-time 	Full-time 29.27 105.94 2.50 0.63 99.64 61.52 17.13 54.39 22.97 393.99 +3.0% Fall + Wir Full-time 105.94 2.50 0.63 99.64 61.52 17.13 54.39	Part-time - - - - - - - - - - - - -	Winte Full-time 29.27 105.94 2.50 0.63 99.64 61.52 17.13 54.39 22.97 393.99 +3.0% Full-time Part-time 105.94 2.50 0.63 99.64 61.52 17.13 54.39	r 2006 Part-time 	Full-time 	Part-time	Full-time 29.27 99.19 2.50 0.63 97.69 60.31 17.13 53.32 22.52 382.56 -2.2% Fall + Wir Full-time 99.19 2.50 0.63 97.69 60.31 17.13 53.32 22.52	Part-time 	Winte Full-time 29.27 99.19 2.50 0.63 97.69 60.31 17.13 53.32 22.52 382.56 -2.2% Full-time Part-time 99.19 2.50 0.63 97.69 0.63 97.69 0.63 97.69 0.631 17.13 53.32 22.52	r 2005 Part-time – – – – – – – – – – – – – – – – – – –
Medicine M.D. Medical Society Students' Administrative Council U of T Community Radio The Varsity Athletics & Recreation Hart House Health Service Students Services Student Affairs Total Change From Previous Year Medicine Radiation Sciences Students' Administrative Council U of T Community Radio The Varsity Athletics & Recreation Hart House Health Service Student Services Student Services Student Services Student Affairs Total	Summe Full-time - - - - - - - - - - - - - - - - - - -	er 2005 Part-time -	Full-time 29.27 105.94 2.50 0.63 99.64 61.52 17.13 54.39 22.97 393.99 +3.0% Fall + Wir Fall + Wir Fall + Wir 105.94 2.50 0.63 99.64 61.52 17.13 54.39 22.97 364.72	Part-time 	Winte Full-time 29.27 105.94 2.50 0.63 99.64 61.52 17.13 54.39 22.97 333.99 +3.0% Full-time Part-time Winte Full-time 99.64 6.52 99.64 61.52 17.13 54.39 22.97 364.72	r 2006 Part-time 	Full-time 	Part-time	Full-time 29.27 99.19 2.50 0.63 97.69 60.31 17.13 53.32 22.52 382.56 -2.2% Fall + Wir Full-time 99.19 2.50 0.63 97.69 60.31 17.13 53.32 22.52	Part-time 	Winte Full-time 29.27 99.19 2.50 0.63 97.69 60.31 17.13 53.32 22.52 382.56 -2.2% Full-time Part-time 99.19 2.50 0.63 97.69 0.63 97.69 0.63 97.69 0.63 97.69 0.31 17.13 53.32 22.52 353.29	r 2005 Part-time 0.00 765.12 0.00 r 2005 Part-time
Medicine M.D. Medical Society Students' Administrative Council U of T Community Radio The Varsity Athletics & Recreation Hart House Health Service Student Services Student Services Student Affairs Total Change From Previous Year Medicine Radiation Sciences Students' Administrative Council U of T Community Radio The Varsity Athletics & Recreation Hart House Health Service Students' Administrative Council U of T Community Radio The Varsity Athletics & Recreation Hart House Health Service Student Services Student Affairs Total Change From Previous Year	Summe Full-time - - - - - - - - - - - - - - - - - - -	er 2005 Part-time -	Full-time 29.27 105.94 2.50 0.63 99.64 61.52 17.13 54.39 22.97 393.99 +3.0% Fall + Wir Fall + Wir Fall + Wir 105.94 2.50 0.63 99.64 61.52 17.13 54.39 22.97 364.72	Part-time - - - - - - - - - - - - -	Winte Full-time 29.27 105.94 2.50 0.63 99.64 61.52 17.13 54.39 22.97 393.99 +3.0% Full-time Part-time Winte Full-time 105.94 2.50 0.63 99.64 61.52 17.13 54.39 22.97 364.72 +3.2%	r 2006 Part-time 	Full-time 	Part-time	Full-time 29.27 99.19 2.50 0.63 97.69 60.31 17.13 53.32 22.52 382.56 -2.2% Fall + Wir Full-time 99.19 2.50 0.63 97.69 60.31 17.13 53.32 22.52 353.29	Part-time	Winte Full-time 29.27 99.19 2.50 0.63 97.69 60.31 17.13 53.32 22.52 382.56 -2.2% Full-time Part-time Winte Full-time 99.19 2.50 0.63 97.69 60.31 17.13 53.322 22.52 353.29 -2.4%	r 2005 Part-time
Medicine M.D. Medical Society Students' Administrative Council U of T Community Radio The Varsity Athletics & Recreation Hart House Health Service Student Services Student Affairs Total Change From Previous Year Medicine Radiation Sciences Students' Administrative Council U of T Community Radio The Varsity Athletics & Recreation Hart House Health Service Student Services Student Affairs Total	Summe Full-time - - - - - - - - - - - - - - - - - - -	er 2005 Part-time -	Full-time 29.27 105.94 2.50 0.63 99.64 61.52 17.13 54.39 22.97 393.99 +3.0% Fall + Wir Fall + Wir Fall + Wir 105.94 2.50 0.63 99.64 61.52 17.13 54.39 22.97 364.72	Part-time - - - - - - - - - - - - -	Winte Full-time 29.27 105.94 2.50 0.63 99.64 61.52 17.13 54.39 22.97 333.99 +3.0% Full-time Part-time Winte Full-time 99.64 6.52 99.64 61.52 17.13 54.39 22.97 364.72	r 2006 Part-time 	Full-time	Part-time	Full-time 29.27 99.19 2.50 0.63 97.69 60.31 17.13 53.32 22.52 382.56 -2.2% Fall Full-time 99.19 2.50 0.63 97.69 0.63 97.69 0.63 97.69 60.31 17.13 53.32 22.52 353.29	Part-time	Winte Full-time 29.27 99.19 2.50 0.63 97.69 60.31 17.13 53.32 22.52 382.56 -2.2% Full-time Part-time 99.19 2.50 0.63 97.69 0.63 97.69 0.63 97.69 0.63 97.69 0.31 17.13 53.32 22.52 353.29	r 2005 Part-time – – – – – – – – – – – – – – – – – – –

UNDERGRADUATE PROFESSIONAL DIVISIONS (continued)

	Summe	er 2005	Fall	2005	Winte	r 2006	Summ	er 2004	Fall 2	2004	Winte	r 2005
	Full-time	Part-time	Full-time	Part-time	Full-time	Part-time	Full-time	Part-time	Full-time	Part-time	Full-time	Part-time
Music Undergraduate Association	-	-	7.50	0.00	7.50	0.00	-	-	7.50	0.00	7.50	0.00
Students' Administrative Council	-	-	105.94	-	105.94	-	-	-	99.19	-	99.19	-
Association of Part-time Undergraduate Students	-	-	-	67.33	-	67.33	-	-	-	37.44	-	37.44
U of T Community Radio	-	-	2.50	-	2.50	-	-	-	2.50	-	2.50	-
The Varsity	-	-	0.63	_	0.63	-	_	-	0.63	_	0.63	-
Athletics & Recreation	_	-	99.64	19.93	99.64	19.93	_	_	97.69	19.54	97.69	19.54
Hart House	-	_	61.52	12.30	61.52	12.30	_	-	60.31	12.06	60.31	12.06
Health Service	_	_	17.13	3.43	17.13	3.43	_	_	17.13	3.43	17.13	3.43
Student Services	_	_	54.39	10.88	54.39	10.88	_	_	53.32	10.66		10.66
Student Affairs	_	_	22.97	4.59	22.97	4.59	_	_	22.52	4.50	22.52	4.50
Total	0.00	0.00	372.22	118.46	372.22	118.46	0.00	0.00		87.63	360.79	87.63
Change From Previous Year	0.00	0.00	+3.2%	+35.2%	+3.2%	+35.2%	0.00	0.00	-2.4%	+9.0%	-2.4%	+9.0%
			Fall + Win		Full-time	744.44			Fall + Win		Full-time	721.58
					Part-time	236.92					Part-time	175.26
	-											
Nursing		er 2005	Fall			r 2006		er 2004	Fall 2		Winte	
		Part-time	Full-time		Full-time			Part-time				
Nursing Students' Council	-	-	19.50	1.00	19.50	1.00	-	-	19.50	1.00	19.50	1.00
Students' Administrative Council	-	-	105.94	-	105.94	-	-	-	99.19	-	99.19	-
Association of Part-time Undergraduate Students	-	-	-	67.33	-	67.33	-	-	-	37.44	-	37.44
U of T Community Radio	-	-	2.50	-	2.50	-	-	-	2.50	-	2.50	-
The Varsity	-	-	0.63	-	0.63	-	-	-	0.63	-	0.63	-
Athletics & Recreation	-	-	99.64	19.93	99.64	19.93	-	-	97.69	19.54	97.69	19.54
Hart House	-	-	61.52	12.30	61.52	12.30	-	-	60.31	12.06	60.31	12.06
Health Service	-	-	17.13	3.43	17.13	3.43	-	-	17.13	3.43	17.13	3.43
Student Services	-	-	54.39	10.88	54.39	10.88	-	-	53.32	10.66	53.32	10.66
Student Affairs	-	-	22.97	4.59	22.97	4.59	-	-	22.52	4.50	22.52	4.50
Total	0.00	0.00	384.22	119.46	384.22	119.46	0.00	0.00	372.79	88.63	372.79	88.63
Change From Previous Year			+3.1%	+34.8%	+3.1%	+34.8%			-2.3%	+8.9%	-2.3%	+8.9%
			Fall + Win	ter:	Full-time	768.44			Fall + Win	ter:	Full-time	745.58
					Part-time	238.92					Part-time	177.26
OISE / UT	Summe	er 2005	Fall	2005	Winte	r 2006	Summ	er 2004	Fall 2	2004	Winte	r 2005
B.Ed. and Diploma in Technological Studies	Full-time	Part-time	Full-time	Part-time	Eull time	Part-time	Full-time	Part-time	Full-time	Dort time		Dort time
	T un unic	1 art unic	T un unit	r art-unite	Full-time	i art anno	T un unic	T all-unit	Full-time	Part-time	Full-time	Pan-ume
Student Teachers' Union	-	-	30.00	-	30.00	-	-	-	30.00	-	Full-time 30.00	Pan-ume
Student Teachers' Union Students' Administrative Council	-	- –		- -		- -	-	- -	1			-
	-	-	30.00	-	30.00	- 67.33	-	-	30.00	-	30.00	
Students' Administrative Council	-	-	30.00	-	30.00 105.94	-	-	-	30.00	-	30.00	
Students' Administrative Council Association of Part-time Undergraduate Students	-	-	30.00 105.94 –	- - 67.33	30.00 105.94 –	-		-	30.00 99.19	-	30.00 99.19	
Students' Administrative Council Association of Part-time Undergraduate Students U of T Community Radio	-	-	30.00 105.94 – 2.50	- - 67.33	30.00 105.94 – 2.50	-	-	-	30.00 99.19 2.50	-	30.00 99.19 2.50	
Students' Administrative Council Association of Part-time Undergraduate Students U of T Community Radio The Varsity	-	- - -	30.00 105.94 - 2.50 0.63	- 67.33 - -	30.00 105.94 - 2.50 0.63	- 67.33 -	-	-	30.00 99.19 2.50 0.63	-	30.00 99.19 2.50 0.63	
Students' Administrative Council Association of Part-time Undergraduate Students U of T Community Radio The Varsity Athletics & Recreation	-	- - -	30.00 105.94 2.50 0.63 99.64	- 67.33 - - 19.93	30.00 105.94 - 2.50 0.63 99.64	- 67.33 - 19.93	-	- - - -	30.00 99.19 2.50 0.63 97.69	- - - -	30.00 99.19 2.50 0.63 97.69	
Students' Administrative Council Association of Part-time Undergraduate Students U of T Community Radio The Varsity Athletics & Recreation Hart House	-	- - -	30.00 105.94 2.50 0.63 99.64 61.52 17.13	- 67.33 - 19.93 12.30 3.43	30.00 105.94 2.50 0.63 99.64 61.52 17.13	- 67.33 - 19.93 12.30 3.43			30.00 99.19 2.50 0.63 97.69 60.31 17.13		30.00 99.19 2.50 0.63 97.69 60.31 17.13	
Students' Administrative Council Association of Part-time Undergraduate Students U of T Community Radio The Varsity Athletics & Recreation Hart House Health Service Student Services	-	- - -	30.00 105.94 - 2.50 0.63 99.64 61.52	- 67.33 - 19.93 12.30 3.43 10.88	30.00 105.94 2.50 0.63 99.64 61.52	- 67.33 - 19.93 12.30 3.43 10.88			30.00 99.19 2.50 0.63 97.69 60.31		30.00 99.19 2.50 0.63 97.69 60.31	
Students' Administrative Council Association of Part-time Undergraduate Students U of T Community Radio The Varsity Athletics & Recreation Hart House Health Service Student Services Student Affairs			30.00 105.94 - 2.50 0.63 99.64 61.52 17.13 54.39 22.97	- 67.33 - 19.93 12.30 3.43 10.88 4.59	30.00 105.94 - 2.50 0.63 99.64 61.52 17.13 54.39 22.97	- 67.33 - 19.93 12.30 3.43 10.88 4.59			30.00 99.19 2.50 0.63 97.69 60.31 17.13 53.32 22.52		30.00 99.19 2.50 0.63 97.69 60.31 17.13 53.32 22.52	
Students' Administrative Council Association of Part-time Undergraduate Students U of T Community Radio The Varsity Athletics & Recreation Hart House Health Service Student Affairs Total	-	- - -	30.00 105.94 2.50 0.63 99.64 61.52 17.13 54.39	- 67.33 - 19.93 12.30 3.43 10.88	30.00 105.94 2.50 0.63 99.64 61.52 17.13 54.39	- 67.33 - 19.93 12.30 3.43 10.88			30.00 99.19 2.50 0.63 97.69 60.31 17.13 53.32 22.52		30.00 99.19 2.50 0.63 97.69 60.31 17.13 53.32	<u>-</u> - - - - - - - - - - - - - - - - - -
Students' Administrative Council Association of Part-time Undergraduate Students U of T Community Radio The Varsity Athletics & Recreation Hart House Health Service Student Services Student Affairs			30.00 105.94 - 2.50 0.63 99.64 61.52 17.13 54.39 22.97 394.72	- 67.33 - 19.93 12.30 3.43 10.88 4.59 118.46	30.00 105.94 - 2.50 0.63 99.64 61.52 17.13 54.39 22.97 394.72	- 67.33 - 19.93 12.30 3.43 10.88 4.59			30.00 99.19 2.50 0.63 97.69 60.31 17.13 53.32 22.52 383.29	- - - - - - - - - - - - - - - - - - -	30.00 99.19 2.50 0.63 97.69 60.31 17.13 53.32 22.52 383.29	
Students' Administrative Council Association of Part-time Undergraduate Students U of T Community Radio The Varsity Athletics & Recreation Hart House Health Service Student Affairs Total			30.00 105.94 2.50 0.63 99.64 61.52 17.13 54.39 22.97 394.72 +3.0%	- 67.33 - 19.93 12.30 3.43 10.88 4.59 118.46	30.00 105.94 - 2.50 0.63 99.64 61.52 17.13 54.39 22.97 394.72 +3.0% Full-time		 0.00		30.00 99.19 2.50 0.63 97.69 60.31 17.13 53.32 22.52 383.29 -2.2%	- - - - - - - - - - - - - - - - - - -	30.00 99.19 2.50 0.63 97.69 60.31 17.13 17.13 153.32 22.52 383.29 -2.2% Full-time	
Students' Administrative Council Association of Part-time Undergraduate Students U of T Community Radio The Varsity Athletics & Recreation Hart House Health Service Student Services Student Affairs Total Change From Previous Year			30.00 105.94 - 2.50 99.64 61.52 17.13 54.39 22.97 394.72 +3.0% Fall + Wir	- 67.33 - 19.93 12.30 3.43 10.88 4.59 118.46 ter:	30.00 105.94 - 2.50 0.63 99.64 61.52 17.13 54.39 22.97 394.72 +3.0% Full-time Part-time				30.00 99.19 2.50 0.63 97.69 60.31 17.13 53.32 22.52 383.29 -2.2% Fall + Win	 	30.00 99.19 2.50 0.63 97.69 60.31 17.13 53.32 22.52 383.29 -2.2% Full-time Part-time	- - - - - - - - - - - - - - - - - - -
Students' Administrative Council Association of Part-time Undergraduate Students U of T Community Radio The Varsity Athletics & Recreation Hart House Health Service Student Affairs Total			30.00 105.94 - 2.50 0.63 99.64 61.52 17.13 54.39 22.97 394.72 +3.0% Fall + Win		30.00 105.94 - 2.50 0.63 99.64 61.52 17.13 54.39 22.97 394.72 +3.0% Full-time Part-time Winte				30.00 99.19 2.50 0.63 97.69 60.31 17.13 53.32 22.52 383.29 -2.2% Fall + Win		30.00 99.19 2.50 0.63 97.69 60.31 17.13 53.32 22.52 383.29 -2.2% Full-time Part-time Winter	
Students' Administrative Council Association of Part-time Undergraduate Students U of T Community Radio The Varsity Athletics & Recreation Hart House Health Service Student Services Student Affairs Total Change From Previous Year Pharmacy			30.00 105.94 - 2.50 0.63 99.64 61.52 17.13 54.39 22.97 394.72 +3.0% Fall + Win Fall Full-time		30.00 105.94 - 2.50 0.63 99.64 61.52 17.13 54.39 22.97 394.72 +3.0% Full-time Part-time Full-time				30.00 99.19 2.50 0.63 97.69 60.31 17.13 53.32 22.52 383.29 -2.2% Fall + Win Fall + Win		30.00 99.19 2.50 0.63 97.69 60.31 17.13 53.32 22.52 383.29 -2.2% Full-time Part-time Full-time	
Students' Administrative Council Association of Part-time Undergraduate Students U of T Community Radio The Varsity Athletics & Recreation Hart House Health Service Student Services Student Services Student Affairs Total Change From Previous Year Pharmacy Undergraduate Pharmaceutical Society	- - - - - - - - - - - - - - - - - - -		30.00 105.94 - 2.50 0.63 99.64 61.52 17.13 54.39 22.97 394.72 +3.0% Fall + Wirr Full-time 30.38		30.00 105.94 - 2.50 0.63 99.64 61.52 17.13 54.39 22.97 394.72 +3.0% Full-time Part-time Winte Full-time 30.38				30.00 99.19 2.50 0.63 97.69 60.31 17.13 53.32 22.52 383.29 -2.2% Fall + Win Fall 2 Full-time 28.75	 	30.00 99.19 2.50 0.63 97.69 60.31 17.13 53.32 22.52 383.29 -2.2% Full-time Part-time Wintee Full-time 28.75	
Students' Administrative Council Association of Part-time Undergraduate Students U of T Community Radio The Varsity Athletics & Recreation Hart House Health Service Student Services Student Affairs Total Change From Previous Year Pharmacy Undergraduate Pharmaceutical Society Students' Administrative Council	 - - - - - - - - - -		30.00 105.94 - 2.50 0.63 99.64 61.52 17.13 54.39 22.97 394.72 +3.0% Fall + Win Fall Full-time		30.00 105.94 - 2.50 0.63 99.64 61.52 17.13 54.39 22.97 394.72 +3.0% Full-time Part-time Full-time		 		30.00 99.19 2.50 0.63 97.69 60.31 17.13 53.32 22.52 383.29 -2.2% Fall + Win Fall + Win	 	30.00 99.19 2.50 0.63 97.69 60.31 17.13 53.32 22.52 383.29 -2.2% Full-time Part-time Full-time 28.75 99.19	
Students' Administrative Council Association of Part-time Undergraduate Students U of T Community Radio The Varsity Athletics & Recreation Hart House Health Service Student Services Student Affairs Total Change From Previous Year Pharmacy Undergraduate Pharmaceutical Society Students' Administrative Council Association of Part-time Undergraduate Students	 - - - - - - - - - -		30.00 105.94 - 2.50 0.63 99.64 61.52 17.13 54.39 22.97 394.72 +3.0% Fall + Wir Full-time 30.38 105.94 -		30.00 105.94 - 2.50 0.63 99.64 61.52 17.13 54.39 22.97 394.72 +3.0% Full-time Part-time Winte Full-time 30.38 105.94 -		 		30.00 99.19 2.50 0.63 97.69 60.31 17.13 53.32 22.52 383.29 -2.2% Fall + Win Fall 2 Full-time 28.75 99.19 -	 	30.00 99.19 2.50 0.63 97.69 60.31 17.13 53.32 22.52 383.29 -2.2% Full-time Part-time Part-time 28.75 99.19 -2.87	
Students' Administrative Council Association of Part-time Undergraduate Students U of T Community Radio The Varsity Athletics & Recreation Hart House Health Service Student Services Student Affairs Total Change From Previous Year Pharmacy Undergraduate Pharmaceutical Society Students' Administrative Council Association of Part-time Undergraduate Students U of T Community Radio			30.00 105.94 - 2.50 0.63 99.64 61.52 17.13 54.39 22.97 394.72 +3.0% Fall + Wir Sall + Wir 30.38 105.94 - 2.50		30.00 105.94 - 2.50 0.63 99.64 61.52 17.13 54.39 22.97 394.72 +3.0% Full-time Part-time 30.38 105.94 - 2.50				30.00 99.19 2.50 0.63 97.69 60.31 17.13 53.32 22.52 383.29 -2.2% Fall + Win Fall 2 Full-time 28.75 99.19 - 2.50	 	30.00 99.19 2.50 0.63 97.69 60.31 17.13 53.32 22.52 383.29 -2.2% Full-time Part-time Part-time 28.75 99.19 -2.50	
Students' Administrative Council Association of Part-time Undergraduate Students U of T Community Radio The Varsity Athletics & Recreation Hart House Health Service Student Services Student Affairs Total Change From Previous Year Pharmacy Undergraduate Pharmaceutical Society Students' Administrative Council Association of Part-time Undergraduate Students U of T Community Radio The Varsity	 - - - - - - - - - -		30.00 105.94 - 2.50 0.63 99.64 61.52 17.13 54.39 22.97 394.72 +3.0% Fall + Wir Full-time 30.38 105.94 - 2.50 0.63		30.00 105.94 - 2.50 0.63 99.64 61.52 17.13 54.39 22.97 394.72 +3.0% Full-time Part-time 30.38 105.94 - 2.50 0.63				30.00 99.19 2.50 0.63 97.69 60.31 17.13 53.32 22.52 383.29 -2.2% Fall + Win Fall 2 Full-time 28.75 99.19 - 2.50 0.63		30.00 99.19 2.50 0.63 97.69 60.31 17.13 53.32 22.52 383.29 -2.2% Full-time Part-time Winte Full-time 28.75 99.19 -2.50 0.63	
Students' Administrative Council Association of Part-time Undergraduate Students U of T Community Radio The Varsity Athletics & Recreation Hart House Health Service Student Services Student Affairs Total Change From Previous Year Pharmacy Undergraduate Pharmaceutical Society Students' Administrative Council Association of Part-time Undergraduate Students U of T Community Radio The Varsity Athletics & Recreation			30.00 105.94 - 2.50 0.63 99.64 61.52 17.13 54.39 22.97 394.72 +3.0% Fall + Wir Full-time 30.38 105.94 - 2.50 0.63 99.64		30.00 105.94 - 2.50 0.63 99.64 61.52 17.13 54.39 22.97 394.72 +3.0% Full-time Part-time Winte Full-time 30.38 105.94 105.94 99.64				30.00 99.19 2.50 0.63 97.69 60.31 17.13 53.32 22.52 383.29 -2.2% Fall + Win Fall 2 Full-time 28.75 99.19 - 2.50 0.63 97.69		30.00 99.19 2.50 0.63 97.69 60.31 17.13 53.32 22.52 383.29 -2.2% Full-time Part-time 28.75 99.19 -2.50 0.63 97.69	
Students' Administrative Council Association of Part-time Undergraduate Students U of T Community Radio The Varsity Athletics & Recreation Hart House Health Service Student Services Student Services Student Affairs Total Change From Previous Year Pharmacy Undergraduate Pharmaceutical Society Students' Administrative Council Association of Part-time Undergraduate Students U of T Community Radio The Varsity Athletics & Recreation Hart House			30.00 105.94 - 2.50 0.63 99.64 61.52 17.13 54.39 22.97 394.72 +3.0% Fall + Wir 54 54 39 64 54 54 10 54 10 54 10 10 10 10 10 10 10 10		30.00 105.94 - 2.50 0.63 99.64 61.52 17.13 54.39 22.97 394.72 +3.0% Full-time Part-time Winte Full-time 30.38 105.94 - 2.50 0.63 99.64 61.52				30.00 99.19 2.50 0.63 97.69 60.31 17.13 53.32 22.52 383.29 -2.2% Fall + Win Fall : Full-time 28.75 99.19 9.19 -2.50 0.63 97.69 60.31		30.00 99.19 2.50 0.63 97.69 60.31 17.13 53.32 22.52 383.29 -2.2% Full-time Part-time Winte Full-time 28.75 99.19 -2.50 0.63 97.69 60.31	
Students' Administrative Council Association of Part-time Undergraduate Students U of T Community Radio The Varsity Athletics & Recreation Hart House Health Service Student Services Student Services Student Affairs Total Change From Previous Year Pharmacy Undergraduate Pharmaceutical Society Students' Administrative Council Association of Part-time Undergraduate Students U of T Community Radio The Varsity Athletics & Recreation Hart House Health Service			30.00 105.94 - 2.50 0.63 99.64 61.52 17.13 54.39 22.97 394.72 +3.0% Fall + Win Full-time 30.38 105.94 - 2.500 0.63 99.64 61.52 17.13		30.00 105.94 - 2.50 0.63 99.64 61.52 17.13 54.39 22.97 394.72 +3.0% Full-time Part-time Winte Full-time 30.38 105.94 - 2.500 0.63 99.64 61.52 17.13				30.00 99.19 2.50 0.63 97.69 60.31 17.13 53.32 22.52 383.29 -2.2% Fall + Win Fall 2 Full-time 28.75 99.19 -2.50 0.63 97.69 60.31 17.13		30.00 99.19 2.50 0.63 97.69 60.31 17.13 53.32 22.52 383.29 -2.2% Full-time Part-time Part-time 28.75 99.19 - 2.50 0.63 97.69 60.31 17.13	
Students' Administrative Council Association of Part-time Undergraduate Students U of T Community Radio The Varsity Athletics & Recreation Hart House Health Service Student Services Student Affairs Total Change From Previous Year Pharmacy Undergraduate Pharmaceutical Society Students' Administrative Council Association of Part-time Undergraduate Students U of T Community Radio The Varsity Athletics & Recreation Hart House Health Service Student Services			30.00 105.94 - 2.50 0.63 99.64 61.52 17.13 54.39 22.97 394.72 +3.0% Fall + Win Full-time 30.38 105.94 - 2.50 0.63 99.64 61.52 17.13 54.39		30.00 105.94 - 2.50 0.63 99.64 61.52 17.13 54.39 22.97 394.72 +3.0% Full-time Part-time Winte Full-time 30.38 105.94 - 2.50 0.63 99.64 61.52 17.13 54.39				30.00 99.19 2.50 0.63 97.69 60.31 17.13 53.32 22.52 383.29 -2.2% Fall + Win Fall 2 Full-time 28.75 99.19 - 2.50 0.63 97.69 60.31 17.13 53.32		30.00 99.19 2.50 0.63 97.69 60.31 17.13 53.32 22.52 383.29 -2.2% Full-time Part-time Part-time 28.75 99.19 -2.50 0.63 97.69 60.31 17.13 53.32	
Students' Administrative Council Association of Part-time Undergraduate Students U of T Community Radio The Varsity Athletics & Recreation Hart House Health Service Student Services Student Affairs Total Change From Previous Year Pharmacy Undergraduate Pharmaceutical Society Students' Administrative Council Association of Part-time Undergraduate Students U of T Community Radio The Varsity Athletics & Recreation Hart House Health Service Student Services Student Affairs			30.00 105.94 - 2.50 0.63 99.64 61.52 17.13 54.39 22.97 394.72 +3.0% Fall + Win Fall - Win Fall - Win 6 7 7 9 9 6 4 6 1 5 5 3 9 1 1 5 1 1 1 1 1 1 1 1		30.00 105.94 - 2.50 0.63 99.64 61.52 17.13 54.39 22.97 394.72 +3.0% Full-time Part-time Winte Full-time 30.38 105.94 - 2.50 0.63 99.64 61.52 17.13 54.39 22.97				30.00 99.19 2.50 0.63 97.69 60.31 17.13 53.32 22.52 383.29 -2.2% Fall + Win Fall + Win Fall 28.75 99.19 - 2.50 0.63 97.69 60.31 17.13 53.32 22.52	 	30.00 99.19 2.50 0.63 97.69 60.31 17.13 53.32 22.52 383.29 -2.2% Full-time Part-time 28.75 99.19 - 2.50 0.63 97.69 60.31 17.13 53.32 22.52	
Students' Administrative Council Association of Part-time Undergraduate Students U of T Community Radio The Varsity Athletics & Recreation Hart House Health Service Student Services Student Affairs Total Change From Previous Year Pharmacy Undergraduate Pharmaceutical Society Students' Administrative Council Association of Part-time Undergraduate Students U of T Community Radio The Varsity Athletics & Recreation Hart House Health Service Student Services Student Affairs Total			30.00 105.94 - 2.50 0.63 99.64 61.52 17.13 54.39 22.97 394.72 +3.0% Fall + Wir Fall + Wir Fall + Wir 30.38 105.94 - 2.50 0.63 99.64 61.52 17.13 54.39 22.97 395.10		30.00 105.94 - 2.50 0.63 99.64 61.52 17.13 54.39 22.97 394.72 +3.0% Full-time Part-time Winte Full-time 30.38 105.94 - 2.50 0.63 99.64 61.52 17.13 54.39 22.97 395.10				30.00 99.19 2.50 0.63 97.69 60.31 17.13 53.32 22.52 383.29 -2.2% Fall + Win Fall 2 Full-time 28.75 99.19 - 2.50 0.63 97.69 60.31 17.13 53.32 22.52 382.04		30.00 99.19 2.50 0.63 97.69 60.31 17.13 53.32 22.52 383.29 -2.2% Full-time Part-time 28.75 99.19 -2.50 0.63 97.69 60.31 17.13 53.32 22.52 382.04	
Students' Administrative Council Association of Part-time Undergraduate Students U of T Community Radio The Varsity Athletics & Recreation Hart House Health Service Student Services Student Affairs Total Change From Previous Year Pharmacy Undergraduate Pharmaceutical Society Students' Administrative Council Association of Part-time Undergraduate Students U of T Community Radio The Varsity Athletics & Recreation Hart House Health Service Student Services Student Affairs			30.00 105.94 - 2.50 0.63 99.64 61.52 17.13 54.39 22.97 394.72 +3.0% Fall + Wir Fall + Wir Solution 5 ,30 6 ,63 99.64 61.52 17.13 5 ,439 22.97 395.10 +3.4%		30.00 105.94 - 2.50 0.63 99.64 61.52 17.13 54.39 22.97 394.72 +3.0% Full-time Part-time Winte Full-time 30.38 105.94 - 2.50 0.63 99.64 61.52 17.13 54.39 22.97 395.10 +3.4%				30.00 99.19 2.50 0.63 97.69 60.31 17.13 53.32 22.52 383.29 -2.2% Fall + Win Fall + Win 28.75 99.19 - 2.50 0.63 97.69 60.31 17.13 53.32 22.52 382.04 -2.2%		30.00 99.19 2.50 0.63 97.69 60.31 17.13 53.32 22.52 383.29 -2.2% Full-time Part-time 28.75 99.19 -2.50 0.63 97.69 60.31 17.13 53.32 22.52 382.04 -2.2%	
Students' Administrative Council Association of Part-time Undergraduate Students U of T Community Radio The Varsity Athletics & Recreation Hart House Health Service Student Services Student Affairs Total Change From Previous Year Pharmacy Undergraduate Pharmaceutical Society Students' Administrative Council Association of Part-time Undergraduate Students U of T Community Radio The Varsity Athletics & Recreation Hart House Health Service Student Services Student Affairs Total			30.00 105.94 - 2.50 0.63 99.64 61.52 17.13 54.39 22.97 394.72 +3.0% Fall + Wir Fall + Wir Fall + Wir 30.38 105.94 - 2.50 0.63 99.64 61.52 17.13 54.39 22.97 395.10		30.00 105.94 - 2.50 0.63 99.64 61.52 17.13 54.39 22.97 394.72 +3.0% Full-time Part-time Winte Full-time 30.38 105.94 - 2.50 0.63 99.64 61.52 17.13 54.39 22.97 395.10				30.00 99.19 2.50 0.63 97.69 60.31 17.13 53.32 22.52 383.29 -2.2% Fall + Win Fall 2 Full-time 28.75 99.19 - 2.50 0.63 97.69 60.31 17.13 53.32 22.52 382.04		30.00 99.19 2.50 0.63 97.69 60.31 17.13 53.32 22.52 383.29 -2.2% Full-time Part-time 28.75 99.19 -2.50 0.63 97.69 60.31 17.13 53.32 22.52 382.04	

UNDERGRADUATE PROFESSIONAL DIVISIONS (continued)

Physical Education & Health	Summ	er 2005	Fall	2005	Winte	r 2006	Summ	er 2004	Fall	2004	Winte	er 2005
	Full-time	Part-time	Full-time	Part-time	Full-time	Part-time	Full-time	Part-time	Full-time	Part-time	Full-time	Part-time
Physical & Health Education Undergraduate Association	-	-	17.50	0.00	17.50	0.00	-	-	17.50	0.00	17.50	0.00
Students' Administrative Council	-	-	105.94	-	105.94	-	-	-	99.19	-	99.19	-
Association of Part-time Undergraduate Students	-	-	-	67.33	-	67.33	-	-	-	37.44	-	37.44
U of T Community Radio	-	-	2.50	-	2.50	-	-	-	2.50	-	2.50	-
The Varsity	-	-	0.63	-	0.63	-	-	-	0.63	-	0.63	-
Athletics & Recreation	-	-	99.64	19.93	99.64	19.93	-	-	97.69	19.54	97.69	19.54
Hart House	-	-	61.52	12.30	61.52	12.30	-	-	60.31	12.06	60.31	12.06
Health Service	-	-	17.13	3.43	17.13	3.43	-	-	17.13	3.43	17.13	3.43
Student Services	-	-	54.39	10.88	54.39	10.88	-	-	53.32	10.66	53.32	10.66
Student Affairs	-	-	22.97	4.59	22.97	4.59	-	-	22.52	4.50	22.52	4.50
Total	0.00	0.00	382.22	118.46	382.22	118.46	0.00	0.00	370.79	87.63	370.79	87.63
Change From Previous Year			+3.1%	+35.2%	+3.1%	+35.2%			-2.3%	+9.0%	-2.3%	+9.0%
			Fall + Wir	nter:	Full-time	764.44			Fall + Wir	nter:	Full-time	741.58
					Part-time	236.92					Part-time	175.26

OTHER PROGRAMS

Toronto School of Theology	Summ	er 2005	Fall	2005	Winte	r 2006	Summ	er 2004	Fall	2004	Winte	r 2005
Basic Degree Students (not including college fees)	Full-time	Part-time	Full-time	Part-time	Full-time	Part-time	Full-time	Part-time	Full-time	Part-time	Full-time	Part-time
Students' Administrative Council	-	-	105.94	-	105.94	-	-	-	99.19	-	99.19	-
Athletics & Recreation	-	-	99.64	19.93	99.64	19.93	-	-	97.69	19.54	97.69	19.54
Hart House	-	-	61.52	12.30	61.52	12.30	-	-	60.31	12.06	60.31	12.06
Health Service	-	_	17.13	3.43	17.13	3.43	_	-	17.13	3.43	17.13	3.43
Student Services	-	_	54.39	10.88	54.39	10.88	_	-	53.32	10.66	53.32	10.66
Student Affairs	-	_	15.67	3.13	15.67	3.13	-	-	14.57	2.91	14.57	2.91
Total	0.00	0.00	354.29	49.67	354.29	49.67	0.00	0.00		48.60	342.21	48.60
Change From Previous Year			+3.5%	+2.2%	+3.5%	+2.2%			-2.6%	+3.9%	-2.6%	+3.9%
			Fall + Wir	nter:	Full-time	708.58			Fall + Wir	ter:	Full-time	684.42
					Part-time	99.34					Part-time	97.20
Transitional Year Program	Summ	er 2005	Fall	2005	Winto	r 2006	Summ	er 2004	Fall	2004	Winto	r 2005
Transitional fear Program		Part-time		Part-time				Part-time		Part-time		
Student Association of the Transitional Year Program			15.00	0.00	15.00	0.00		-	15.00	0.00		0.00
Students' Administrative Council	_	_	105.94	-	105.94	-	_	_	99.19	-	99.19	-
Association of Part-time Undergraduate Students	_	_	-	67.33	-	67.33	_	_	-	37.44		37.44
U of T Community Radio	_	_	2.50	_	2.50	_	_	_	2.50	_	2.50	_
The Varsity	_	_	0.63	_	0.63	_	_	_	0.63	_	0.63	_
Athletics & Recreation	_	_	99.64	19.93	99.64	19.93	_	_	97.69	19.54		19.54
Hart House	_	_	61.52	12.30	61.52	12.30	_	_	60.31	12.06		12.06
Health Service	_	_	17.13		17.13	3.43	_	_	17.13	3.43		3.43
Student Services	_	_	54.39		54.39	10.88	_	_	53.32	10.66		10.66
Student Affairs	_	_	22.97	4.59	22.97	4.59	_	_	22.52	4.50		4.50
Total	0.00	0.00			379.72	118.46	0.00	0.00	368.29	87.63		87.63
Change From Previous Year			+3.1%		+3.1%	+35.2%			-2.3%	+9.0%		+9.0%
			Fall + Wir		Full-time	759.44		I	Fall + Wir		Full-time	736.58
					Part-time	236.92					Part-time	175.26
Woodsworth College	Summ	er 2005	Fall	2005	Winto	r 2006	Summ	er 2004	Fall	2004	Winto	r 2005
Certificate, Diploma, and Other Programs		Part-time		Part-time		Part-time			Full-time			Part-time
Woodsworth College Students' Association	15.00	15.00				7.50	50.00					25.00
Students' Administrative Council	25.75	-	105.94	-	105.94	-	16.65	-	99.19	-	99.19	-
Association of Part-time Undergraduate Students	_	14.14	_	67.33	_	67.33	-	11.00	-	37.44		37.44
Arts & Science Students' Union	5.50	-	5.50	-	5.50	-	5.50	-	5.50	-	5.50	-
U of T Community Radio	2.50	-	2.50	-	2.50	_	2.50		2.50	_	2.50	-
The Varsity	0.63	-	0.63		0.63	_	0.63		0.63	_	0.63	-
Athletics & Recreation	99.64	19.93			99.64	19.93	97.69		97.69	19.54	97.69	19.54
Hart House	61.52	12.30		12.30	61.52	12.30	60.31	12.06		12.06		12.06
Health Service	17.13	3.43			17.13	3.43				3.43	17.13	3.43
Student Services	54.39	10.88			54.39	10.88				10.66		10.66
Student Affairs	22.97	4.59		4.59	22.97	4.59	22.52			4.50		4.50
Total	305.03	80.27	377.72		377.72	125.96	326.25					112.63
Change From Previous Year	-6.5%	-27.8%	-1.6%		-1.6%	+11.8%	+9.7%	+1.7%		+6.8%	-2.2%	+6.8%
			Fall + Wir		Full-time	755.44			Fall + Wir		Full-time	767.58
					Part-time	251.92			I		Part-time	225.26

Compulsory Non-Academic Incidental Fees

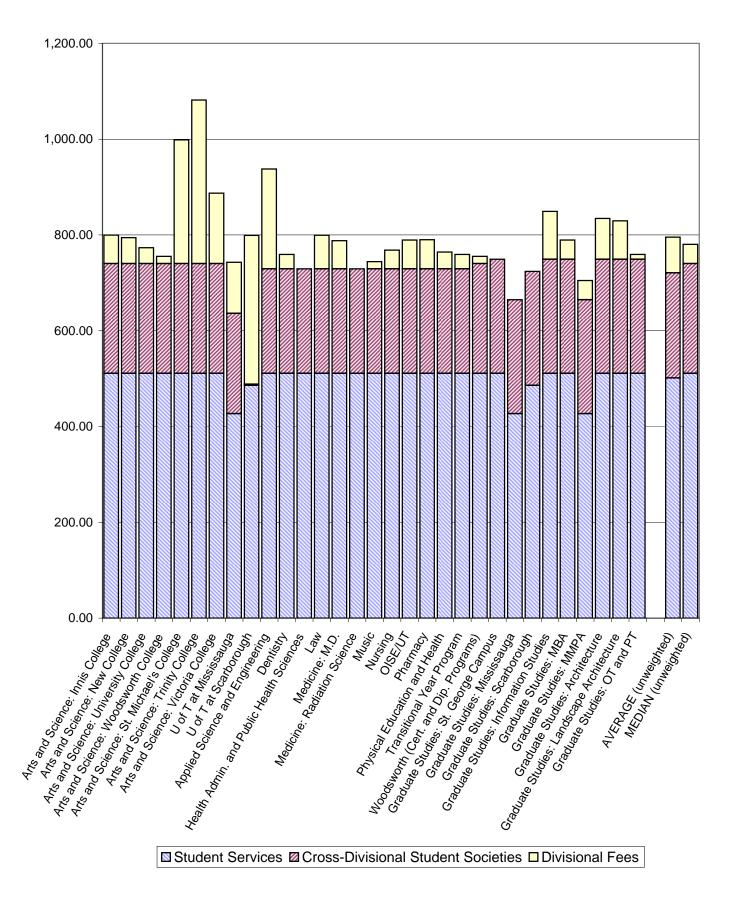
GRADUATE STUDIES

Graduate Studies	Summ	er 2005	Fall	2005	Winte	r 2006	Summ	er 2004	Fall	2004	Winte	r 2005
St. George		Part-time		Part-time		Part-time		Part-time			Full-time	
Graduate Students' Union	-	41.42	119.03	22.33	119.03	22.33	-	37.43	106.89	21.96		21.96
Athletics & Recreation	-	19.93	99.64	19.93	99.64	19.93	-	19.54	97.69	19.54	97.69	19.54
Hart House	-	12.30	61.52	12.30	61.52	12.30	-	12.06	60.31	12.06	60.31	12.06
Health Service	-	3.43	17.13	3.43	17.13	3.43	-	3.43	17.13	3.43	17.13	3.43
Student Services	-	10.88	54.39	10.88	54.39	10.88	-	10.66	53.32	10.66	53.32	10.66
Student Affairs	-	4.59	22.97	4.59	22.97	4.59	-	4.50	22.52	4.50	22.52	4.50
Total	0.00	92.55	374.68	73.46	374.68	73.46	0.00	87.62	357.86	72.15	357.86	72.15
Change From Previous Year		+5.6%	+4.7%	+1.8%	+4.7%	+1.8%		+3.3%	+4.1%	+7.7%	+4.1%	+7.7%
			Fall + Wir	ter:	Full-time	749.36			Fall + Win	ter:	Full-time	715.72
					Part-time	146.92					Part-time	144.30
Graduate Studies	Summ	er 2005	Fall	2005	Winto	r 2006	Summ	er 2004	Fall	2004	Winte	r 2005
Mississauga		Part-time		Part-time		Part-time		Part-time		Part-time		
Graduate Students' Union	-	41.42	119.03	22.33	119.03	22.33	-	37.43	106.89	21.96		21.96
Centre for Physical Education	_	13.61	68.04	13.61	68.04	13.61	_	10.20		10.20		10.20
Athletics Building Levy	_	2.73		2.73	13.66	2.73	_	2.65	13.26	2.65		2.65
Athletics & Recreation	_	2.50		2.50	12.48	2.50	_	2.45		2.45		2.45
Hart House	_	0.38		0.38	1.88	0.38	_	0.37	1.84	0.37		0.37
Health Service	_	3.63		3.63	18.15		_	3.50		3.50		3.50
Student Services	_	19.84		19.84	99.20	19.84	_	22.36	111.78	22.36		22.36
Total	0.00		332.44	65.02	332.44		0.00		314.51	63.49		63.49
Change From Previous Year	0.00	+6.5%	+5.7%	+2.4%	+5.7%	+2.4%	0.00	+1.9%	+2.4%	+6.4%		+6.4%
onango i tom i toviodo i todi	Į	10.070	Fall + Wir		Full-time	664.88		11.070	Fall + Win		Full-time	629.02
					Part-time	130.04			1 an 1 1 11		Part-time	126.98
									_			
Graduate Studies		er 2005		2005 Dant times		r 2006		er 2004		2004		r 2005
Scarborough Graduate Students' Union	Full-time	Part-time 41.42	119.03	Part-time		Part-time	Full-time	Part-time 37.43	106.89	21.96		21.96
Scarborough College Athletic Fee	_	16.78		22.33 16.78	119.03 83.90	22.33 16.78	_	16.29		16.29		16.29
Athletics & Recreation	-	2.50		2.50	12.48	2.50	_	2.45	12.24	2.45		2.45
Hart House	_	0.38		0.38	12.40	0.38		0.37	12.24	0.37	12.24	0.37
Health Service	_	7.83		7.83	39.14			7.60		7.60		7.60
Student Services	_	21.12		21.12	105.61	7.83 21.12	_	17.32	86.59	17.32		17.32
Total	0.00			70.94	362.04		0.00			65.99		65.99
Change From Previous Year	0.00	+10.5%	+10.7%	+7.5%	+10.7%	+7.5%	0.00	+2.3%	+2.9%	+6.8%	+2.9%	+6.8%
Change From Frevious Teal		+10.376	Fall + Wir		Full-time	724.08		72.370	Fall + Win		Full-time	654.04
					Part-time	141.88					Part-time	131.98
Graduate Studies: Faculty of Information Studies		er 2005		2005		r 2006		er 2004	Fall		Winter	
Information Studies	Full-time	Part-time		Part-time		Part-time	Full-time	Part-time			Full-time	
Information Studies Student Council	-	0.00		25.00	50.00		-	0.00		25.00		
Graduate Students' Union	-	41.42		22.33	119.03	22.33	-	37.43	106.89	21.96		21.96
Athletics & Recreation	-	19.93		19.93	99.64	19.93		19.54		19.54		19.54
Hart House	-	12.30		12.30	61.52	12.30	-	12.06		12.06		12.06
Health Service	-	3.43		3.43	17.13	3.43	-	3.43		3.43		3.43
Student Services	-	10.88		10.88	54.39	10.88	-	10.66	53.32	10.66		10.66
Student Affairs	-	4.59		4.59	22.97	4.59	-	4.50	22.52	4.50		4.50
Total	0.00			98.46	424.68		0.00		407.86	97.15		97.15
Change From Previous Year		+5.6%						+3.3%				+5.6%
			Fall + Wir	iter:	Full-time Part-time	849.36			Fall + Win	iter:	Full-time	815.72
					Part-time	196.92	L				Part-time	194.30
Graduate Studies: Rotman School of Management		er 2005		2005	Winte	r 2006		er 2004		2004		r 2005
MBA (Degree Students)	Full-time	Part-time		Part-time		Part-time	Full-time	Part-time			Full-time	
Graduate Business Council	-	20.00		10.00	20.00		-	20.00				
	-	41.42		22.33	119.03	22.33	-	37.43		21.96		21.96
Graduate Students' Union	-			10.00	99.64	19.93	-	19.54	97.69	19.54	97.69	
Athletics & Recreation	-	19.93		19.93								
Athletics & Recreation Hart House	-	12.30	61.52	12.30	61.52	12.30	-	12.06		12.06		
Athletics & Recreation Hart House Health Service	-		61.52 17.13	12.30 3.43	61.52 17.13	12.30	-	3.43	17.13	12.06 3.43	17.13	
Athletics & Recreation Hart House Health Service Student Services	-	12.30 3.43 10.88	61.52 17.13 54.39	12.30 3.43 10.88	61.52 17.13 54.39	12.30		3.43 10.66	17.13 53.32	3.43 10.66	17.13 53.32	3.43
Athletics & Recreation Hart House Health Service		12.30 3.43	61.52 17.13 54.39	12.30 3.43	61.52 17.13	12.30 3.43		3.43	17.13 53.32	3.43	17.13 53.32	3.43 10.66
Athletics & Recreation Hart House Health Service Student Services	- - - - - 0.00	12.30 3.43 10.88 4.59	61.52 17.13 54.39 22.97	12.30 3.43 10.88 4.59	61.52 17.13 54.39	12.30 3.43 10.88 4.59		3.43 10.66 4.50	17.13 53.32	3.43 10.66	17.13 53.32 22.52	3.43 10.66 4.50
Athletics & Recreation Hart House Health Service Student Services Student Affairs		12.30 3.43 10.88 4.59	61.52 17.13 54.39 22.97	12.30 3.43 10.88 4.59	61.52 17.13 54.39 22.97	12.30 3.43 10.88 4.59	-	3.43 10.66 4.50	17.13 53.32 22.52	3.43 10.66 4.50	17.13 53.32 22.52 377.86	3.43 10.66 4.50
Athletics & Recreation Hart House Health Service Student Services Student Affairs Total		12.30 3.43 10.88 4.59 112.55	61.52 17.13 54.39 22.97 394.68	12.30 3.43 10.88 4.59 83.46 +1.6%	61.52 17.13 54.39 22.97 394.68	12.30 3.43 10.88 4.59 83.46	-	3.43 10.66 4.50 107.62	17.13 53.32 22.52 377.86	3.43 10.66 4.50 82.15 +6.7%	17.13 53.32 22.52 377.86	10.66 4.50 82.15

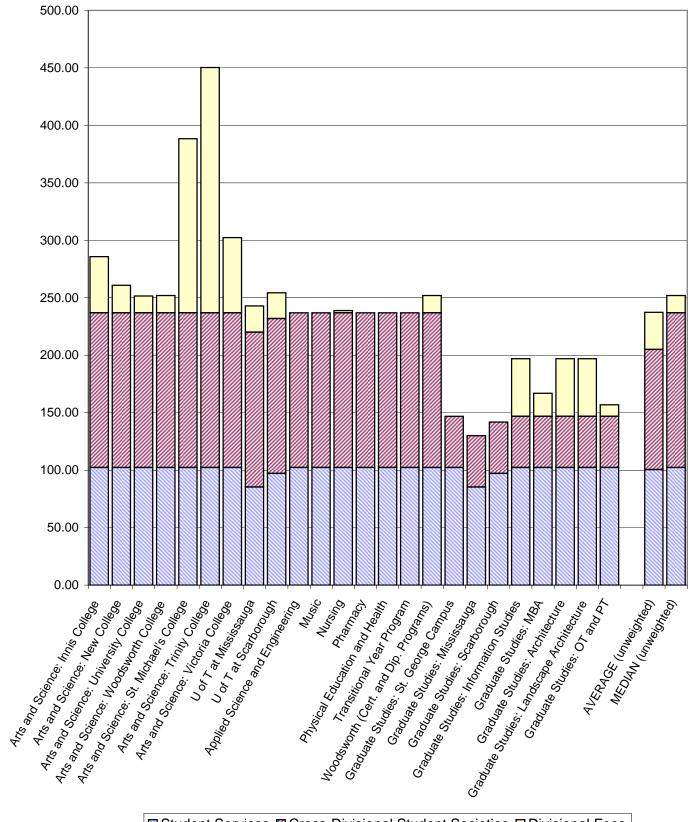
Compulsory Non-Academic Incidental Fees

GRADUATE STUDIES (continued)

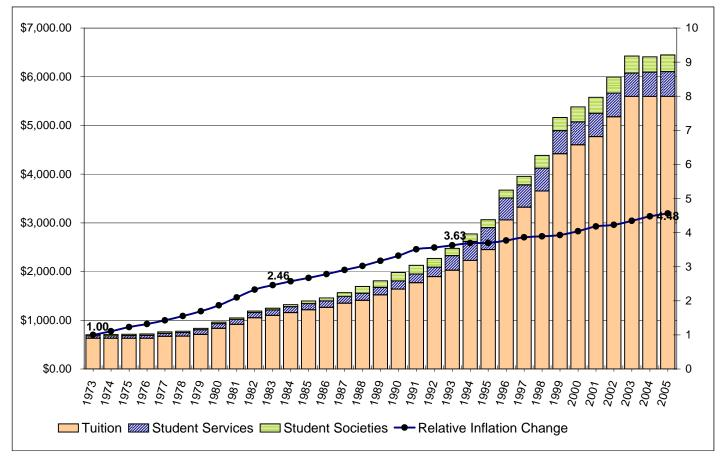
Change From Previous Year Image Part 478 Part 47	MBA (Special Students) Graduate Students' Union Athletics & Recreation Hart House							C			0004	Minte	- 0005
Graduate Student Union - 110.00 - 110.00 - - 0.00 - 0.00	Graduate Students' Union Athletics & Recreation Hart House												
Athened S Revention - - 09.64 - 99.65 - - - 07.69	Athletics & Recreation Hart House	Full-lime	Part-time		Part-ume		Part-time	ruii-time	Part-time		Part-time		Part-time
Her Honce - - 0.12 - 0.12 - - - 0.03 0.03 </td <td>Hart House</td> <td>-</td> <td>-</td> <td></td> <td>_</td> <td></td> <td>_</td> <td>_</td> <td>_</td> <td></td> <td>_</td> <td></td> <td>_</td>	Hart House	-	-		_		_	_	_		_		_
Heads acrosics −		-	-				-						-
Shaden Saves - <t< td=""><td>Health Service</td><td>-</td><td>-</td><td></td><td></td><td></td><td>-</td><td></td><td></td><td></td><td></td><td></td><td>-</td></t<>	Health Service	-	-				-						-
Staden Atlans - - 2 207 - 2 207 - 2 207 - 2 207 - 2 207 - 2 207 - 2 207 - 2 207 - 2 207 - 2 207 - 2 207 - 2 207 - 2 207 - 2 207 - 4 1.55 0.00 3 37.84 0.00 3 37		-	-		-		-	-	-		-		-
Total 0.00 0.07 37.46 0.00 37.46 <t< td=""><td></td><td>-</td><td></td><td></td><td>-</td><td></td><td>-</td><td>-</td><td>-</td><td></td><td>-</td><td></td><td>-</td></t<>		-			-		-	-	-		-		-
Change From Provides Year Image From Provides Year Image From Provides Year Full Amount of the Provides Provi	Student Affairs	_	-	22.97	-	22.97	-	-	-	22.52	-	22.52	-
Fail Fail <th< td=""><td>Total</td><td>0.00</td><td>0.00</td><td>374.68</td><td>0.00</td><td>374.68</td><td>0.00</td><td>0.00</td><td>0.00</td><td>357.86</td><td>0.00</td><td>357.86</td><td>0.00</td></th<>	Total	0.00	0.00	374.68	0.00	374.68	0.00	0.00	0.00	357.86	0.00	357.86	0.00
Conduct Studies: Remain School of Management Full man Full man </td <td>Change From Previous Year</td> <td></td> <td></td> <td>+4.7%</td> <td></td> <td>+4.7%</td> <td></td> <td></td> <td></td> <td>+4.1%</td> <td></td> <td>+4.1%</td> <td></td>	Change From Previous Year			+4.7%		+4.7%				+4.1%		+4.1%	
Graduate Studies: Rotman School of Management Möhr A (Massaaaga) Full-time Plat-time Full-time Plat-ti				Fall + Wir	nter:	Full-time	749.36			Fall + Wir	nter:	Full-time	715.72
Data PA (basissang) Full-time Put-time Put-time<						Part-time	0.00					Part-time	0.00
Data PA (basissang) Full-time Put-time Put-time<	Graduate Studies: Rotman School of Management	Full-	time	Full-	time	Full-	time	Full-	time	Full-	time	Full-	time
Graduate Sudents - - - 20.00 - - - 20.00 - 10.68.80 - 10.00 30.45 10.00 30.45 10.00 30.45 10.00 30.45 10.00 30.45 10.00 30.45 10.00 30.45 10.00 30.45 10.00 30.45 10.00 30.45 10.00 30.45 10.00 30.45 10.00 10.00 30.45 10.00 11.00 11.00 11.00 11.00 11.00 10.00 10.00 10.00 10.00 10.00 10.00 10.00 10.00 10.00 10.00 10.00 10.00 10.00 10.00 10.00 10.00 10.00 10.00 <td>-</td> <td></td>	-												
Graduate Students Union - - - - - - 00.88 - - 00.88 - 00.88 - 00.88 - 00.88 - 00.88 - 00.88 - 00.88 - 00.88 - 00.88 - 00.88 - 00.88 - 00.88 - 00.88 - 00.88 - 00.88 - 00.88 00.8							-						-
Canter Grysland Education - - - - - - - - - 13.66 - - - 13.26 - 13.26 - 13.26 - 13.26 - 13.26 - 13.26 - 13.26 - 13.26 - 13.26 - 13.26 - 13.26 - 13.26 - 13.26 - 13.26 - 13.26 - 13.26 - 13.26 - 13.26 - 13.26 - - 17.50 17.50 </td <td></td> <td></td> <td>_</td> <td></td> <td></td> <td></td> <td>_</td> <td>_</td> <td></td> <td></td> <td></td> <td></td> <td>_</td>			_				_	_					_
Atheirs & Bouriang Lawy - - - 13.86 - - - 12.28 - 12.28 - 12.28 - 12.28 - 12.28 - 12.28 - 12.24 - 12.24 - 12.24 - 12.24 - 12.24 - 12.24 - 12.24 - 12.24 - 12.24 - 12.24 - 12.24 - 12.24 - 12.24 - 12.24 - 12.24 - 12.24 - 12.24 - 12.24 - 12.24 - 11.24 - 11.24 - 11.24 - 11.24 - 11.24 - 11.24 - 11.24 - 11.24 11.22 - 11.24 11.24 11.24 - 11.24													
Atheless Receitation - - - - - - - - - - - - 1.2.41 0.00 0.00 3.2.51 0.00 0.00 3.2.51 0.00 0.00 3.2.51 0.00 0.00 3.2.51 0.00 0.00 3.2.51 0.00 2.0.00 - 0.00 4.2.50 2.5.0 4.2.50 0.4.5 0.0.00 4.5.50 2.5.00 4.2.50 0.4.5 0.0.00 4.5.50 0.4.50 0.0.00 4.5.50 0.0.00 4.5.50 0.0.00 4.5.50 0.0.00 4.5.50 0.0.00 4.5.50 0.0.00 4.5.50 0.0.00 <t< td=""><td></td><td>_</td><td>_</td><td></td><td></td><td></td><td>_</td><td></td><td></td><td></td><td></td><td></td><td>_</td></t<>		_	_				_						_
Haint House - - 1.88 - - - - 1.84 - - 1.84 - - 1.84 - 1.84 - 1.84 - 1.84 - 1.84 - 1.84 - 1.75 - 1.75 - 1.75 - 1.75 - 1.75 - 1.75 - 1.75 - 1.75 - 1.75 - 1.75 - 1.75 - 1.75 - 1.75 - 1.75 1.75 - 1.75 <t< td=""><td></td><td>-</td><td>-</td><td></td><td>-</td><td></td><td>-</td><td></td><td></td><td></td><td></td><td></td><td>-</td></t<>		-	-		-		-						-
Instant Service Student Services - 117.70 - 117.70 117.70 117.70 117.70 117.70 117.70 117.70 117.70 117.70 117.70 117.70 117.70 117.70 117.70 117.70 117.70 117.70 117.70 117.70 117.		-	-		-		-	-	-		-		-
Student Bewrides - - - - - - - - 111.78 111.78		-	-		-		-	-	-		-		-
Total 0.00 0.00 352.44 0.00 324.41 0.00 334.51 0.00 334.51 0.00 334.51 0.00 334.51 0.00 334.51 0.00 334.51 0.00 334.51 0.00 334.51 0.00 Change From Previous Year Vistem Access Fer Full-time Post-time 0.00 Summer 2006 Full-time Post-time 0.00 22.50 Do time 2006 Summer 2007 Full-time Post-time Post-tima Post-time Post-tima	Health Service	-	-	18.15	-	18.15	-	-	-	17.50	-	17.50	-
Change From Previous Year - 5.4% - 7.4% -7.4% -7.4% -7.4%	Student Services	-	_	99.20	_	99.20	-	-	_	111.78	_	111.78	-
System Access Fer Full-time 70.48 Part-time System Access Fer Full-time 669. Part-time Graduate Studies. Architecture, Landscape & Design Architecture Students and Uthan Design Student Union Fall 2005 Winter 2006 Fall 2004 Fall 2005 Fall 2004 Fall 2005 Fall 2004 Part-time 0.00 Graduate Studies Architecture, Landscape & Design Student Union - 0.00 42.50 22.50 42.50 - 0.00 42.50 25.00 42.50 25.00 42.50 25.00 42.50 25.00 42.50 25.00 42.50 25.00 42.50 25.00 42.50 25.00 42.50 25.00 42.50 25.00 42.50 25.00 42.50 25.00 42.50 25.00 42.50 25.00 42.50 25.00 42.50 25.00 42.50 25.00 42.50 25.00 42.50 25.00 42.50 42.50 42.50 42.50 42.50 42.50 42.50 42.50 42.50 42.50 42.50 42.50 42.50 42.50 42.50 42.50	Total	0.00	0.00	352.44	0.00	352.44	0.00	0.00	0.00	334.51	0.00	334.51	0.00
Part-time 0.00 Part-time 0.00 Fail 2005 Fail 2005 Winter 2005 Fail 2005 Winter 2005 Fail 2005 Winter 2005 Graduate Students and Urban Design Student Union - 0.00 42.50 25.00 42.50 25.00 - 0.00 42.50 25.00 - 0.00 42.50 25.00 - 0.00 42.50 25.00 - 0.00 42.50 25.00 - 0.00 42.50 25.00 - 0.00 42.50 25.00 - 0.00 42.50 25.00 42.50 25.00 42.50 25.00 42.50 25.00 42.50 25.00 42.50 25.00 42.50 25.00 42.50 25.00 42.50 25.00 42.50 25.00 42.50 25.00 42.50 25.00 42.50 25.00 42.50 25.00 42.50 25.00 42.50 42.50 42.50 42.50 42.50 42.50 42.50 42.50 42.50 42.50 42.50 42.50<	Change From Previous Year			+5.4%		+5.4%							
Part-time 0.00 Part-time 0.00 Vinte 2005 Fall 2045 Winte 2005 Fall 2045	* · · · · · · · · · · · · · · · · · · ·			System A	ccess Fee	Full-time	704.88			System A	ccess Fee	Full-time	669.02
Architecture Sludents and Urban Design Sludent Union Full-time <						Part-time	0.00						0.00
Architecture Sludents and Urban Design Sludent Union Full-time <		C	or 2005	Fall	2005	Winto	- 2006		or 2004	Fall	2004	Winto	- 2005
Graduate Architecture, Landscape & Design Student Union - 0.00 42.50 25.00 42.50 25.00 - 0.00 42.50 25.00 40.01 60.31 12.06 60.31 12.06 60.31 12.06 60.32 10.66 53.32 10.06 53.32 10.06 53.32 10.06 53.32 10.06 53.32 10.06 53.32 10.05 77.15 40.30 77.15 40.30 77.15 40.30 77.15 40.03 7													
Graduate Students' Union - 41.42 119.03 22.33 - 37.43 106.89 21.95 106.89 21.95 Athletics & Recreation - 19.93 99.64 19.93 99.64 19.93 - 19.54 97.68 19.54 97.68 19.54 97.68 19.54 97.68 19.52 12.06 60.31 12.20 60.31 12.20 60.31 12.20 60.31 12.20 60.31 12.20 60.31 12.20 60.31 12.20 60.31 12.20 60.31 12.20 60.31 12.20 60.31 12.20 60.31 12.20 60.31 12.20 60.31 12.20 60.31 12.20 50 22.52 4.50 22.52 4.50 22.52 4.50 22.52 4.50 22.52 4.50 22.52 4.50 22.52 4.50 22.52 4.50 22.52 4.50 22.52 4.50 22.52 4.50 22.52 4.50 22.52 4.50 22.52	Architecture Students and Orban Design Students	ruii-ume	Part-time	ruii-ume	Part-time	ruii-iime	Pan-ume	ruii-ume	Part-time	ruii-time	Part-time	ruii-iime	Part-ume
Graduate Students' Union - 41.42 119.03 22.33 - 37.43 106.89 21.95 106.89 21.95 Athletics & Recreation - 19.93 99.64 19.93 99.64 19.93 - 19.54 97.68 19.54 97.68 19.54 97.68 19.54 97.68 19.52 12.06 60.31 12.20 60.31 12.20 60.31 12.20 60.31 12.20 60.31 12.20 60.31 12.20 60.31 12.20 60.31 12.20 60.31 12.20 60.31 12.20 60.31 12.20 60.31 12.20 60.31 12.20 60.31 12.20 60.31 12.20 50 22.52 4.50 22.52 4.50 22.52 4.50 22.52 4.50 22.52 4.50 22.52 4.50 22.52 4.50 22.52 4.50 22.52 4.50 22.52 4.50 22.52 4.50 22.52 4.50 22.52 4.50 22.52	Craduata Arabitaatura Landaaana & Daaign Student Union		0.00	42 50	25.00	12 50	25.00		0.00	42.50	25.00	12 50	25.00
Athletics & Recreation - 19.93 99.64 19.93 99.64 19.93 - 19.64 97.60 19.54 97.60 19.54 Hart House - 12.30 61.52 12.20 61.52 12.30 61.52 12.30 63.31 12.06 60.31 12.06 60.31 12.06 60.31 12.06 60.31 12.06 60.31 12.06 60.31 12.06 60.31 12.06 60.31 12.06 60.31 12.06 63.32 10.66 53.32		_											
Hart House - 12.30 61.52 <t< td=""><td></td><td>-</td><td></td><td></td><td></td><td></td><td></td><td></td><td></td><td></td><td></td><td></td><td></td></t<>		-											
Health Service - 3.43 17.13 <th< td=""><td></td><td>-</td><td></td><td></td><td></td><td></td><td></td><td>-</td><td></td><td></td><td></td><td></td><td>19.54</td></th<>		-						-					19.54
Student Services - 10.88 54.39 10.88 54.39 10.88 - 10.66 53.32 10.66 53.35 10.66 53.35 10.66 53.35 10.66 53.35 10.66 53.35 10.66 53.35 10.66 53.35 10.66 53.35	Hart House	-	12.30	61.52	12.30	61.52	12.30	-	12.06	60.31	12.06	60.31	12.06
Student Affairs - 4.59 22.97 4.59 - 4.50 22.52 4.50 22.52 4.50 22.52 4.50 22.52 4.50 22.52 4.50 92.55 417.18 98.46 417.18 98.46 417.18 98.46 417.18 98.46 41.38 4	Health Service	-	3.43	17.13	3.43	17.13	3.43	-	3.43	17.13	3.43	17.13	3.43
Total 0.00 92.55 417.18 98.46 417.18 98.46 0.00 87.62 400.36 97.15 400.36 97.15 Change From Previous Year +5.6% +4.2% +1.3% +4.3% +1.3% +3.3% +3.6% +5.6	Student Services	-	10.88	54.39	10.88	54.39	10.88	-	10.66	53.32	10.66	53.32	10.66
Change From Previous Year +5.6% +4.2% +1.3% +4.2% +1.3% +3.3% +3.6% +5.6% +3.6% +5	Student Affairs	-	4.59	22.97	4.59	22.97	4.59	-	4.50	22.52	4.50	22.52	4.50
Fall + Winter: Full-time 834.36 Part-time Fall + Winter: Full-time 834.36 Part-time Fall + Winter: Full-time 800.7 Part-time Fall + Winter: Full-time 800.7 Part-time Fall + Winter: Full-time 800.7 Part-time Fall + Winter: Full-time Part-time Full-time	Total	0.00	92.55	417.18	98.46	417.18	98.46	0.00	87.62	400.36	97.15	400.36	97.15
Fail + Winter: Fuil-time 834.36 Part-time Fail + Winter: Fuil-time 834.36 Part-time Fail + Winter: Fuil-time 800.7 Part-time Fuil-time 800.7 Part-time Fail + Winter: Fuil-time 800.7 Part-time Fuil-time 800.7 Part-time Fuil-time Part-time Fuil-time	Change From Previous Year		+5.6%	+4.2%	+1.3%	+4.2%	+1.3%		+3.3%	+3.6%	+5.6%	+3.6%	+5.6%
Graduate Studies: Architecture, Landscape & Design Summer 2005 Fall 2005 Winter 2006 Summer 2004 Fall 2004 Winter 2005 Graduate Studiets: Sudents: Full-time Part-time			-	Fall + Wir	nter:	Full-time	834.36			Fall + Wir			800.72
Landscape Architecture Students Full-time Part-time Full-time											iter:	Full-time	
Landscape Architecture Students Full-time Part-time Full-time						Part-time	196.92			1 411 + 111	iter:		194.30
Graduate Architecture, Landscape & Design Student Union - 0.00 40.00 25.00 40.00 25.00 - 0.00 40.00 25.00 40.00 40.00 25.00 40.00 40.00 25.00 40.00 4	Oradusta Ctudica: Arabitestura Landacena & Desira	Summ	or 2005	Fall	2005			Summ	or 2004			Part-time	194.30
Graduate Students' Union - 41.42 119.03 22.33 119.03 22.33 - 37.43 106.89 21.96 106.89 21.96 106.89 21.96 106.89 21.96 106.89 21.96 106.89 21.96 106.89 21.96 106.89 21.96 106.89 21.96 106.89 21.96 106.89 21.96 106.89 21.96 106.89 21.96 106.89 10.95						Winte	r 2006			Fall	2004	Part-time Winte	194.30 r 2005
$ \begin{array}{c c c c c c c c c c c c c c c c c c c $	Landscape Architecture Students	Full-time	Part-time	Full-time	Part-time	Winte Full-time	r 2006 Part-time	Full-time	Part-time	Fall Full-time	2004 Part-time	Part-time Winte Full-time	194.30 r 2005 Part-time
Hart House - 12.30 61.52 12.30 61.52 12.30 - 12.06 60.31 1	Landscape Architecture Students Graduate Architecture, Landscape & Design Student Union	Full-time -	Part-time 0.00	Full-time 40.00	Part-time 25.00	Winte Full-time 40.00	r 2006 Part-time 25.00	Full-time -	Part-time 0.00	Fall Full-time 40.00	2004 Part-time 25.00	Part-time Winte Full-time 40.00	194.30 r 2005 Part-time 25.00
Health Service - 3.43 17.13 1.45 17.15 <td< td=""><td>Landscape Architecture Students Graduate Architecture, Landscape & Design Student Union Graduate Students' Union</td><td>Full-time – –</td><td>Part-time 0.00 41.42</td><td>Full-time 40.00 119.03</td><td>Part-time 25.00 22.33</td><td>Winte Full-time 40.00 119.03</td><td>r 2006 Part-time 25.00 22.33</td><td>Full-time - -</td><td>Part-time 0.00 37.43</td><td>Fall Full-time 40.00 106.89</td><td>2004 Part-time 25.00 21.96</td><td>Part-time Winte Full-time 40.00 106.89</td><td>194.30 r 2005 Part-time 25.00 21.96</td></td<>	Landscape Architecture Students Graduate Architecture, Landscape & Design Student Union Graduate Students' Union	Full-time – –	Part-time 0.00 41.42	Full-time 40.00 119.03	Part-time 25.00 22.33	Winte Full-time 40.00 119.03	r 2006 Part-time 25.00 22.33	Full-time - -	Part-time 0.00 37.43	Fall Full-time 40.00 106.89	2004 Part-time 25.00 21.96	Part-time Winte Full-time 40.00 106.89	194.30 r 2005 Part-time 25.00 21.96
Student Services - 10.88 54.39 10.88 54.39 10.88 54.39 10.88 - 10.66 53.32	Landscape Architecture Students Graduate Architecture, Landscape & Design Student Union Graduate Students' Union Athletics & Recreation	Full-time – –	Part-time 0.00 41.42 19.93	Full-time 40.00 119.03 99.64	Part-time 25.00 22.33 19.93	Winte Full-time 40.00 119.03 99.64	r 2006 Part-time 25.00 22.33 19.93	Full-time – –	Part-time 0.00 37.43 19.54	Fall Full-time 40.00 106.89 97.69	2004 Part-time 25.00 21.96 19.54	Part-time Winte Full-time 40.00 106.89 97.69	194.30 r 2005 Part-time 25.00 21.96 19.54
Student Affairs - 4.59 22.97 4.59 22.97 4.59 - 4.50 22.52 4.50 22.52 4.50 Total 0.00 92.55 414.68 98.46 414.68 98.46 0.00 87.62 397.86 97.15 397.85 97.15	Landscape Architecture Students Graduate Architecture, Landscape & Design Student Union Graduate Students' Union Athletics & Recreation Hart House	Full-time – –	Part-time 0.00 41.42 19.93 12.30	Full-time 40.00 119.03 99.64 61.52	Part-time 25.00 22.33 19.93 12.30	Winte Full-time 40.00 119.03 99.64 61.52	r 2006 Part-time 25.00 22.33 19.93 12.30	Full-time - - -	Part-time 0.00 37.43 19.54 12.06	Fall Full-time 40.00 106.89 97.69 60.31	2004 Part-time 25.00 21.96 19.54 12.06	Part-time Winte Full-time 40.00 106.89 97.69 60.31	194.30 r 2005 Part-time 25.00 21.96 19.54 12.06
Total 0.00 92.55 414.68 98.46 414.68 98.46 0.00 87.62 397.86 97.15 397.86 97.15 Change From Previous Year +5.6% +4.2% +1.3% +4.2% +1.3% +3.3% +3.7% +5.6% +4.6% +1.7% Part-time Part-time Part-time Part-time Part-time Part-time Part-time Part-time Part-time<	Landscape Architecture Students Graduate Architecture, Landscape & Design Student Union Graduate Students' Union Athletics & Recreation Hart House Health Service	Full-time – –	Part-time 0.00 41.42 19.93 12.30 3.43	Full-time 40.00 119.03 99.64 61.52 17.13	Part-time 25.00 22.33 19.93 12.30 3.43	Winte Full-time 40.00 119.03 99.64 61.52 17.13	r 2006 Part-time 25.00 22.33 19.93 12.30 3.43	Full-time – – – –	Part-time 0.00 37.43 19.54 12.06 3.43	Fall Full-time 40.00 106.89 97.69 60.31 17.13	2004 Part-time 25.00 21.96 19.54 12.06 3.43	Part-time Winte Full-time 40.00 106.89 97.69 60.31 17.13	194.30 r 2005 Part-time 25.00 21.96 19.54 12.06 3.43
Change From Previous Year +5.6% +4.2% +1.3% +4.2% +1.3% +1.3% +3.3% +3.7% +5.6% +4.5% +1.7% +4.6% +1.7% 196.92 20.7 5.0% 5.0% 5.0% 5.0% 5.0% 5.0% 5.0% 5.0% <td>Landscape Architecture Students Graduate Architecture, Landscape & Design Student Union Graduate Students' Union Athletics & Recreation Hart House Health Service</td> <td>Full-time – –</td> <td>Part-time 0.00 41.42 19.93 12.30 3.43</td> <td>Full-time 40.00 119.03 99.64 61.52 17.13</td> <td>Part-time 25.00 22.33 19.93 12.30 3.43</td> <td>Winte Full-time 40.00 119.03 99.64 61.52 17.13</td> <td>r 2006 Part-time 25.00 22.33 19.93 12.30 3.43</td> <td>Full-time – – – –</td> <td>Part-time 0.00 37.43 19.54 12.06 3.43 10.66</td> <td>Fall Full-time 40.00 106.89 97.69 60.31 17.13 53.32</td> <td>2004 Part-time 25.00 21.96 19.54 12.06 3.43</td> <td>Part-time Winte Full-time 40.00 106.89 97.69 60.31 17.13</td> <td>194.30 r 2005 Part-time 25.00 21.96 19.54 12.06 3.43</td>	Landscape Architecture Students Graduate Architecture, Landscape & Design Student Union Graduate Students' Union Athletics & Recreation Hart House Health Service	Full-time – –	Part-time 0.00 41.42 19.93 12.30 3.43	Full-time 40.00 119.03 99.64 61.52 17.13	Part-time 25.00 22.33 19.93 12.30 3.43	Winte Full-time 40.00 119.03 99.64 61.52 17.13	r 2006 Part-time 25.00 22.33 19.93 12.30 3.43	Full-time – – – –	Part-time 0.00 37.43 19.54 12.06 3.43 10.66	Fall Full-time 40.00 106.89 97.69 60.31 17.13 53.32	2004 Part-time 25.00 21.96 19.54 12.06 3.43	Part-time Winte Full-time 40.00 106.89 97.69 60.31 17.13	194.30 r 2005 Part-time 25.00 21.96 19.54 12.06 3.43
Fall + Winter: Full-time Part-time 829.36 196.92 Fall + Winter: Full-time Part-time 829.36 196.92 Graduate Studies Summer 2005 Fall 2005 Winter 2006 Summer 2004 Fall 2004 Winter 2005 Occupational Therapy and Physical Therapy Full-time Part-time Full-time<	Landscape Architecture Students Graduate Architecture, Landscape & Design Student Union Graduate Students' Union Athletics & Recreation Hart House Health Service Student Services	Full-time – –	Part-time 0.00 41.42 19.93 12.30 3.43 10.88	Full-time 40.00 119.03 99.64 61.52 17.13 54.39	Part-time 25.00 22.33 19.93 12.30 3.43 10.88	Winte Full-time 40.00 119.03 99.64 61.52 17.13 54.39	r 2006 Part-time 25.00 22.33 19.93 12.30 3.43 10.88	Full-time – – – –	Part-time 0.00 37.43 19.54 12.06 3.43 10.66	Fall Full-time 40.00 106.89 97.69 60.31 17.13 53.32	2004 Part-time 25.00 21.96 19.54 12.06 3.43 10.66	Part-time Full-time 40.00 106.89 97.69 60.31 17.13 53.32	194.30 r 2005 Part-time 25.00 21.96 19.54 12.06 3.43
Part-time 196.92 Part-time Part	Landscape Architecture Students Graduate Architecture, Landscape & Design Student Union Graduate Students' Union Athletics & Recreation Hart House Health Service Student Services Student Affairs	Full-time	Part-time 0.00 41.42 19.93 12.30 3.43 10.88 4.59	Full-time 40.00 119.03 99.64 61.52 17.13 54.39 22.97	Part-time 25.00 22.33 19.93 12.30 3.43 10.88 4.59	Winte Full-time 40.00 119.03 99.64 61.52 17.13 54.39 22.97	r 2006 Part-time 25.00 22.33 19.93 12.30 3.43 10.88 4.59	Full-time 	Part-time 0.00 37.43 19.54 12.06 3.43 10.66 4.50	Fall Full-time 40.00 106.89 97.69 60.31 17.13 53.32 22.52	2004 Part-time 25.00 21.96 19.54 12.06 3.43 10.66 4.50	Part-time Full-time 40.00 106.89 97.69 60.31 17.13 53.32 22.52	194.30 r 2005 Part-time 25.00 21.96 19.54 12.06 3.43 10.66 4.50
Part-time 196.92 Part-time Part	Landscape Architecture Students Graduate Architecture, Landscape & Design Student Union Graduate Students' Union Athletics & Recreation Hart House Health Service Student Services Student Affairs Total	Full-time	Part-time 0.00 41.42 19.93 12.30 3.43 10.88 4.59 92.55	Full-time 40.00 119.03 99.64 61.52 17.13 54.39 22.97 414.68	Part-time 25.00 22.33 19.93 12.30 3.43 10.88 4.59 98.46	Winte Full-time 40.00 119.03 99.64 61.52 17.13 54.39 22.97 414.68	r 2006 Part-time 25.00 22.33 19.93 12.30 3.43 10.88 4.59 98.46	Full-time 	Part-time 0.00 37.43 19.54 12.06 3.43 10.66 4.50 87.62	Fall Full-time 40.00 106.89 97.69 60.31 17.13 53.32 22.52 397.86	2004 Part-time 25.00 21.96 19.54 12.06 3.43 10.66 4.50 97.15	Part-time Full-time 40.00 106.89 97.69 60.31 17.13 53.32 22.52 397.86	194.30 r 2005 Part-time 25.00 21.96 19.54 12.06 3.43 10.66
Occupational Therapy and Physical Therapy Graduate Students Full-time Part-time	Landscape Architecture Students Graduate Architecture, Landscape & Design Student Union Graduate Students' Union Athletics & Recreation Hart House Health Service Student Services Student Affairs Total	Full-time	Part-time 0.00 41.42 19.93 12.30 3.43 10.88 4.59 92.55	Full-time 40.00 119.03 99.64 61.52 17.13 54.39 22.97 414.68 +4.2%	Part-time 25.00 22.33 19.93 12.30 3.43 10.88 4.59 98.46 +1.3%	Winte Full-time 40.00 119.03 99.64 61.52 17.13 54.39 22.97 414.68 +4.2%	r 2006 Part-time 25.00 22.33 19.93 12.30 3.43 10.88 4.59 98.46 +1.3%	Full-time 	Part-time 0.00 37.43 19.54 12.06 3.43 10.66 4.50 87.62	Fall Full-time 40.00 106.89 97.69 60.31 17.13 53.32 22.52 397.86 +3.7%	2004 Part-time 25.00 21.96 19.54 12.06 3.43 10.66 4.50 97.15 +5.6%	Part-time Full-time 40.00 106.89 97.69 60.31 17.13 53.32 22.52 397.86 +3.7%	194.30 r 2005 Part-time 25.00 21.96 19.54 12.06 3.43 10.66 4.50 97.15
Occupational Therapy and Physical Therapy Graduate Students Full-time Part-time	Landscape Architecture Students Graduate Architecture, Landscape & Design Student Union Graduate Students' Union Athletics & Recreation Hart House Health Service Student Services Student Affairs Total	Full-time	Part-time 0.00 41.42 19.93 12.30 3.43 10.88 4.59 92.55	Full-time 40.00 119.03 99.64 61.52 17.13 54.39 22.97 414.68 +4.2%	Part-time 25.00 22.33 19.93 12.30 3.43 10.88 4.59 98.46 +1.3%	Winte Full-time 40.00 119.03 99.64 61.52 17.13 54.39 22.97 414.68 +4.2% Full-time	r 2006 Part-time 25.00 22.33 19.93 12.30 3.43 10.88 4.59 98.46 +1.3% 829.36	Full-time	Part-time 0.00 37.43 19.54 12.06 3.43 10.66 4.50 87.62	Fall Full-time 40.00 106.89 97.69 60.31 17.13 53.32 22.52 397.86 +3.7%	2004 Part-time 25.00 21.96 19.54 12.06 3.43 10.66 4.50 97.15 +5.6%	Part-time Winte Full-time 40.00 106.89 97.69 60.31 17.13 53.32 22.52 397.86 +3.7% Full-time	194.30 Part-time 25.00 21.96 19.54 12.06 3.43 10.66 4.50 97.15 +5.6%
Occupational Therapy & Physical Therapy Graduate Students - 0.00 5.00 5.00 5.00 - 0.00 5.00 <td>Landscape Architecture Students Graduate Architecture, Landscape & Design Student Union Graduate Students' Union Athletics & Recreation Hart House Health Service Student Services Student Affairs Total Change From Previous Year</td> <td>Full-time</td> <td>Part-time 0.00 41.42 19.93 12.30 3.43 10.88 4.59 92.55 +5.6%</td> <td>Full-time 40.00 119.03 99.64 61.52 17.13 54.39 22.97 414.68 +4.2% Fall + Wir</td> <td>Part-time 25.00 22.33 19.93 12.30 3.43 10.88 4.59 98.46 +1.3% tter:</td> <td>Winte Full-time 40.00 119.03 99.64 61.52 17.13 54.39 22.97 414.68 +4.2% Full-time Part-time</td> <td>r 2006 Part-time 25.00 22.33 19.93 12.30 3.43 10.88 4.59 98.46 +1.3% 829.36 196.92</td> <td>Full-time</td> <td>Part-time 0.00 37.43 19.54 12.06 3.43 10.66 4.50 87.62 +3.3%</td> <td>Fall Full-time 40.00 106.89 97.69 60.31 17.13 53.32 22.52 397.86 +3.7% Fall + Wir</td> <td>2004 Part-time 25.00 21.96 19.54 12.06 3.43 10.66 4.50 97.15 +5.6%</td> <td>Part-time Winte Full-time 40.00 106.89 97.69 60.31 17.13 53.32 22.52 397.86 +3.7% Full-time Part-time</td> <td>194.30 r 2005 Part-time 25.00 21.96 19.54 12.06 3.43 10.66 4.50 97.15 +5.6% 795.72 194.30</td>	Landscape Architecture Students Graduate Architecture, Landscape & Design Student Union Graduate Students' Union Athletics & Recreation Hart House Health Service Student Services Student Affairs Total Change From Previous Year	Full-time	Part-time 0.00 41.42 19.93 12.30 3.43 10.88 4.59 92.55 +5.6%	Full-time 40.00 119.03 99.64 61.52 17.13 54.39 22.97 414.68 +4.2% Fall + Wir	Part-time 25.00 22.33 19.93 12.30 3.43 10.88 4.59 98.46 +1.3% tter:	Winte Full-time 40.00 119.03 99.64 61.52 17.13 54.39 22.97 414.68 +4.2% Full-time Part-time	r 2006 Part-time 25.00 22.33 19.93 12.30 3.43 10.88 4.59 98.46 +1.3% 829.36 196.92	Full-time	Part-time 0.00 37.43 19.54 12.06 3.43 10.66 4.50 87.62 +3.3%	Fall Full-time 40.00 106.89 97.69 60.31 17.13 53.32 22.52 397.86 +3.7% Fall + Wir	2004 Part-time 25.00 21.96 19.54 12.06 3.43 10.66 4.50 97.15 +5.6%	Part-time Winte Full-time 40.00 106.89 97.69 60.31 17.13 53.32 22.52 397.86 +3.7% Full-time Part-time	194.30 r 2005 Part-time 25.00 21.96 19.54 12.06 3.43 10.66 4.50 97.15 +5.6% 795.72 194.30
Graduate Students' Union – 41.42 119.03 22.33 119.03 22.33 - 37.43 106.89 21.96 106.89 21.96 Athletics & Recreation – 19.93 99.64 19.93 99.64 19.93 - 19.54 97.69 19.54 10.66 60.31 12.06 60.31 12.06 60.31 12.06 60.31 12.06 60.31 12.06 53.32 10.66 53.32 10.66 53.32 10.66 53.32 10.66 53.32 10.66 53.32 10.66 53.32 10.66 53.32 10.66 53.32 10.66 53.32 <t< td=""><td>Landscape Architecture Students Graduate Architecture, Landscape & Design Student Union Graduate Students' Union Athletics & Recreation Hart House Health Service Student Services Student Affairs Total Change From Previous Year Graduate Studies</td><td>Full-time - - - - - - - - - - - - - - - - - - -</td><td>Part-time 0.00 41.42 19.93 12.30 3.43 10.88 4.59 92.55 +5.6% er 2005</td><td>Full-time 40.00 119.03 99.64 61.52 17.13 54.39 22.97 414.68 +4.2% Fall + Wir Fall</td><td>Part-time 25.00 22.33 19.93 12.30 3.43 10.88 4.59 98.46 +1.3% tter: 2005</td><td>Winte Full-time 40.00 119.03 99.64 61.52 17.13 54.39 22.97 414.68 +4.2% Full-time Part-time Winte</td><td>r 2006 Part-time 25.00 22.33 19.93 12.30 3.43 10.88 4.59 98.46 +1.3% 829.36 196.92 r 2006</td><td>Full-time </td><td>Part-time 0.00 37.43 19.54 12.06 3.43 10.66 4.50 87.62 +3.3% er 2004</td><td>Fall Full-time 40.00 106.89 97.69 60.31 17.13 53.32 22.52 397.86 +3.7% Fall + Wir</td><td>2004 Part-time 25.00 19.54 12.06 3.43 10.66 4.50 97.15 +5.6% tter: 2004</td><td>Part-time Full-time 40.00 106.89 97.69 60.31 17.13 53.32 22.52 397.86 +3.7% Full-time Part-time Winte</td><td>194.30 r 2005 Part-time 25.00 21.96 19.54 12.06 3.43 10.66 4.50 97.15 +5.6% 795.72 194.30 r 2005</td></t<>	Landscape Architecture Students Graduate Architecture, Landscape & Design Student Union Graduate Students' Union Athletics & Recreation Hart House Health Service Student Services Student Affairs Total Change From Previous Year Graduate Studies	Full-time - - - - - - - - - - - - - - - - - - -	Part-time 0.00 41.42 19.93 12.30 3.43 10.88 4.59 92.55 +5.6% er 2005	Full-time 40.00 119.03 99.64 61.52 17.13 54.39 22.97 414.68 +4.2% Fall + Wir Fall	Part-time 25.00 22.33 19.93 12.30 3.43 10.88 4.59 98.46 +1.3% tter: 2005	Winte Full-time 40.00 119.03 99.64 61.52 17.13 54.39 22.97 414.68 +4.2% Full-time Part-time Winte	r 2006 Part-time 25.00 22.33 19.93 12.30 3.43 10.88 4.59 98.46 +1.3% 829.36 196.92 r 2006	Full-time 	Part-time 0.00 37.43 19.54 12.06 3.43 10.66 4.50 87.62 +3.3% er 2004	Fall Full-time 40.00 106.89 97.69 60.31 17.13 53.32 22.52 397.86 +3.7% Fall + Wir	2004 Part-time 25.00 19.54 12.06 3.43 10.66 4.50 97.15 +5.6% tter: 2004	Part-time Full-time 40.00 106.89 97.69 60.31 17.13 53.32 22.52 397.86 +3.7% Full-time Part-time Winte	194.30 r 2005 Part-time 25.00 21.96 19.54 12.06 3.43 10.66 4.50 97.15 +5.6% 795.72 194.30 r 2005
Athletics & Recreation – 19.93 99.64 19.93 99.64 19.93 - 19.54 97.69 19.54 60.31 12.06 60.31 12.06 60.31 12.06 60.31 12.06 60.31 17.13 3.43 17.13 3.43 17.13 3.43 17.13 3.43 17.13 3.43 17.13 3.43 17.13 3.43 17.13 3.43 17.13 3.43 17.13 3.43 17.13 3.43 17.13 3.43 17.13 3.43 17.13 3.43 17.13 3.43 17.13 3.43 10.66 53.32 10.66<	Landscape Architecture Students Graduate Architecture, Landscape & Design Student Union Graduate Students' Union Athletics & Recreation Hart House Health Service Student Services Student Affairs Total Change From Previous Year Graduate Studies Occupational Therapy and Physical Therapy	Full-time - - - - - - - - - - - - - - - - - - -	Part-time 0.00 41.42 19.93 12.30 3.43 10.88 4.59 92.55 +5.6% er 2005 Part-time	Full-time 40.00 119.03 99.64 61.52 17.13 54.39 22.97 414.68 +4.2% Fall + Wir Fall + Wir	Part-time 25.00 22.33 19.93 12.30 3.43 10.88 4.59 98.46 +1.3% ter: 2005 Part-time	Winte Full-time 40.00 119.03 99.64 61.52 17.13 54.39 22.97 414.68 +4.2% Full-time Part-time Winte Full-time	r 2006 Part-time 25.00 22.33 19.93 12.30 3.43 10.88 4.59 98.46 +1.3% 829.36 196.92 r 2006 Part-time	Full-time 	Part-time 0.00 37.43 19.54 12.06 3.43 10.66 4.50 87.62 +3.3% er 2004 Part-time	Fall Full-time 40.00 106.89 97.69 60.31 17.13 53.32 22.52 397.86 +3.7% Fall + Wir Fall - time	2004 Part-time 25.00 21.96 19.54 12.06 3.43 10.66 4.50 97.15 +5.6% ter: 2004 Part-time	Part-time Full-time 40.00 106.89 97.69 60.31 17.13 53.32 22.52 397.86 +3.7% Full-time Part-time Full-time	194.30 r 2005 Part-time 25.00 21.96 19.54 12.06 3.43 10.66 4.50 97.15 +5.6% 795.72 194.30 r 2005 Part-time
Hart House - 12.30 61.52 12.30 61.52 12.30 - 12.06 60.31 12.06 50.32 10.06 53.32 10.06 53.32 10.06 53.32 10.06 53.32 10.06 53.32 10.06 53.32 10.06 53.32 10.06 53.32 10.06 53.32 10.06 53.32 10.06 53.32 10.06 53.32 10.06 53.32 10	Landscape Architecture Students Graduate Architecture, Landscape & Design Student Union Graduate Students' Union Athletics & Recreation Hart House Health Service Student Services Student Affairs Total Change From Previous Year Graduate Studies Occupational Therapy and Physical Therapy Occupational Therapy & Physical Therapy Graduate Students (Full-time - - - - - - - - - - - - - - - - - - -	Part-time 0.00 41.42 19.93 12.30 3.43 10.88 4.59 92.55 +5.6% er 2005 Part-time 0.00	Full-time 40.00 119.03 99.64 61.52 17.13 54.39 22.97 414.68 +4.2% Fall + Wir Full-time 5.00	Part-time 25.00 22.33 19.93 12.30 3.43 10.88 4.59 98.46 +1.3% tter: 2005 Part-time 5.00	Winte Full-time 40.00 119.03 99.64 61.52 17.13 54.39 22.97 414.68 +4.2% Full-time Part-time Winte Full-time 5.00	r 2006 Part-time 25.00 22.33 19.93 12.30 3.43 10.88 4.59 98.46 1 .1.3% 829.36 196.92 r 2006 Part-time 5.00	Full-time 	Part-time 0.00 37.43 19.54 12.06 3.43 10.66 4.50 87.62 +3.3% er 2004 Part-time 0.00	Fall Full-time 40.00 106.89 97.69 60.31 17.13 53.32 22.52 397.86 +3.7% Fall + Wir Fall + Wir 5.00	2004 Part-time 25.00 21.96 19.54 12.06 3.43 10.66 4.50 97.15 +5.6% tter: 2004 Part-time 5.00	Part-time Full-time 40.00 106.89 97.69 60.31 17.13 53.32 22.52 397.86 +3.7% Full-time Part-time Winte Full-time 5.00	194.30 r 2005 Part-time 25.00 21.96 19.54 12.06 3.43 10.66 4.500 97.15 +5.6% 795.72 194.30 r 2005 Part-time 5.00
Health Service - 3.43 17.13 3.43 10.66 53.32 10.66 53.32 10.66 53.32 10.66 53.32 10.66 22.52 4.50 22.52 4.50 22.52 4.50 22.52 4.50 22.52 4.50 22.52 4.50 22.52 4.50 71.5 362.86	Landscape Architecture Students Graduate Architecture, Landscape & Design Student Union Graduate Students' Union Athletics & Recreation Hart House Health Service Student Services Student Affairs Total Change From Previous Year Graduate Studies Occupational Therapy and Physical Therapy Occupational Therapy & Physical Therapy Graduate Students (Graduate Students' Union	Full-time - - - - - - - - - - - - - - - - - - -	Part-time 0.00 41.42 19.93 12.30 3.43 10.88 4.59 92.55 +5.6% Part-time 0.00 41.42	Full-time 40.00 119.03 99.64 61.52 17.13 54.39 22.97 414.68 +4.2% Fall + Wir Full-time 5.00 119.03	Part-time 25.00 22.33 19.93 12.30 3.43 10.88 4.59 98.46 +1.3% tter: 2005 Part-time 5.00 22.33	Winte Full-time 40.00 119.03 99.64 61.52 17.13 54.39 22.97 414.68 +4.2% Full-time Part-time Full-time 5.00 119.03	r 2006 Part-time 25.00 22.33 19.93 12.30 3.43 10.88 4.59 98.46 +1.3% 829.36 196.92 r 2006 Part-time 5.00 22.33	Full-time 	Part-time 0.00 37.43 19.54 12.06 3.43 10.66 4.50 87.62 +3.3% Part-time 0.00 37.43	Fall Full-time 40.00 106.89 97.69 60.31 17.13 53.32 22.52 397.86 +3.7% Fall + Wir Full-time 5.00 106.89	2004 Part-time 25.00 21.96 19.54 12.06 3.43 10.66 4.50 97.15 +5.6% tter: 2004 Part-time 5.00 21.96	Part-time Winte Full-time 40.00 106.89 97.69 60.31 17.13 53.32 22.52 397.86 +3.7% Full-time Part-time Winte Full-time 5.00 106.89	194.30 r 2005 Part-time 25.00 21.96 19.54 12.06 3.43 10.66 4.50 97.15 r 5.6% 795.72 194.30 r 2005 Part-time 5.00 21.96
Student Services - 10.88 54.39 10.88 54.39 10.88 - 10.66 53.32	Landscape Architecture Students Graduate Architecture, Landscape & Design Student Union Graduate Students' Union Athletics & Recreation Hart House Health Service Student Services Student Affairs Total Change From Previous Year Graduate Studies Occupational Therapy and Physical Therapy Occupational Therapy & Physical Therapy Graduate Students (Graduate Students' Union Athletics & Recreation	Full-time - - - - - - - - - - - - - - - - - - -	Part-time 0.00 41.42 19.93 12.30 3.43 10.88 4.59 92.55 +5.6% er 2005 Part-time 0.00 41.42 19.93	Full-time 40.00 119.03 99.64 61.52 17.13 54.39 22.97 414.68 +4.2% Fall + Wir Full-time 5.00 119.03 99.64	Part-time 25.00 22.33 19.93 12.30 3.43 10.88 4.59 98.46 +1.3% tter: 2005 Part-time 5.00 22.33 19.93	Winte Full-time 40.00 119.03 99.64 61.52 17.13 54.39 22.97 414.68 +4.2% Full-time Part-time Vinte Full-time 5.00 119.03 99.64	r 2006 Part-time 25.00 22.33 19.93 12.30 3.43 10.88 4.59 98.46 +1.3% 829.36 196.92 r 2006 Part-time 5.00 22.33 19.93	Full-time	Part-time 0.00 37.43 19.54 12.06 3.43 10.66 4.50 87.62 +3.3% er 2004 Part-time 0.00 37.43 19.54	Fall Full-time 40.00 106.89 97.69 60.31 17.13 53.32 22.52 397.86 +3.7% Fall + Wir Full-time 5.00 106.89 97.69	2004 Part-time 25.00 21.96 19.54 12.06 3.43 10.66 4.50 97.15 +5.6% tter: 2004 Part-time 5.00 21.96 19.54	Part-time Winte Full-time 40.00 106.89 97.69 60.31 17.13 53.32 22.52 397.86 397.86 Part-time Part-time Vinte Full-time 5.00 106.89 97.69	194.30 r 2005 Part-time 25.00 21.96 19.54 12.06 3.43 10.66 4.50 97.15 +5.6% 795.72 194.30 r 2005 Part-time 5.00 21.96 19.54
Student Affairs - 4.59 22.97 4.59 22.97 4.59 - 4.50 22.52 4.50 22.52 4.50 22.52 4.50 22.52 4.50 22.52 4.50 22.52 4.50 22.52 4.50 22.52 4.50 22.52 4.50 22.52 4.50 77.1 362.86 77.15 362.86 77.15 362.86 77.15 362.86 77.15 362.86 77.12<	Landscape Architecture Students Graduate Architecture, Landscape & Design Student Union Graduate Students' Union Athletics & Recreation Hart House Health Service Student Services Student Affairs Total Change From Previous Year Graduate Studies Occupational Therapy and Physical Therapy Occupational Therapy & Physical Therapy Graduate Students Graduate Students' Union Athletics & Recreation Hart House	Full-time - - - - - - - - - - - - - - - - - - -	Part-time 0.00 41.42 19.93 12.30 3.43 10.88 4.59 92.55 +5.6% Part-time 0.00 41.42 19.93 12.30	Full-time 40.00 119.03 99.64 61.52 17.13 54.39 22.97 414.68 +4.2% Fall + Wir Full-time 5.00 119.03 99.64 61.52	Part-time 25.00 22.33 19.93 12.30 3.43 10.88 4.59 98.46 +1.3% tter: 2005 Part-time 5.00 22.33 19.93 12.30	Winte Full-time 40.00 119.03 99.64 61.52 17.13 54.39 22.97 414.68 +4.2% Full-time Part-time Full-time 5.000 119.03 99.64 61.52	r 2006 Part-time 25.00 22.33 19.93 12.30 3.43 10.88 4.59 98.46 +1.3% 829.36 196.92 r 2006 Part-time 5.00 22.33 19.93 12.30	Full-time	Part-time 0.00 37.43 19.54 12.06 3.43 10.66 4.50 87.62 +3.3% Part-time 0.00 37.43 19.54 12.06	Fall Full-time 40.00 106.89 97.69 60.31 17.13 53.32 22.52 397.86 +3.7% Fall + Wir Full-time 5.00 106.89 97.69 60.31	2004 Part-time 25.00 21.96 19.54 12.06 3.43 10.66 4.50 97.15 +5.6% tter: 2004 Part-time 5.00 21.96 19.54 12.06	Part-time Full-time 40.00 106.89 97.69 60.31 17.13 53.32 22.52 397.86 +3.7% Full-time Part-time Full-time 5.00 106.89 97.69 60.31	194.30 r 2005 Part-time 25.00 21.96 19.54 12.06 3.43 10.66 4.50 97.15 +5.6% 795.72 194.30 r 2005 Part-time 5.00 21.96 19.54 12.06
Total 0.00 92.55 379.68 78.46 379.68 78.46 0.00 87.62 362.86 77.15 362.86 77.15 Change From Previous Year +5.6% +4.6% +1.7% +4.6% +1.7% +3.3% +4.0% +7.2% +4.0% +7.2% Fall + Winter: Full - time 759.36 Fall + Winter: Full - time 725.7	Landscape Architecture Students Graduate Architecture, Landscape & Design Student Union Graduate Students' Union Athletics & Recreation Hart House Health Services Student Services Graduate Studies Occupational Therapy and Physical Therapy Occupational Therapy & Physical Therapy Graduate Students' Union Athletics & Recreation Hart House Health Service	Full-time - - - - - - - - - - - - - - - - - - -	Part-time 0.00 41.42 19.93 12.30 3.43 10.88 4.59 92.55 +5.6% er 2005 Part-time 0.00 41.42 19.93 12.30 3.43	Full-time 40.00 119.03 99.64 61.52 17.13 54.39 22.97 414.68 +4.2% Fall + Wir Full-time 5.00 119.03 99.64 61.52 119.03 99.64 61.52 17.13	Part-time 25.00 22.33 19.93 12.30 3.43 10.88 4.59 98.46 +1.3% tter: 2005 Part-time 5.00 22.33 19.93 12.30 3.43	Winte Full-time 40.00 119.03 99.64 61.52 17.13 54.39 22.97 414.68 +4.2% Full-time Part-time Full-time 5.00 119.03 99.64 61.52 17.13	r 2006 Part-time 25.00 22.33 19.93 12.30 3.43 10.88 4.59 98.46 +1.3% 829.36 196.92 r 2006 Part-time 5.00 22.33 19.93 12.30 3.43	Full-time	Part-time 0.00 37.43 19.54 12.06 3.43 10.66 4.50 87.62 +3.3% Part-time 0.00 37.43 19.54 12.06 3.43	Fall Full-time 40.00 106.89 97.69 60.31 17.13 53.32 22.52 397.86 +3.7% Fall + Wir Full-time 5.00 106.89 97.69 60.31 17.13	2004 Part-time 25.00 21.96 19.54 12.06 3.43 10.66 4.50 97.15 +5.6% nter: 2004 Part-time 5.00 21.96 19.54 12.06 3.43	Part-time Full-time 40.00 106.89 97.69 60.31 17.13 53.32 22.52 397.86 +3.7% Full-time Part-time Full-time 5.00 106.89 97.69 60.31 17.13	194.30 r 2005 Part-time 25.00 21.96 19.54 12.06 3.43 10.66 4.50 97.15 +5.6% 795.72 194.30 r 2005 Part-time 5.00 21.96 19.54 12.06 3.43
Change From Previous Year +5.6% +4.6% +1.7% +4.6% +1.7% +3.3% +4.0% +7.2% +7.2% +4.0% +7.2% +4.0% +7.2% +7.2% +7.2% +7.2% +7.2% +7.2% +7.2% +7.2% +7	Landscape Architecture Students Graduate Architecture, Landscape & Design Student Union Graduate Students' Union Athletics & Recreation Hart House Health Services Student Services Graduate Studies Occupational Therapy and Physical Therapy Occupational Therapy & Physical Therapy Graduate Students' Union Athletics & Recreation Hart House Health Service	Full-time - - - - - - - - - - - - - - - - - - -	Part-time 0.00 41.42 19.93 12.30 3.43 10.88 4.59 92.55 +5.6% er 2005 Part-time 0.00 41.42 19.93 12.30 3.43 10.88	Full-time 40.00 119.03 99.64 61.52 17.13 54.39 22.97 414.68 +4.2% Fall + Wir Fall + Wir 5.00 119.03 99.64 61.52 17.13 54.39	Part-time 25.00 22.33 19.93 12.30 3.43 10.88 4.59 98.46 +1.3% tter: 2005 Part-time 5.00 22.33 19.93 12.30 3.43 10.88	Winte Full-time 40.00 119.03 99.64 61.52 17.13 54.39 22.97 414.68 +4.2% Full-time Part-time Full-time 50.01 119.03 99.64 61.52 17.13 54.39	r 2006 Part-time 25.00 22.33 19.93 12.30 3.43 10.88 4.59 98.46 +1.3% 829.36 196.92 r 2006 Part-time 5.00 22.33 19.93 12.30 3.43	Full-time	Part-time 0.00 37.43 19.54 12.06 3.43 10.66 4.50 87.62 +3.3% Part-time 0.00 37.43 19.54 12.06 3.43 10.66	Fall Full-time 40.00 106.89 97.69 60.31 17.13 53.32 22.52 397.86 +3.7% Fall + Wir Full-time 5.00 106.89 97.69 60.31 17.13 53.32	2004 Part-time 25.00 21.96 19.54 12.06 3.43 10.66 4.50 97.15 +5.6% nter: 2004 Part-time 5.00 21.96 19.54 12.06 3.43	Part-time Winte Full-time 40.00 106.89 97.69 60.31 17.13 53.32 22.52 397.86 +3.7% Full-time Part-time Full-time 5.000 106.89 97.69 60.31 17.13 53.32	194.30 r 2005 Part-time 25.00 21.96 19.54 12.06 3.43 10.66 4.50 97.15 +5.6% 795.72 194.30 r 2005 Part-time 5.00 21.96 19.54 12.06 3.43
Fall + Winter: Full-time 759.36 Fall + Winter: Full-time 725.7	Landscape Architecture Students Graduate Architecture, Landscape & Design Student Union Graduate Students' Union Athletics & Recreation Hart House Health Service Student Services Student Affairs Total Change From Previous Year Graduate Studies Occupational Therapy and Physical Therapy Occupational Therapy & Physical Therapy Graduate Students' Union Athletics & Recreation Hart House Health Service Student Service	Full-time - - - - - - - - - - - - - - - - - - -	Part-time 0.00 41.42 19.93 12.30 3.43 10.88 4.59 92.55 +5.6% er 2005 Part-time 0.00 41.42 19.93 12.30 3.43 10.88	Full-time 40.00 119.03 99.64 61.52 17.13 54.39 22.97 414.68 +4.2% Fall + Wir Fall + Wir 5.00 119.03 99.64 61.52 17.13 54.39	Part-time 25.00 22.33 19.93 12.30 3.43 10.88 4.59 98.46 +1.3% tter: 2005 Part-time 5.00 22.33 19.93 12.30 3.43 10.88	Winte Full-time 40.00 119.03 99.64 61.52 17.13 54.39 22.97 414.68 +4.2% Full-time Part-time Full-time 50.01 119.03 99.64 61.52 17.13 54.39	r 2006 Part-time 25.00 22.33 19.93 12.30 3.43 10.88 4.59 98.46 +1.3% 829.36 196.92 r 2006 Part-time 5.00 22.33 19.93 12.30 3.43 10.88	Full-time	Part-time 0.00 37.43 19.54 12.06 3.43 10.66 4.50 87.62 +3.3% Part-time 0.00 37.43 19.54 12.06 3.43 10.66	Fall Full-time 40.00 106.89 97.69 60.31 17.13 53.32 22.52 397.86 +3.7% Fall + Wir Full-time 5.00 106.89 97.69 60.31 17.13 53.32	2004 Part-time 25.00 21.96 19.54 12.06 3.43 10.66 4.50 97.15 +5.6% nter: 2004 Part-time 5.00 21.96 19.54 12.06 3.43 10.66	Part-time Winte Full-time 40.00 106.89 97.69 60.31 17.13 53.32 22.52 397.86 +3.7% Full-time Part-time Full-time 5.000 106.89 97.69 60.31 17.13 53.32	194.30 r 2005 Part-time 25.00 21.96 19.54 12.06 3.43 10.66 4.50 97.15 +5.6% 795.72 194.30 r 2005 Part-time 5.00 21.96 19.54 12.06 3.43
Fall + Winter: Full-time 759.36 Fall + Winter: Full-time 725.7	Landscape Architecture Students Graduate Architecture, Landscape & Design Student Union Graduate Students' Union Athletics & Recreation Hart House Health Service Student Affairs Total Change From Previous Year Graduate Studies Occupational Therapy and Physical Therapy Occupational Therapy & Physical Therapy Graduate Students of Graduate Students' Union Athletics & Recreation Hart House Health Service Student Affairs	Full-time Full-time 	Part-time 0.00 41.42 19.93 12.30 3.43 10.88 4.59 92.55 +5.6% er 2005 Part-time 0.00 41.42 19.93 12.30 3.43 10.88 4.59	Full-time 40.00 119.03 99.64 61.52 17.13 54.39 22.97 414.68 +4.2% Fall Full-time 5.00 119.03 99.64 61.52 17.13 54.39 22.97	Part-time 25.00 22.33 19.93 12.30 3.43 10.88 4.59 98.46 +1.3% ter: 2005 Part-time 5.00 22.33 19.33 12.30 3.43 10.88 4.59	Winte Full-time 40.00 119.03 99.64 61.52 17.13 54.39 22.97 414.68 +4.2% Full-time Part-time 5.00 119.03 99.64 61.52 17.13 54.39 22.97	r 2006 Part-time 25.00 22.33 19.93 12.30 3.43 10.88 4.59 98.46 +1.3% 829.36 196.92 r 2006 Part-time 5.00 22.33 19.93 12.30 3.43 10.88 4.59	Full-time 	Part-time 0.00 37.43 19.54 12.06 3.43 10.66 4.50 87.62 +3.3% er 2004 Part-time 0.00 37.43 19.54 12.06 3.43 10.66 4.50	Fall Full-time 40.00 106.89 97.69 60.31 17.13 53.32 22.52 397.86 +3.7% Fall + Wir Full-time 5.00 106.89 97.69 60.31 17.13 53.32 22.52	2004 Part-time 25.00 21.96 19.54 12.06 3.43 10.66 4.50 97.15 +5.6% nter: 2004 Part-time 5.00 21.96 19.54 12.06 3.43 10.66 4.50	Part-time Full-time 40.00 106.89 97.69 60.31 17.13 52.252 397.86 +3.7% Full-time Part-time Winte Full-time 5.00 106.89 97.69 60.31 17.13 53.32 22.52	194.30 r 2005 Part-time 25.00 21.96 19.54 12.06 3.43 10.66 4.50 97.15 +5.6% 795.72 194.30 r 2005 Part-time 5.00 21.96 19.54 12.06 3.43 10.66 4.50 21.96 19.54 12.06 3.43 10.66 4.50 21.96 19.54 19.54 19.54 19.54 19.54 19.54 19.54 19.54 19.54 19.54 19.54 19.54 19.54 19.54 19.54 10.66 19.54 10.66 19.54 10.66 19.54 10.66 19.54 10.66 19.54 10.66 19.54 10.66 19.54 10.66 19.54 10.66 19.54 10.66 19.54 10.66 19.54 10.66 19.54 10.66 19.54 10.66 19.54 10.66 19.54 10.66 19.54 10.66 19.54 10.66 19.54 10.66 19.54 10.66 19.54 10.66 19.54 10.66 10.54 10.66 10.54 10.66 10.54 10.66 10.54 10.66 10.54 10.66 10.54 10.66 10.54 10.66 10.54 10.66 10.54 10.66 10.54 10.66 10.54 10.66 10.55 10.
	Landscape Architecture Students Graduate Architecture, Landscape & Design Student Union Graduate Students' Union Athletics & Recreation Hart House Health Service Student Affairs Total Graduate Studies Occupational Therapy and Physical Therapy Occupational Therapy & Physical Therapy Graduate Students of Graduate Students' Union Athletics & Recreation Hart House Health Service Student Services Student Affairs Total	Full-time Full-time 	Part-time 0.00 41.42 19.93 12.30 3.43 10.88 4.59 92.55 +5.6% er 2005 Part-time 0.00 41.42 19.93 12.30 3.43 10.88 4.59 92.55	Full-time 40.00 119.03 99.64 61.52 17.13 54.39 22.97 414.68 +4.2% Fall Full-time 5.00 119.03 99.64 5.00 119.03 99.64 5.00 119.03 99.64 5.00 119.03 99.64 5.12 7.13 54.39 22.97 379.68	Part-time 25.00 22.33 19.93 12.30 3.43 10.88 4.59 98.46 +1.3% nter: 2005 Part-time 5.00 22.33 19.93 12.30 3.43 10.88 4.59 78.46	Winte Full-time 40.00 119.03 99.64 61.52 17.13 54.39 22.97 414.68 +4.2% Full-time Part-time S00 119.03 99.64 61.52 17.13 54.39 22.97 379.68	r 2006 Part-time 25.00 22.33 19.93 12.30 3.43 10.88 4.59 98.46 +1.3% 829.36 196.92 r 2006 Part-time 5.00 22.33 19.93 12.30 3.43 10.88 4.59 78.46	Full-time 	Part-time 0.00 37.43 19.54 12.06 3.43 10.66 4.50 87.62 +3.3% er 2004 Part-time 0.00 37.43 19.54 12.56 3.43 10.66 4.50 87.62	Fall Full-time 40.00 106.89 97.69 60.31 17.13 53.32 22.52 397.86 +3.7% Fall + Wir Full-time 5.00 106.89 97.69 60.31 17.13 53.32 22.52 362.86	2004 Part-time 25.00 21.96 19.54 12.06 3.43 10.66 4.500 97.15 +5.6% tter: 2004 Part-time 5.00 21.96 19.54 12.06 3.43 10.66 4.50 77.15	Part-time Full-time 40.00 106.89 97.69 60.31 17.13 52.252 397.86 +3.7% Full-time Part-time Full-time 5.00 106.89 97.69 60.31 17.13 53.32 22.52 362.86	194.30 r 2005 Part-time 25.00 21.96 19.54 12.06 3.43 10.66 4.50 97.15 +5.6% 795.72 194.30 r 2005 Part-time 5.00 21.96 19.54 12.06 3.43 10.66 4.50 21.96 19.54 12.06 3.43 10.66 4.50 21.96 19.54 19.54 19.54 19.54 19.54 19.54 19.54 19.54 19.54 19.54 19.54 19.54 19.54 19.54 19.54 10.66 19.54 10.66 19.54 10.66 19.54 10.66 19.54 10.66 19.54 10.66 19.54 10.66 19.54 10.66 19.54 10.66 19.54 10.66 19.54 10.66 19.54 10.66 19.54 10.66 19.54 10.66 19.54 10.66 19.54 10.66 19.54 10.66 19.54 10.66 19.54 10.66 19.54 10.66 19.54 10.66 19.54 10.66 10.54 10.66 10.54 10.66 10.54 10.66 10.54 10.66 10.54 10.66 10.54 10.66 10.54 10.66 10.54 10.66 10.54 10.66 10.54 10.66 10.54 10.66 10.55 10.
	Landscape Architecture Students Graduate Architecture, Landscape & Design Student Union Graduate Students' Union Athletics & Recreation Hart House Health Service Student Affairs Total Graduate Studies Occupational Therapy and Physical Therapy Occupational Therapy & Physical Therapy Graduate Students of Graduate Students' Union Athletics & Recreation Hart House Health Service Student Services Student Affairs Total	Full-time Full-time 	Part-time 0.00 41.42 19.93 12.30 3.43 10.88 4.59 92.55 +5.6% er 2005 Part-time 0.00 41.42 19.93 12.30 3.43 10.88 4.59 92.55	Full-time 40.00 119.03 99.64 61.52 17.13 54.39 22.97 414.68 +4.2% Fall Full-time 5.00 119.03 99.64 61.52 17.13 54.39 22.97 379.68 +4.6%	Part-time 25.00 22.33 19.93 12.30 3.43 10.88 4.59 98.46 +1.3% tter: 2005 Part-time 5.00 22.33 19.93 12.30 3.43 19.93 12.30 3.43 19.88 4.59 78.46 +1.7%	Winte Full-time 40.00 119.03 99.64 61.52 17.13 54.39 22.97 414.68 +4.2% Full-time Part-time Winte Full-time 5.00 119.03 99.64 61.52 17.13 54.39 22.97 379.68 +4.6%	r 2006 Part-time 25.00 22.33 19.93 12.30 3.43 10.88 4.59 98.46 +1.3% 829.36 196.92 r 2006 Part-time 5.00 22.33 19.93 12.30 3.43 10.88 4.59 78.46 +1.7%	Full-time 	Part-time 0.00 37.43 19.54 12.06 3.43 10.66 4.50 87.62 +3.3% er 2004 Part-time 0.00 37.43 19.54 12.56 3.43 10.66 4.50 87.62	Fall Full-time 40.00 106.89 97.69 60.31 17.13 53.32 22.52 397.86 +3.7% Fall + Wir Full-time 5.00 106.89 97.69 60.31 17.13 53.32 22.52 362.86 +4.0%	2004 Part-time 25.00 21.96 19.54 12.06 3.43 10.66 4.50 97.15 +5.6% tter: 2004 Part-time 5.00 21.96 19.54 12.06 3.43 10.66 4.50 77.15 +7.2%	Part-time Winte Full-time 40.00 106.89 97.69 60.31 17.13 53.32 22.52 397.86 +3.7% Full-time Part-time Winte Full-time 5.00 106.89 97.69 60.31 17.13 53.32 22.52 362.86 +4.0%	194.30 r 2005 Part-time 25.00 21.96 19.54 12.06 3.43 10.66 4.500 97.15 +5.6% 795.72 194.30 r 2005 Part-time 5.00 21.96 19.54 12.06 3.43 10.66 3.43 10.66 3.43 10.66 3.43 10.66 3.43 10.66 3.43 10.66 3.43 10.66 3.43 10.66 3.43 10.66 3.43 10.66 19.54 19.55 1





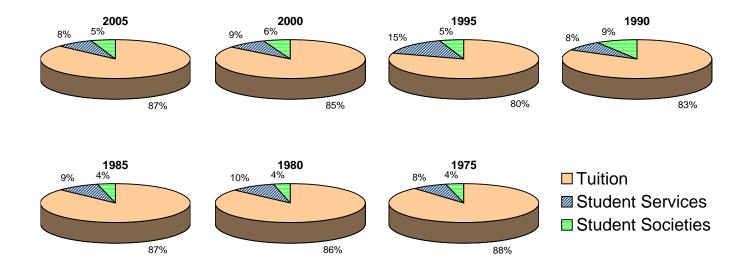


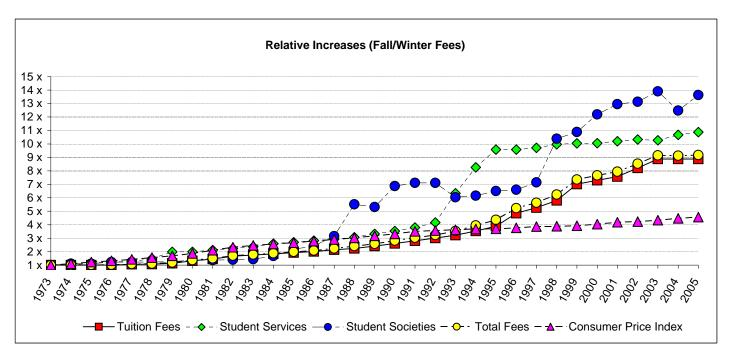




Typical Fall-Winter Full-time Student Fees Since 1973

The fees for a "typical fall-winter full-time student" are the average fees charged through the fall and winter academic period to a full-time University College student (with a course load of 5.0 FCE) and a full-time first year Applied Science and Engineering student. See next page for data.





Data Used for Charts on Pages 13-14

YEAR		RELA	IVE CH	ANGES		то	TAL FALL-	WINTER FE	ES	STU	JDENT SE	RVICE F	EES	STUDEN	IT SOCIE	TY FEES	CONSUMER
	Tuition	Student	Student	Inflation	Total	Tuition Fees	Student	Student	Total Fees	Athletics &	Hart House	Health	Student	U.C. Lit. +	Eng.	SAC St.	PRICE
	Fees	Services	Societies		Fees		Services	Societies		Recreation		Service	Services +	ASSU	Society	George +	INDEX
							(Total)	(UC/Eng. Ave+SAC)					Student Affairs			Varsity + CIUT	
1973	1.00	1.00	1.00	1.00	1.00	\$630.00	\$47.00	\$25.25	\$702.25	\$15.00	\$20.00	\$12.00	Allalis	\$10.00	\$12.50	\$14.00	7.8%
1974	1.00	1.00	1.11	1.00	1.00	\$630.00	\$47.00	\$28.00	\$705.00	\$15.00	\$20.00	\$12.00		\$10.00	\$15.00	\$15.50	10.8%
1975	1.00	1.15	1.11	1.23	1.01	\$630.00	\$54.00	\$28.00	\$712.00	\$20.00	\$22.00	\$12.00		\$10.00	\$15.00	\$15.50	10.8%
1976	1.00	1.26	1.23	1.32	1.03	\$630.00	\$59.00	\$31.00	\$720.00	\$25.00	\$22.00	\$12.00		\$16.00	\$17.00	\$14.50	7.5%
1977	1.06	1.27	1.23	1.43	1.08	\$670.00	\$59.50	\$31.00	\$760.50	\$25.00	\$22.00	\$12.50		\$16.00	\$17.00	\$14.50	8.0%
1978	1.07	1.49	1.23	1.55	1.11	\$675.00	\$70.00	\$31.00	\$776.00	\$26.50	\$25.00	\$18.50		\$16.00	\$17.00	\$14.50	9.0%
1979	1.13	1.99	1.27	1.69	1.19	\$710.00	\$93.50	\$32.00	\$835.50	\$43.00	\$32.00	\$18.50		\$18.00	\$17.00	\$14.50	9.1%
1980	1.33	1.99	1.37	1.87	1.37	\$835.00	\$93.50	\$34.50	\$963.00	\$43.00	\$32.00	\$18.50		\$18.00	\$22.00	\$14.50	10.2%
1981	1.45	2.12	1.37	2.10	1.49	\$915.00	\$99.50	\$34.50	\$1,049.00	\$47.00	\$34.00	\$18.50		\$18.00	\$22.00	\$14.50	12.4%
1982	1.67	2.24	1.41	2.33	1.70	\$1,050.00	\$105.25	\$35.50	\$1,190.75	\$49.75	\$37.00	\$18.50		\$20.00	\$22.00	\$14.50	10.9%
1983	1.75	2.36	1.44	2.46	1.78	\$1,102.00	\$111.00	\$36.25	\$1,249.25	\$52.50	\$40.00	\$18.50		\$20.00	\$22.00	\$15.25	5.7%
1984	1.84	2.60	1.67	2.57	1.88	\$1,157.00	\$122.00	\$42.25	\$1,321.25	\$55.50	\$43.00	\$23.50		\$26.00	\$22.00	\$18.25	4.4%
1985	1.93	2.70	2.17	2.67	1.99	\$1,215.00	\$126.75	\$54.88	\$1,396.63	\$58.25	\$45.00	\$23.50		\$26.00	\$41.25	\$21.25	3.9%
1986	2.01	2.81	2.43	2.78	2.08	\$1,265.00	\$132.25	\$61.38	\$1,458.63	\$60.75	\$48.00	\$23.50		\$26.00	\$46.75	\$25.00	4.2%
1987	2.14	2.93	3.15	2.90	2.23	\$1,350.00	\$137.50	\$79.54	\$1,567.04	\$63.50	\$50.50	\$23.50		\$40.75	\$49.75	\$34.29	4.4%
1988	2.24	3.07	5.52	3.02	2.41	\$1,410.00	\$144.25	\$139.42	\$1,693.67	\$67.75	\$53.00	\$23.50		\$40.75	\$155.50	\$41.29	4.0%
1989	2.41	3.32	5.32	3.17	2.58	\$1,520.00	\$156.00	\$134.29	\$1,810.29	\$72.25	\$56.75	\$27.00		\$44.50	\$155.50	\$34.29	5.0%
1990	2.60	3.54	6.87	3.32	2.82	\$1,640.00	\$166.25	\$173.50	\$1,979.75	\$76.75	\$61.00	\$28.50		\$52.50	\$160.50	\$67.00	4.8%
1991	2.81	3.80	7.11	3.51	3.03	\$1,770.00	\$178.50	\$179.47	\$2,127.97	\$81.25	\$65.90	\$31.35		\$52.50	\$167.00	\$69.72	5.6%
1992	3.01	4.16	7.11	3.56	3.23	\$1,895.00	\$195.65	\$179.64	\$2,270.29	\$87.00	\$75.40	\$33.25		\$52.50	\$167.87	\$69.45	1.5%
1993	3.22	6.34	6.03	3.63	3.53	\$2,027.65	\$297.92	\$152.35	\$2,477.92	\$94.50	\$108.50	\$33.25	\$61.67	\$54.75	\$168.34	\$40.80	1.8%
1994	3.54	8.27	6.16	3.69	3.95	\$2,228.00	\$388.49	\$155.56	\$2,772.05	\$117.00	\$113.90	\$34.25	\$123.34	\$56.75	\$170.92	\$41.72	1.8%
1995	3.89	9.58	6.50	3.70	4.36	\$2,451.00	\$450.15	\$164.12	\$3,065.27	\$117.00	\$113.90	\$34.25	\$185.00	\$41.75	\$176.00	\$55.24	0.2%
1996	4.85	9.58	6.60	3.77	5.23	\$3,057.00	\$450.15	\$166.63	\$3,673.78	\$117.00	\$113.90	\$34.25	\$185.00	\$41.75	\$176.76	\$57.37	1.9%
1997	5.27	9.71	7.14	3.86	5.63	\$3,319.90	\$456.40	\$180.26	\$3,956.56	\$163.42	\$115.61	\$34.25	\$143.12	\$43.75	\$195.56	\$60.60	2.5%
1998	5.80	9.97	10.39	3.89	6.24	\$3,654.00	\$468.70	\$262.28	\$4,384.98	\$168.81	\$119.66	\$34.25	\$145.98	\$43.75	\$195.82	\$142.49	0.7%
1999	7.01	10.04	10.89	3.93	7.35	\$4,417.50	\$472.07	\$274.96	\$5,164.53	\$172.18	\$119.66	\$34.25	\$145.98	\$44.00	\$196.15	\$154.88	0.9%
2000	7.30	10.05	12.19	4.04	7.66	\$4,600.50	\$472.37	\$307.87	\$5,380.74	\$173.16	\$119.66	\$34.25	\$145.30	\$44.00	\$201.96	\$184.89	2.9%
2001	7.57	10.20	12.96	4.18	7.94	\$4,771.00	\$479.35	\$327.23	\$5,577.58	\$179.56	\$120.24	\$34.25	\$145.30	\$44.00	\$201.96	\$204.25	3.5%
2002	8.22	10.33	13.13	4.23	8.54	\$5,178.50	\$485.62	\$331.51	\$5,995.63	\$179.56	\$124.39	\$34.25	\$147.42	\$44.00	\$177.38	\$220.82	1.1%
2003	8.88	10.27	13.90	4.35	9.15	\$5,592.50	\$482.68	\$351.04	\$6,426.22	\$183.16	\$116.54	\$34.26	\$148.72	\$44.04	\$175.48	\$241.28	2.8%
2004	8.88	10.68	12.48	4.48	9.13	\$5,592.50	\$501.94	\$315.00	\$6,409.44	\$195.38	\$120.62	\$34.26	\$151.68	\$44.04	\$176.68	\$204.64	3.0%
2005	8.88	10.88	13.64	4.56	9.18	\$5,592.50	\$511.30	\$344.38	\$6,448.18	\$199.28	\$123.04	\$34.26	\$154.72	\$44.04	\$208.44	\$218.14	1.9%

NOTES ON DATA:

 Prior to 1996-97, tuition is reported as the academic fees paid by either a full-time Applied Science and Engineering student or a full-time Arts & Science student with a course load of 5.0 FCE. Beginning in 1996-97, tuition is reported as the average paid by a full-time year 1 Applied Science and Engineering student and a full-time Arts & Science student with a course load of 5.0 FCE.

2) Prior to 1977-78, the Athletics and Recreation fee is reported as the average of the men's athletics fee and the women's athletics fee.

3) The Athletics & Recreation and Hart House fees for 1982-83 are reported as the average of the 1981-82 and 1983-84 fees as no records of the 1982-83 fees are available.

4) The Consumer Price Index is reported as the Ontario December to December cost of living increase for the previous year as calculated by Statistics Canada.

Schedule 1: Student Society Fees

Student Societies	Summe Full-time		Fall 2 Full-time		Winte Full-time		Summe Full-time		Fall 2 Full-time		Winter Full-time	
Arts & Science Students' Union												_
Society	5.50		5.50		5.50		5.50		5.50		5.50	
TOTAL	\$5.50	\$0.00	\$5.50	\$0.00	\$5.50	\$0.00	\$5.50	\$0.00	\$5.50	\$0.00	\$5.50	\$0.00
Change From Previous Year	+0.0% +0.00		+0.0% +0.00		+0.0% +0.00		+0.0% +0.00		+0.0% +0.00		+0.0% +0.00	
Association of Part-time Undergraduate Students	10.00		10.00		10.00		10.00		10.00		10.00	
Society		10.00		10.00		10.00		10.00		10.00		10.00
Ontario Public Interest Research Group (refundable)		1.00		0.50		0.50		1.00		0.50		0.50
Canadian Federation of Students (CFS) & CFS-Ontario (cost of living increases permitted without referendum - approved fall												
2002)		3.14		3.20		3.20				3.14		3.14
Accident & Prescription Drug Insurance Plan (refundable;												
increases up to 10% permitted without referendum - approved spring 1994)				24.24		24.24				22.04		22.04
Provincial Sales Tax on Accident & Prescription Drug Insurance												
Plan (refundable)				1.94		1.94				1.76		1.76
Dental Plan (refundable; increases up to 10% permitted without referendum - approved spring of 2005)				25.42		25.42						
Provincial Sales Tax on Dental Plan (refundable)				2.03		2.03						
TOTAL	\$0.00	\$14.14	\$0.00	\$67.33	\$0.00	\$67.33	\$0.00	\$11.00	\$0.00	\$37.44	\$0.00	\$37.44
Change From Previous Year		+28.5%		+79.8%		+79.8%		+0.0%		+16.5%		+16.5%
		+3.14		+29.89		+29.89		+0.00		+5.30		+5.30
Cardiovascular Sciences Collaborative Program Student Associa	ation		F 00	E 00	E 00	E 00			5.00	E 00	5.00	E 00
Society - See Note 3 TOTAL	\$0.00	\$0.00	5.00 \$5.00	5.00 \$5.00	5.00 \$5.00	5.00 \$5.00	\$0.00	\$0.00	5.00 \$5.00	5.00 \$5.00	5.00 \$5.00	5.00 \$5.00
Change From Previous Year	ψ0.00	ψ0.00	+0.0%	+0.0%	+0.0%	+0.0%	ψ0.00	ψ0.00	(new)	(new)	(new)	(new
			+0.00	+0.00	+0.00	+0.00			(()	()	()
Dental Students' Society												
Society (cost of living increases permitted without referendum -												
approved spring 1994)			15.00		15.00				15.00		15.00	
TOTAL	\$0.00	\$0.00	\$15.00	\$0.00	\$15.00	\$0.00	\$0.00	\$0.00	\$15.00	\$0.00	\$15.00	\$0.00
Change From Previous Year			+0.0% +0.00		+0.0% +0.00				+0.0% +0.00		+0.0% +0.00	
Engineering Society			+0.00		+0.00				+0.00		+0.00	
Society (cost of living increases permitted without referendum -												
approved spring 1991)			20.84		20.84				20.46		20.46	
Engineering Employment Office (through 2006-07; referendum												
required for continuation)			12.50		12.50				10.00		10.00	
Engineering Athletic Association			4.50		4.50				4.50		4.50	
Formula SAE Racing Team (through 2006-07; referendum					4.50						4.00	
required for continuation)			1.50		1.50				1.00		1.00	
Blue Sky Solar Car Team (through 2005-06 referendum required for continuation)			2.38		2.38				2.38		2.38	
Special Projects Levy (through 2005-06 referendum required for			2.00		2.50				2.00		2.50	
continuation)			50.00		50.00				50.00		50.00	
Atrium Renovation Project (through 2006-07; referendum												
required for continuation)			12.50		12.50							
TOTAL	\$0.00	\$0.00	\$104.22	\$0.00	\$104.22	\$0.00	\$0.00	\$0.00	\$88.34	\$0.00	\$88.34	\$0.00
Change From Previous Year			+18.0% +15.88		+18.0% +15.88				+0.7% +0.60		+0.7% +0.60	
Erindale College Student Union			+10.00		+10.00				+0.00		+0.00	
Society	12.13		12.13		12.13		12.13		12.13		12.13	
Library Enhancement Fund	5.00		5.00		5.00		5.00		5.00		5.00	
Student Centre Levy (reduced to \$12.50 per session beginning in												
Fall 2009)	26.00		26.00		26.00		26.00		26.00		26.00	
On Campus First Aid Emergency Response			0.20		0.20							
TOTAL	\$43.13	\$0.00	\$43.33	\$0.00	\$43.33	\$0.00	\$43.13	\$0.00	\$43.13	\$0.00	\$43.13 +0.0%	\$0.00
Change From Previous Year	+0.0% +0.00		+0.5% +0.20		+0.5% +0.20		+0.0% +0.00		+0.0% +0.00		+0.0%	
Erindale Part-time Undergraduate Students	+0.00		+0.20		+0.20		10.00		+0.00		+0.00	
Society		2.00		1.00		1.00		2.00		1.00		1.00
Student Centre Levy (reduced to \$3.75 per session beginning in												
Fall 2009)		15.60		7.80		7.80		15.60		7.80		7.80
TOTAL	\$0.00	\$17.60	\$0.00	\$8.80	\$0.00	\$8.80	\$0.00	\$17.60	\$0.00	\$8.80	\$0.00	\$8.80
Change From Previous Year		+0.0% +0.00		+0.0% +0.00		+0.0% +0.00		+0.0% +0.00		+0.0% +0.00		+0.0% +0.00
Graduate Business Council		+0.00		+ 0.00		+0.00		÷0.00		+0.00		-0.0U
Society		20.00	20.00	10.00	20.00	10.00		20.00	20.00	10.00	20.00	10.00
TOTAL	\$0.00	\$20.00	\$20.00	\$10.00	\$20.00	\$10.00	\$0.00	\$20.00	\$20.00	\$10.00	\$20.00	\$10.00
Change From Previous Year		+0.0%	+0.0%	+0.0%	+0.0%	+0.0%		+0.0%	+0.0%	+0.0%	+0.0%	+0.0%
		+0.00	+0.00	+0.00	+0.00	+0.00		+0.00	+0.00	+0.00	+0.00	+0.00
Graduate Architecture, Landscape & Design Student Union (Arch	hitecture a	nd Design	Students)									
Society (through 2006-07; member approval required for				0						05.55		<u> </u>
continuation) TOTAL	\$0.00	¢0.00	42.50	25.00	42.50	25.00	\$0.00	\$0.00	42.50	25.00	42.50	25.0
Change From Previous Year	\$0.00	\$0.00	\$42.50 +0.0%	\$25.00 +0.0%	\$42.50 +0.0%	\$25.00 +0.0%	Φ 0.00	φ υ. 00	\$42.50 +0.0%	\$25.00 +0.0%	\$42.50 +0.0%	\$25.00 +0.09
												TU.U%

Student Societies	6		Fall		\A/! /	* 2000	6	or 2004	F -11 4	2004	14/2	2005
Student Societies		er 2005 Part-time	Fall Full-time			r 2006 Part-time	Summe Full-time		Fall 2 Full-time		Winter Full-time	
Graduate Architecture, Landscape & Design Student Union (Land												
Society (through 2006-07; member approval required for			40.00	05.00	40.00	05.00			40.00	05.00	40.00	05.00
continuation) TOTAL	\$0.00	\$0.00	40.00 \$40.00	25.00 \$25.00	40.00 \$40.00	25.00 \$25.00	\$0.00	\$0.00	40.00 \$40.00	25.00 \$25.00	40.00 \$40.00	25.00 \$25.00
Change From Previous Year	\$0.00	ţ	+0.0%	+0.0%	+0.0%	+0.0%	\$0.00	<i>Q</i>	+0.0%	+0.0%	+0.0%	+0.0%
			+0.00	+0.00	+0.00	+0.00			+0.00	+0.00	+0.00	+0.00
Graduate Students' Union												
Society (cost of living increases permitted without referendum - approved spring 1990)		27.82	28.35	14.18	28.35	14.18		27.01	27.82	13.91	27.82	13.91
Canadian Federation of Students (CFS) & CFS-Ontario (cost of												
living increases permitted without referendum - approved spring												
1998) Ontario Public Interest Research Group (refundable)		6.60 2.50	6.71 2.50	3.36 1.25	6.71 2.50	3.36 1.25		6.42 2.50	6.60 2.50	3.30 1.25	6.60 2.50	3.30 1.25
Downtown Legal Services (refundable)		1.50	2.50	0.75	1.50	0.75		2.50	2.50 1.50	0.75	2.50	0.75
Women's Centre (refundable)		0.50	0.50	0.25	0.50	0.25		0.50	0.50	0.25	0.50	0.25
The Peer Review (refundable; cost of living increases permitted												
without referendum - approved spring 2004) Supplementary Health Coverage (refundable; increases up to		2.50	2.54	2.54	2.54	2.54			2.50	2.50	2.50	2.50
health industry index permitted without referendum - current												
provisions approved spring 1999)			69.84		69.84				59.23		59.23	
Supplementary Health Coverage Administrative Fee (refundable)			1.50		1.50				4.50		4.50	
Provincial Sales Tax on Supplementary Health Coverage			1.50		1.50				1.50		1.50	
(refundable)			5.59		5.59				4.74		4.74	
TOTAL	\$0.00	\$41.42	\$119.03	\$22.33	\$119.03	\$22.33	\$0.00	\$37.43	\$106.89	\$21.96	\$106.89	\$21.96
Change From Previous Year		+10.7% +3.99	+11.4% +12.14	+1.7% +0.37	+11.4% +12.14	+1.7% +0.37		+2.4% +0.89	+4.3% +4.42	+17.3% +3.24	+4.3% +4.42	+17.3% +3.24
Information Studies Student Council/Doctoral Students Associat	ion	+3.33	T12.14	+0.57	112.14	+0.57		+0.03	17.72	+5.24	17.72	+3.24
Technology Upgrade Fund (through 2006-07; referendum												
required for continuation)			50.00	25.00	50.00	25.00			50.00	25.00	50.00	25.00
TOTAL Change From Previous Year	\$0.00	\$0.00	\$50.00 +0.0%	\$25.00 +0.0%	\$50.00 +0.0%	\$25.00 +0.0%	\$0.00	\$0.00	\$50.00 +0.0%	\$25.00 +0.0%	\$50.00 +0.0%	\$25.00 +0.0%
Change From Frevious Feat			+0.070	+0.00	+0.070	+0.00			+0.00	+0.070	+0.00	+0.00
Innis College Student Society												
Society (cost of living increases permitted without referendum -												
approved spring 2000) Harold Innis Foundation			18.21 0.50	18.21 0.50	18.21 0.50	18.21 0.50			18.21 0.50	18.21 0.50	18.21 0.50	18.21 0.50
Refugee Student Fund			3.50	3.50	3.50	3.50			3.50	3.50	3.50	3.50
TOTĂL	\$0.00	\$0.00	\$22.21	\$22.21	\$22.21	\$22.21	\$0.00	\$0.00	\$22.21	\$22.21	\$22.21	\$22.21
Change From Previous Year			+0.0% +0.00	+0.0% +0.00	+0.0% +0.00	+0.0% +0.00			+0.0% +0.00	+0.0% +0.00	+0.0% +0.00	+0.0% +0.00
Medical Society			+0.00	+0.00	+0.00	+0.00			+0.00	+0.00	+0.00	+0.00
Society			23.77		23.77				23.77		23.77	
Canadian Federation of Medical Students			5.50		5.50				5.50		5.50	
TOTAL Change From Previous Year	\$0.00	\$0.00	\$29.27 +0.0%	\$0.00	\$29.27 +0.0%	\$0.00	\$0.00	\$0.00	\$29.27 +0.0%	\$0.00	\$29.27 +0.0%	\$0.00
Change From Frevious Teal			+0.0%		+0.0%				+0.0%		+0.0%	
The Medium												
Society			3.63	1.21	3.63	1.21			3.63	1.21	3.63	1.21
TOTAL Change From Previous Year	\$0.00	\$0.00	\$3.63 +0.0%	\$1.21 +0.0%	\$3.63 +0.0%	\$1.21 +0.0%	\$0.00	\$0.00	\$3.63 +0.0%	\$1.21 +0.0%	\$3.63 +0.0%	\$1.21 +0.0%
Change From Frevious Feat			+0.070	+0.00	+0.070	+0.00			+0.00	+0.070	+0.00	+0.00
U of T at Mississauga Athletics Council												
Society	2.77	2.77	4.30	1.39	4.30	1.39	2.77	2.77	4.30	1.39	4.30	1.39
TOTAL Change From Previous Year	\$2.77 +0.0%	\$2.77 +0.0%	\$4.30 +0.0%	\$1.39 +0.0%	\$4.30 +0.0%	\$1.39 +0.0%	\$2.77 +0.0%	\$2.77 +0.0%	\$4.30 +0.0%	\$1.39 +0.0%	\$4.30 +0.0%	\$1.39 +0.0%
Change From Frovous Four	+0.00	+0.00	+0.00	+0.00	+0.00	+0.00	+0.00	+0.00	+0.00	+0.00	+0.00	+0.00
Music Undergraduate Society												
Society			7.50		7.50				7.50		7.50	
TOTAL Change From Previous Year	\$0.00	\$0.00	\$7.50 +0.0%	\$0.00	\$7.50 +0.0%	\$0.00	\$0.00	\$0.00	\$7.50 +0.0%	\$0.00	\$7.50 +0.0%	\$0.00
Change From Frevous Fear			+0.070		+0.070				+0.00		+0.00	
New College Student Council												
Society			16.00	6.00	16.00	6.00			16.00	6.00	16.00	6.00
Admission Scholarships Computing Facilities and Capital Fund (through 2006-07;			1.00	1.00	1.00	1.00			1.00	1.00	1.00	1.00
			10.00	5.00	10.00	5.00			10.00	5.00	10.00	5.00
referendum required for continuation)						\$12.00	\$0.00	\$0.00	\$27.00	\$12.00	\$27.00	\$12.00
TOTAL	\$0.00	\$0.00	\$27.00	\$12.00	\$27.00		40.00					
	\$0.00	\$0.00	+0.0%	+0.0%	+0.0%	+0.0%	ţ		+0.0%	+0.0%	+0.0%	+0.0%
TOTAL Change From Previous Year	\$0.00	\$0.00							+0.0% +0.00	+0.0% +0.00		+0.0% +0.00
TOTAL Change From Previous Year Nursing Students' Council	\$0.00	\$0.00	+0.0% +0.00	+0.0%	+0.0% +0.00	+0.0%			+0.00		+0.0% +0.00	
TOTAL Change From Previous Year	\$0.00	\$0.00	+0.0%	+0.0%	+0.0%	+0.0%					+0.0%	
TOTAL Change From Previous Year Nursing Students' Council Society	\$0.00 \$0.00	\$0.00 \$0.00	+0.0% +0.00 17.00	+0.0% +0.00	+0.0% +0.00	+0.0% +0.00	\$0.00	\$0.00	+0.00	+0.00	+0.0% +0.00 17.00	+0.00

	-		nequie d									
Student Societies	Summe Full-time		Fall 2 Full-time		Winter Full-time		Summe Full-time		Fall 2 Full-time		Winter Full-time	
Undergraduate Pharmacy Society												
Society (cost of living increases permitted without referendum -		1										
approved spring 1991)		1	17.38		17.38				17.38		17.38	
Canadian Association of Pharmacy Students and Interns		Ì	5.50		5.50				3.87		3.87	
Graduation Events		AA AA	7.50	^	7.50	AA AA			7.50	AA AA	7.50	AA AA
TOTAL	\$0.00	\$0.00	\$30.38	\$0.00	\$30.38	\$0.00	\$0.00	\$0.00	\$28.75	\$0.00	\$28.75	\$0.00
Change From Previous Year		1	+5.7% +1.63		+5.7% +1.63				+0.0% +0.00		+0.0% +0.00	
Occupational Therapy & Physical Therapy Graduate Students Co	ouncil		11.00		11.00				10.00		10.00	
Society		l I	5.00	5.00	5.00	5.00			5.00	5.00	5.00	5.00
TOTAL	\$0.00	\$0.00	\$5.00	\$5.00	\$5.00	\$5.00	\$0.00	\$0.00	\$5.00	\$5.00	\$5.00	\$5.00
Change From Previous Year			+0.0%	+0.0%	+0.0%	+0.0%			+0.0%	+0.0%	+0.0%	+0.0%
		ı	+0.00	+0.00	+0.00	+0.00			+0.00	+0.00	+0.00	+0.00
Physical Education & Health Undergraduate Association		l I										
Society	¢0.00	¢0.00	17.50	¢0.00	17.50	¢0.00	¢0.00	¢0.00	17.50	¢0.00	17.50	¢0.00
TOTAL Change From Previous Year	\$0.00	\$0.00	\$17.50 +0.0%	\$0.00	\$17.50 +0.0%	\$0.00	\$0.00	\$0.00	\$17.50 +0.0%	\$0.00	\$17.50 +0.0%	\$0.00
Change From Frevious Fear		l I	+0.00		+0.00				+0.078		+0.078	
Scarborough College Athletic Association			10.00		10.00				10.00		10.00	
Society		1	3.50		3.50				3.50		3.50	
TOTAL	\$0.00	\$0.00	\$3.50	\$0.00	\$3.50	\$0.00	\$0.00	\$0.00	\$3.50	\$0.00	\$3.50	\$0.00
Change From Previous Year			+0.0%		+0.0%				+0.0%		+0.0%	
			+0.00		+0.00				+0.00		+0.00	
Scarborough Campus Community Radio (CSCR)		1										
Society	AA	AA	2.00	A	2.00	AA	AA	AA	2.00	66	2.00	
TOTAL	\$0.00	\$0.00	\$2.00	\$0.00	\$2.00	\$0.00	\$0.00	\$0.00	\$2.00	\$0.00	\$2.00	\$0.00
Change From Previous Year		l I	+0.0% +0.00		+0.0% +0.00				+0.0% +0.00		+0.0% +0.00	
Scarborough Campus Students' Union			+0.00		+0.00				+0.00		+0.00	
Society (cost of living increases permitted without referendum –		l I										
approved fall 2002)	21.68	1.18	22.09	1.20	22.09	1.20	10.28	1.16	21.68	1.18	21.68	1.18
Refugee Student Program (through 2007-08; SCSU Board		-				-		-		-		-
approval of continuation)	0.75	0.25	0.75	0.25	0.75	0.25	0.75	0.25	0.75	0.25	0.75	0.25
Student Centre (cost of living increases permitted without		Ì										
referendum - approved spring 2001)	31.65	9.49	32.25	9.67	32.25	9.67	31.18	9.35	31.65	9.49	31.65	9.49
Women's Centre (refundable)	1.50	1	1.50		1.50				1.50		1.50	
Downtown Legal Services (refundable)	0.50	Ì	0.50		0.50				0.50		0.50	
Orientation (refundable)	0.50	1	0.50		0.50				0.50		0.50	
Blue Sky Solar Car Team (refundable)	0.13	1	0.13		0.13				0.13		0.13	
Day Care Subsidy (refundable)	0.50 1.00	Ì	0.50 1.00		0.50 1.00				0.50 1.00		0.50 1.00	
Wheelchair Accessibility Projects Refugee Student Fund	0.30	Ì	0.30		0.30				0.30		0.30	
Health Initiatives in Developing Countries (refundable)	0.30	1	0.30		0.30				0.30		0.30	
Foster Children Program	0.25	1	0.25		0.25				0.25		0.25	
U of T Environmental Resource Network (refundable)	0.25	Ì	0.25		0.25				0.25		0.25	
Canadian Federation of Students (CFS) & CFS-Ontario (cost of		Ì										
living increases permitted without referendum - approved fall		1										
2002)	6.27	1	6.39		6.39							
Frontier College Students for Literacy - UTSC (refundable; fall		1										
and winter only)		1	0.50	0.10	0.50	0.10						
Accident & Prescription Drug Insurance Plan (refundable;		1										
increases up to 10% permitted without referendum - current		1									05 53	
provisions approved spring of 1998)		Ì	34.68		34.68				35.57		35.57	
Accident & Prescription Drug Insurance Plan Administration Fee (refundable; increases up to 10% permitted without referendum -		1										
current provisions approved spring of 1998)		1	3.22		3.22				3.16		3.16	
Provincial Sales Tax on Accident & Prescription Drug Insurance		1	0.22		0.22				0.10		0.10	
Plan (refundable)		1	2.77		2.77				2.85		2.85	
Dental Plan (refundable; increases up to 10% permitted without		1										
referendum - approved spring of 1998) - See Note 2		1	33.00		33.00				32.38		32.38	
Dental Plan Administration Fee (refundable; increases up to 10%		Ì										
permitted without referendum - current provisions approved		1										
spring of 1998)		I	3.22		3.22				3.16		3.16	
Provincial Sales Tax on Dental Plan (refundable)	\$65.00	640.00	2.64	£44.00	2.64	\$44.0C	640.04	\$40 TC	2.59	\$40.0C	2.59	¢40.00
TOTAL Change From Previous Year	\$65.33 +54.8%	\$10.92 +1.5%	\$146.49 +5.6%	\$11.22 +2.7%	\$146.49 +5.6%	\$11.22 +2.7%	\$42.21 +2.8%	\$10.76 +2.7%		\$10.92 +1.5%	\$138.77 +228.8%	\$10.92 +1.5%
	+54.8%	+1.5%	+5.6%	+2.7%	+5.6%	+2.7%	+2.8%	+2.7%		+1.5%	+228.8%	+1.5%
Scarborough College Students' Press (The Underground)	. 20.12	10.10		10.00		10.00		10.20		70.10		
Society		l I	3.50		3.50				2.50		2.50	
TOTAL	\$0.00	\$0.00	\$3.50	\$0.00	\$3.50	\$0.00	\$0.00	\$0.00	\$2.50	\$0.00	\$2.50	\$0.00
Change From Previous Year			+40.0%		+40.0%				+0.0%		+0.0%	
		ı	+1.00		+1.00				+0.00		+0.00	
Student Teachers' Union											ΙΤ	7
Society		I	25.00		25.00				25.00	I	25.00	
			5.00		5.00				5.00		5.00	
Teacher Employment Preparation Centre	¢0.00	£0.00		£0.00		¢0.00	£0.00	¢0.00	600.00	¢0.00	\$20.00	¢0.00
	\$0.00	\$0.00	\$30.00 +0.0%	\$0.00	\$30.00 +0.0%	\$0.00	\$0.00	\$0.00	\$30.00 +0.0%	\$0.00	\$30.00 +0.0%	\$0.00

		00	neuule									
Student Societies		er 2005		2005		er 2006		er 2004		2004		r 2005
	Full-time	Part-time	Full-time	Part-time	Full-time	Part-time	Full-time	Part-time	Full-time	Part-time	Full-time	Part-time
Students' Administrative Council – St. George Campus												
Society (cost of living increases permitted without referendum -												
approved spring 1991)	11.25		11.46		11.46		10.92		11.25		11.25	
Women's Centre (refundable)	1.50		1.50		1.50		0.50		1.50		1.50	
Sexual Education & Peer Counselling Centre (refundable)	0.25		0.25		0.25		0.25		0.25		0.25	
Downtown Legal Services (refundable)	1.50		1.50		1.50		1.50		1.50		1.50	
Ontario Public Interest Research Group (refundable)	0.50		0.50		0.50		0.50		0.50		0.50	
Orientation (refundable)	0.50		0.50		0.50		0.50		0.50		0.50	
Blue Sky Solar Racing Car Team (refundable)	0.13		0.13		0.13		0.13		0.13		0.13	
Day Care Subsidy (refundable)	0.50		0.50		0.50		0.50		0.50		0.50	
Wheelchair Accessibility Projects	1.00 0.30		1.00 0.30		1.00 0.30		1.00		1.00 0.30		1.00	
Refugee Student Fund							0.30				0.30	
Health Initiatives in Developing Countries (refundable)	0.25		0.25		0.25 0.05		0.25 0.05		0.25 0.05		0.25 0.05	
Foster Children Program	0.05 0.25		0.05 0.25		0.05		0.05				0.05	
U of T Environmental Resource Network (refundable)	0.25		0.25		0.25		0.25		0.25 0.25		0.25	
BikeShare (refundable)	1.00		1.00		1.00				1.00		1.00	
Students for Barrier Free Access (refundable) Cinema Studies Students' Union (refundable)	0.25		0.25		0.25				0.25		0.25	
	0.25		0.25		0.25				0.25		0.25	
Canadian Federation of Students (CFS) & CFS-Ontario (cost of living increases permitted without referendum - approved fall												
2002)	0.07		c 20		6.20							
	6.27		6.39 0.15		6.39 0.15							
Radical Roots (refundable)			0.15		0.15							
Accident & Prescription Drug Insurance Plan (refundable; increases up to 10% permitted without referendum - current												
			05.57		05.57				05.57		05.57	
provisions approved spring of 1998)			35.57		35.57				35.57		35.57	
Accident & Prescription Drug Insurance Plan Administration Fee												
(refundable; increases up to 10% permitted without referendum - current provisions approved spring of 1998)			0.40		0.40				0.40		0.40	
			3.16		3.16				3.16		3.16	
Provincial Sales Tax on Accident & Prescription Drug Insurance												
Plan (refundable)			2.85		2.85				2.85		2.85	
Dental Plan (refundable; increases up to 10% permitted without												
referendum - approved spring of 1998) – see note 3			32.38		32.38				32.38		32.38	
Dental Plan Administration Fee (refundable; increases up to 10%												
permitted without referendum - current provisions approved												
spring of 1998)			3.16		3.16				3.16		3.16	
Provincial Sales Tax on Dental Plan (refundable)			2.59		2.59				2.59		2.59	
TOTAL	\$25.75	\$0.00	\$105.94	\$0.00	\$105.94	\$0.00	\$16.65	\$0.00	\$99.19	\$0.00	\$99.19	\$0.00
Change From Previous Year	+54.7%		+6.8%		+6.8%		(new)		-15.6%		-15.6%	
	+9.10		+6.75		+6.75				-18.32		-18.32	
Students' Administrative Council – Mississauga												
Society (cost of living increases permitted without referendum -	44.05						10.00		44.05		44.05	
approved spring 1991)	11.25		11.46		11.46		10.92		11.25		11.25	
Women's Centre (refundable)	0.50		0.50		0.50		0.50		0.50		0.50	
UTM Sexual Education Centre (refundable)	1.00		1.00		1.00		1.00		1.00		1.00	
UTM Women's Centre (refundable)	1.00		1.00		1.00		1.00		1.00		1.00	
Downtown Legal Services (refundable)	0.50		0.50		0.50		0.50		0.50		0.50	
Orientation (refundable)	0.50		0.50		0.50		0.50		0.50		0.50	
Blue Sky Solar Racing Car Team (refundable)	0.13		0.13		0.13		0.13		0.13		0.13	
Day Care Subsidy (refundable)	0.50		0.50		0.50		0.50		0.50		0.50	
Wheelchair Accessibility Projects	1.00		1.00		1.00		1.00		1.00		1.00	
Refugee Student Fund	0.30		0.30		0.30		0.30		0.30		0.30	
Health Initiatives in Developing Countries (refundable)	0.25		0.25		0.25		0.25		0.25		0.25	
Foster Children Program	0.05		0.05		0.05		0.05		0.05		0.05	
U of T Environmental Resource Network (refundable)	0.25		0.25		0.25		0.25		0.25		0.25	
Canadian Federation of Students (CFS) & CFS-Ontario (cost of			1						1			
living increases permitted without referendum - approved fall												
2002)	6.27		6.39		6.39							
Radical Roots (refundable)			0.15		0.15							
Accident & Prescription Drug Insurance Plan (refundable;												
increases up to 10% permitted without referendum - current												
provisions approved spring of 1998)			35.57		35.57				35.57		35.57	
Accident & Prescription Drug Insurance Plan Administration Fee												
(refundable; increases up to 10% permitted without referendum -			1						1			
current provisions approved spring of 1998)			3.16		3.16				3.16		3.16	
Provincial Sales Tax on Accident & Prescription Drug Insurance			1						1			
Plan (refundable)			2.85		2.85				2.85		2.85	
Dental Plan (refundable; increases up to 10% permitted without												
referendum - approved spring of 1998) – see note 3			32.38		32.38				32.38		32.38	
Dental Plan Administration Fee (refundable; increases up to 10%			1						1			
permitted without referendum - current provisions approved												
			3.16		3.16				3.16		3.16	
spring of 1998)						1		1	0.50	1	0.50	1
spring of 1998) Provincial Sales Tax on Dental Plan (refundable)			2.59		2.59				2.59		2.59	
	\$23.50	\$0.00	2.59 \$103.69	\$0.00	2.59 \$103.69	\$0.00	\$16.90	\$0.00	2.59 \$96.94	\$0.00	2.59 \$96.94	\$0.00
Provincial Sales Tax on Dental Plan (refundable)	\$23.50 +39.1%			\$0.00		\$0.00	\$16.90 (new)	\$0.00		\$0.00		

Student Societies	Summ	er 2005	Fall	2005	Winte	r 2006	Summ	er 2004	Fall 2	004	Winter	2005
Student Societies						Part-time			Full-time			
Students' Law Society (All Except First Year J.D. Students)		i art anto		i art anto		i art time	i un unio	i art and				
Society			20.00		20.00				20.00		20.00	
Public Interest Advocacy Summer Employment Program			20.00		20.00				20.00		20.00	
(refundable)			15.00		15.00				15.00		15.00	
TOTAL	\$0.00	\$0.00	\$35.00	\$0.00	\$35.00	\$0.00	\$0.00	\$0.00	\$35.00	\$0.00	\$35.00	\$0.00
Change From Previous Year	φ 0.00	φ 0.00	+0.0%	φ 0.00	+0.0%	\$0.00	\$0.00	φ 0.00	+0.0%	0.00	+0.0%	φ 0.00
Change From Previous Year			+0.0%		+0.0%				+0.0%		+0.0%	
	_		+0.00		+0.00			-	+0.00		+0.00	
Students' Law Society (First Year J.D. Students)												
Society			20.00		20.00				20.00		20.00	
Public Interest Advocacy Summer Employment Program												
(refundable)			15.00		15.00				15.00		15.00	
Orientation			25.00		25.00				25.00		25.00	
TOTAL	\$0.00	\$0.00	\$60.00	\$0.00	\$60.00	\$0.00	\$0.00	\$0.00	\$60.00	\$0.00	\$60.00	\$0.00
Change From Previous Year			+0.0%		+0.0%				+71.4%		+71.4%	
			+0.00		+0.00				+25.00		+25.00	
Student Association of the Transitional Year Program												
Society			15.00		15.00				15.00		15.00	
TOTAL	\$0.00	\$0.00	\$15.00	\$0.00	\$15.00	\$0.00	\$0.00	\$0.00	\$15.00	\$0.00	\$15.00	\$0.00
Change From Previous Year			+0.0%		+0.0%				+0.0%	-	+0.0%	-
			+0.00		+0.00				+0.00		+0.00	
University College Literary & Athletic Society												
Society	1		9.45	3.33	9.45	3.33			9.45	3.33	9.45	3.33
Refugee Sponsorship Program	1		1.88	1.88	1.88	1.88			1.88	1.88	1.88	1.88
Special Fund (Capital Fund)			0.50	0.50	0.50	0.50			0.50	0.50	0.50	0.50
The Gargoyle			1.50	1.50	1.50	1.50			1.50	1.50	1.50	1.50
Foster Parents Plan			0.13	0.13	0.13	0.13			0.13	0.13	0.13	0.13
U.C. Review			0.88	0.10	0.88	0.10			0.88	0.10	0.88	0.10
Campus Safety			1.00		1.00				1.00		1.00	
Association of College Programs - University College												
(refundable)			0.55		0.55				0.55		0.55	
Contact U.C.			0.50		0.50				0.50		0.50	
Charity Fund			0.30		0.30				0.30		0.30	
TOTAL	\$0.00	\$0.00	\$16.52	\$7.34	\$16.52	\$7.34	\$0.00	\$0.00	\$16.52	\$7.34	\$16.52	\$7.34
Change From Previous Year	φ 0.00	φ 0.00	+0.0%	+0.0%	+0.0%	+0.0%	\$0.00	φ 0.00	+0.0%	+0.0%	+0.0%	+0.0%
Change From Frevious real			+0.0%	+0.0%	+0.0%	+0.0%			+0.0%	+0.0%	+0.0%	
	-		+0.00	+0.00	+0.00	+0.00			+0.00	+0.00	+0.00	+0.00
U of T Community Radio (CIUT-FM) - St. George												
Society	2.50		2.50		2.50		2.50		2.50		2.50	
TOTAL	\$2.50	\$0.00	\$2.50	\$0.00	\$2.50	\$0.00	\$2.50	\$0.00	\$2.50	\$0.00	\$2.50	\$0.00
Change From Previous Year	+0.0%		+0.0%		+0.0%		(new)		+0.0%		+0.0%	
	+0.00		+0.00		+0.00				+0.00		+0.00	
U of T Community Radio (CIUT-FM) - Mississauga												
Society	0.50		0.50		0.50		0.50		0.50		0.50	
TOTAL	\$0.50	\$0.00	\$0.50	\$0.00	\$0.50	\$0.00	\$0.50	\$0.00	\$0.50	\$0.00	\$0.50	\$0.00
Change From Previous Year	+0.0%		+0.0%		+0.0%		(new)		+0.0%		+0.0%	
	+0.00		+0.00		+0.00				+0.00		+0.00	
U of T Community Radio (CIUT-FM) - Scarborough												
Society	0.50		0.50		0.50		0.50		0.50		0.50	
TOTAL	\$0.50	\$0.00	\$0.50	\$0.00	\$0.50	\$0.00	\$0.50	\$0.00	\$0.50	\$0.00	\$0.50	\$0.00
Change From Previous Year	+0.0%		+0.0%		+0.0%		(new)		+0.0%		+0.0%	
-	+0.00		+0.00		+0.00		/		+0.00		+0.00	
Varsity Publications (The Varsity)	1	İ	1	İ				Ì			i i	
Society	0.63		0.63		0.63		0.63		0.63		0.63	
TOTAL	\$0.63		\$0.63	\$0.00	\$0.63	\$0.00	\$0.63	\$0.00	\$0.63	\$0.00	\$0.63	\$0.00
Change From Previous Year	+0.0%		+0.0%		+0.0%		+0.0%		+0.0%	÷2.00	+0.0%	÷0.00
	+0.00		+0.070		+0.070		+0.00		+0.00		+0.00	
VIBE - Radio Erindale	10.00	1	. 0.00	1	. 0.00		. 0.00	-	. 5.00		. 0.00	
	0.00		0.00		2.02		2.00		2.02		2.02	
Society	2.00	¢0.00	2.00	¢0.00	2.00	60.00	2.00	¢0.00	2.00	¢0.00	2.00	¢0.00
TOTAL	\$2.00		\$2.00	\$0.00	\$2.00	\$0.00	\$2.00	\$0.00	\$2.00	\$0.00	\$2.00	\$0.00
Change From Previous Year	+0.0%		+0.0%		+0.0%		(new)		+0.0%		+0.0%	
	+0.00		+0.00		+0.00				+0.00		+0.00	

Student Societies	Summ	er 2005	Fall	2005	Winte	r 2006	Summe	er 2004	Fall	2004	Winte	r 2005
	Full-time	Part-time	Full-time	Part-time	Full-time	Part-time	Full-time	Part-time	Full-time	Part-time	Full-time	Part-time
Woodsworth College Students' Association												
Society	15.00	15.00	7.50	7.50	7.50	7.50	15.00	15.00	7.50	7.50	7.50	7.50
Building Fund (through 2004-05; no provision for continuation)												
							35.00	35.00	17.50	17.50	17.50	17.50
TOTAL	\$15.00	\$15.00	\$7.50	\$7.50	\$7.50	\$7.50	\$50.00	\$50.00	\$25.00	\$25.00	\$25.00	\$25.00
Change From Previous Year	-70.0%	-70.0%	-70.0%	-70.0%	-70.0%	-70.0%	+0.0%	+0.0%	+0.0%	+0.0%	+0.0%	+0.0%
	-35.00	-35.00	-17.50	-17.50	-17.50	-17.50	+0.00	+0.00	+0.00	+0.00	+0.00	+0.00

Residence Councils	Summer 2004	Fall 2004	Winter 2005	Summer 2004	Fall 2004	Winter 2005
89 Chestnut Residence Council						
Society (cost of living increases permitted without referendum - approved spring 2004)		9.17	9.17		9.00	9.00
TOTAL	\$0.00	\$9.17	\$9.17	\$0.00	\$9.00	\$9.00
Change From Previous Year		+1.9% +0.17	+1.9% +0.17		(new)	(new)
Innis Residence Council		+0.17	+0.17			
Society		20.00	20.00		20.00	20.00
TOTAL	\$0.00	\$20.00	\$20.00	\$0.00	\$20.00	\$20.00
Change From Previous Year		+0.0%	+0.0%		+0.0%	+0.0%
Ŭ		+0.00	+0.00		+0.00	+0.00
Graduate House Council						
Society (annual fee is pro-rated by term of residency)	11.68	11.68	11.68	11.68	11.68	11.68
TOTAL	\$11.68	\$11.68	\$11.68	\$11.68	\$11.68	\$11.68
Change From Previous Year	+0.0%	+0.0%	+0.0%	+0.0%	+0.0%	+0.0%
	+0.00	+0.00	+0.00	+0.00	+0.00	+0.00
U of T at Mississauga Residence Council						
Society		10.00	10.00		10.00	10.00
TOTAL	\$0.00	\$10.00	\$10.00	\$0.00	\$10.00	\$10.00
Change From Previous Year		+0.0%	+0.0%		+0.0%	+0.0%
		+0.00	+0.00		+0.00	+0.00
New College Residence Council						
Society		10.00	10.00		10.00	10.00
TOTAL	\$0.00	\$10.00	\$10.00	\$0.00	\$10.00	\$10.00
Change From Previous Year		+0.0% +0.00	+0.0% +0.00		+0.0% +0.00	+0.0%
One who are such to a line of the second state		+0.00	+0.00		+0.00	+0.00
Scarborough College Student Village Council		40.50	12.50		12.50	40.50
Society TOTAL	\$0.00	12.50 \$12.50	\$12.50	\$0.00	\$12.50	12.50 \$12.50
Change From Previous Year	\$0.00	+0.0%	+0.0%	φ 0.00	+0.0%	+0.0%
change i font fovodo fodi		+0.00	+0.00		+0.00	+0.00
University College Residence Council						
Society		7.50	7.50		7.50	7.50
TOTAL	\$0.00	\$7.50	\$7.50	\$0.00	\$7.50	\$7.50
Change From Previous Year		+0.0%	+0.0%		+0.0%	+0.0%
		+0.00	+0.00		+0.00	+0.00
Woodsworth College Residence Council						
Society		10.00	10.00			
TOTAL	\$0.00	\$10.00	\$10.00			
Change From Previous Year		(new)	(new)			

Notes:

1) While SCSU is authorized by the University Affairs Board to charge \$59.28 per session (including the administration fee and PST) for the Dental Plan, SCSU has elected to charge only \$38.86 (including the administration fee and PST) per session in 2005-06.

2) While SAC is authorized by the University Affairs Board to charge \$59.28 per session (including the administration fee and PST) for the Dental Plan, SAC has elected to charge only \$38.13 (including the administration fee and PST) per session in 2005-06.

At present, it is not technically possible in ROSI to charge the fee for the Cardiovascular Sciences Collaborative Program Student Association. Therefore, the fee is not collected by the University.

Schedule 2: Campus Services Fees

Campus Services Fees		er 2005	Fall			r 2006	Summe		Fall			r 2005
	Full-time	Part-time	Full-time	Part-time	Full-time	Part-time	Full-time	Part-time	Full-time	Part-time	Full-time	Part-time
St. George Campus												
Athletics & Recreation	99.64	19.93	99.64	19.93	99.64	19.93	97.69	19.54	97.69	19.54	97.69	19.54
Hart House	61.52	12.30	61.52	12.30	61.52	12.30	60.31	12.06	60.31	12.06	60.31	12.06
Health Service Fee	17.13	3.43	17.13	3.43	17.13	3.43	17.13	3.43	17.13	3.43	17.13	3.43
Student Services	54.39	10.88	54.39	10.88	54.39	10.88	53.32	10.66	53.32	10.66	53.32	10.66
Student Affairs	22.97	4.59	22.97	4.59	22.97	4.59	22.52	4.50	22.52	4.50	22.52	4.50
TOTAL	\$255.65	\$51.13	\$255.65	\$51.13	\$255.65	\$51.13	\$250.97	\$50.19	\$250.97	\$50.19	\$250.97	\$50.19
Change From Previous Year	+1.9%	+1.9%	+1.9%	+1.9%	+1.9%	+1.9%	+4.0%	+4.0%	+4.0%	+4.0%	+4.0%	+4.0%
	+4.68	+0.94	+4.68	+0.94	+4.68	+0.94	+9.63	+1.91	+9.63	+1.91	+9.63	+1.91
University of Toronto at Mississauga												
Centre for Physical Education	68.04	13.61	68.04	13.61	68.04	13.61	51.00	10.20	51.00	10.20	51.00	10.20
Athletics Building Levy (See Note 1)	13.66	2.73	13.66	2.73	13.66	2.73	13.26	2.65	13.26	2.65	13.26	2.65
Athletics & Recreation	12.48	2.50	12.48	2.50	12.48	2.50	12.24	2.45	12.24	2.45	12.24	2.45
Hart House	1.88	0.38	1.88	0.38	1.88	0.38	1.84	0.37	1.84	0.37	1.84	0.37
Health Service Fee	18.15	3.63	18.15	3.63	18.15	3.63	17.50	3.50	17.50	3.50	17.50	3.50
Student Services Fee	99.20	19.84	99.20	19.84	99.20	19.84	111.78	22.36	111.78	22.36	111.78	22.36
TOTAL	\$213.41	\$42.69	\$213.41	\$42.69	\$213.41	\$42.69	\$207.62	\$41.53	\$207.62	\$41.53	\$207.62	\$41.53
Change From Previous Year	+2.8%	+2.8%	+2.8%	+2.8%	+2.8%	+2.8%	+1.5%	+1.5%	+1.5%	+1.5%	+1.5%	+1.5%
	+5.79	+1.16	+5.79	+1.16	+5.79	+1.16	+3.02	+0.60	+3.02	+0.60	+3.02	+0.60
University of Toronto at Scarborough												
Athletics & Physical Education (UTSC)	83.90	16.78	83.90	16.78	83.90	16.78	81.46	16.29	81.46	16.29	81.46	16.29
Athletics & Recreation	12.48	2.50	12.48	2.50	12.48	2.50	12.24	2.45	12.24	2.45	12.24	2.45
Hart House	1.88	0.38	1.88	0.38	1.88	0.38	1.84	0.37	1.84	0.37	1.84	0.37
Health & Wellness Fee	39.14	7.83	39.14	7.83	39.14	7.83	38.00	7.60	38.00	7.60	38.00	7.60
Student Services Fee	105.61	21.12	105.61	21.12	105.61	21.12	86.59	17.32	86.59	17.32	86.59	17.32
TOTAL	\$243.01	\$48.61	\$243.01	\$48.61	\$243.01	\$48.61	\$220.13	\$44.03	\$220.13	\$44.03	\$220.13	\$44.03
Change From Previous Year	+10.4%	+10.4%	+10.4%	+10.4%	+10.4%	+10.4%	+2.2%	+2.2%	+2.2%	+2.2%	+2.2%	+2.2%
	+22.88	+4.58	+22.88	+4.58	+22.88	+4.58	+4.69	+0.94	+4.69	+0.94	+4.69	+0.94

St. George Campus Divisional Services Fees	Summ	er 2005	Fall	2005	Winte	r 2006	Summe	er 2004	Fall	2004	Winte	r 2005
	Full-time	Part-time	Full-time	Part-time	Full-time	Part-time	Full-time	Part-time	Full-time	Part-time	Full-time	Part-time
Innis College												
Innis College Student Services Fee	\$7.50	\$2.25	\$7.50	\$2.25	\$7.50	\$2.25	\$7.50	\$2.25	\$7.50	\$2.25	\$7.50	\$2.25
Change From Previous Year	+0.0%	+0.0%	+0.0%	+0.0%	+0.0%	+0.0%	+0.0%	+0.0%	+0.0%	+0.0%	+0.0%	+0.0%
	+0.00	+0.00	+0.00	+0.00	+0.00	+0.00	+0.00	+0.00	+0.00	+0.00	+0.00	+0.00

Notes

1) While the U of T at Mississauga (UTM) is authorized by the University Affairs Board to charge \$75.00 per session for full-time students for the Athletics Building Levy, UTM has elected to charge only \$13.66 per session (full-time). Full implementation of the approved fee will begin when the UTM Wellness Centre opens (anticipated in Fall 2006).

Schedule 3: Federated Colleges Student Society Fees

Student Societies (Federated Colleges)	Summ	er 2005	Fall	2005	Winte	er 2006	Summ	er 2004	Fall	2004	Winte	r 2005
······································	Full-time	Part-time	Full-time	Part-time	Full-time	Part-time	Full-time	Part-time	Full-time	Part-time	Full-time	Part-time
St. Michael's College Student Union		1				1						
Society	-	-	14.00	10.50	14.00	10.50	_	_	14.00	10.50	14.00	10.50
TOTAL	\$0.00	\$0.00	\$14.00	\$10.50	\$14.00	\$10.50	\$0.00	\$0.00	\$14.00	\$10.50	\$14.00	\$10.50
Change From Previous Year			+0.0%	+0.0%	+0.0%	+0.0%			+0.0%	+0.0%	+0.0%	+0.0%
			+0.00	+0.00	+0.00	+0.00			+0.00	+0.00	+0.00	+0.00
The Mike												
Society	-	-	2.60	1.50	2.60	1.50	-	-	2.60	1.50	2.60	1.50
TOTAL	\$0.00	\$0.00	\$2.60	\$1.50	\$2.60	\$1.50	\$0.00	\$0.00	\$2.60	\$1.50	\$2.60	\$1.50
Change From Previous Year			+0.0%	+0.0%	+0.0%	+0.0%			+0.0%	+0.0%	+0.0%	+0.0%
			+0.00	+0.00	+0.00	+0.00			+0.00	+0.00	+0.00	+0.00
Trinity College Meetings												
Athletic Association	-	-	3.50	3.50	3.50	3.50	-	-	3.50	3.50	3.50	3.50
Backfield Maintenance	-	-	0.75	0.75	0.75	0.75	-	-	0.75	0.75	0.75	0.75
Board of Stewards	-	-	-	-	-	-	-	-	3.50	3.50	3.50	3.50
Trinity College Meeting	-	-	6.25	6.25	6.25	6.25	-	-	2.75	2.75	2.75	2.75
Dramatic Society	-	-	2.50	2.50	2.50	2.50	-	-	1.75	1.75	1.75	1.75
Literary Institute	-	-	3.42	3.42	3.43	3.43	-	-	3.42	3.42	3.43	3.43
Non-Resident Affairs Committee	-	-	2.50	2.50	2.50	2.50	-	-	2.50	2.50	2.50	2.50
Sponsored Refugee Scholarship	-	-	3.00	3.00	3.00	3.00	-	-	3.00	3.00	3.00	3.00
Salterrae	-	-	2.75	2.75	2.75	2.75	-	-	2.75	2.75	2.75	2.75
Overseas Development Committee	-	-	2.50	2.50	2.50	2.50	-	-	2.50	2.50	2.50	2.50
Trinity Review	-	-	-	-	-	-	-	-	2.25	2.25	2.25	2.25
Yearbook	-	-	6.75	6.75	6.75	6.75	-	-	6.75	6.75	6.75	6.75
Year Fee	-	-	1.25	1.25	1.25	1.25	-	-	1.25	1.25	1.25	1.25
Heads Tuition Levy	-	-	2.00	2.00	2.00	2.00	-	-	2.00	2.00	2.00	2.00
Capital Campaign	-	-	5.00	5.00	5.00	5.00	-	-	5.00	5.00	5.00	5.00
Volunteer Society			0.50	0.50	0.50	0.50			0.50	0.50	0.50	0.50
TOTAL	\$0.00	\$0.00	\$42.67	\$42.67	\$42.68	\$42.68	\$0.00	\$0.00	\$44.17	\$44.17	\$44.18	\$44.18
Change From Previous Year			-3.4%	-3.4%	-3.4%	-3.4%			+0.8%	+0.8%	+0.9%	+0.9%
			-1.50	-1.50	-1.50	-1.50			+0.37	+0.37	+0.38	+0.38
Victoria University Students' Administrative Council												
VUSAC and Club Funding	-	-	10.12	5.66	10.13	5.66	-	-	10.13	5.66	10.13	5.66
Victoria College Athletics Society	-	-	3.00	1.66	3.00	1.67	-	-	3.00	1.67	3.00	1.67
The Strand	-	-	2.75	0.60	2.75	0.60	-	-	2.75	0.60	2.75	0.60
The Cat's Eye Pub	-	-	2.00	1.00	2.00	1.00	-	-	2.00	1.00	2.00	1.00
Yearbook	-	-	0.87	0.50	0.88	0.50	-	-	0.87	0.50	0.88	0.50
Refugee Sponsorship Program	-	-	1.75	1.75	1.75	1.75	-	-	1.00	1.00	1.00	1.00
Acta Victoriana Literary Journal	-	-	1.38	0.75	1.37	0.75	-	-	1.38	0.75	1.37	0.75
Special Projects Levy	-	-	5.00	5.00	5.00	5.00	-	-	5.00	5.00	5.00	5.00
Victoria College Drama Society	-	-	1.50	0.75	1.50	0.75	-	-	1.50	0.75	1.50	0.75
TOTAL	\$0.00	\$0.00	\$28.37	\$17.67	\$28.38	\$17.68	\$0.00	\$0.00	\$27.63	\$16.93	\$27.63	\$16.93
Change From Previous Year			+2.7%	+4.4%	+2.7%				+5.7%	+4.6%	+5.8%	+4.7%
			+0.74	+0.74	+0.75	+0.75			+1.50	+0.75	+1.51	+0.76

Schedule 4: Federated Colleges Services Fees

Campus Services Fees (Federated Colleges)	Summ	er 2005	Fall	2005	Winte	r 2006	Summ	er 2004	Fall	2004	Winte	er 2005
	Full-time	Part-time	Full-time	Part-time	Full-time	Part-time	Full-time	Part-time	Full-time	Part-time	Full-time	Part-time
St. Michael's College												
College Fee	-	-	97.50	48.75	97.50	48.75	-	-	97.50	48.75	97.50	48.75
Campaign Fund	-	-	15.00	15.00	15.00	15.00	-	-	15.00	15.00	15.00	15.00
TOTAL	\$0.00	\$0.00	\$112.50	\$63.75	\$112.50	\$63.75	\$0.00	\$0.00	\$112.50	\$63.75	\$112.50	\$63.75
Change From Previous Year			+0.0%	+0.0%	+0.0%	+0.0%			+0.0%	+0.0%	+0.0%	+0.0%
			+0.00	+0.00	+0.00	+0.00			+0.00	+0.00	+0.00	+0.00
Trinity College												
Trinity College Fee	-	-	128.00	64.00	128.00	64.00	-	-	125.00	62.50	125.00	62.50
TOTAL	\$0.00	\$0.00	\$128.00	\$64.00	\$128.00	\$64.00	\$0.00	\$0.00	\$125.00	\$62.50	\$125.00	\$62.50
Change From Previous Year			+2.4%	+2.4%	+2.4%	+2.4%			+2.0%	+2.0%	+2.0%	+2.0%
			+3.00	+1.50	+3.00	+1.50			+2.50	+1.25	+2.50	+1.25
Victoria College (all students except first year students)												
Student Services Fee	-	-	45.00	15.00	45.00	15.00	-	-	45.00	15.00	45.00	15.00
TOTAL	\$0.00	\$0.00	\$45.00	\$15.00	\$45.00	\$15.00	\$0.00	\$0.00	\$45.00	\$15.00	\$45.00	\$15.00
Change From Previous Year			+0.0%	+0.0%	+0.0%	+0.0%			+20.0%	+20.0%	+20.0%	+20.0%
			+0.00	+0.00	+0.00	+0.00			+7.50	+2.50	+7.50	+2.50
Victoria College (first year students)												
Orientation Fee			50.00	-	50.00	-						1
Student Services Fee	-	-	45.00	15.00	45.00	15.00	_	-	45.00	15.00	45.00	15.00
TOTAL	\$0.00	\$0.00	\$95.00	\$15.00	\$95.00	\$15.00	\$0.00	\$0.00	\$45.00	\$15.00	\$45.00	\$15.00
Change From Previous Year			+111.1%	+0.0%	+111.1%	+0.0%			+20.0%	+20.0%	+20.0%	+20.0%
-			+50.00	+0.00	+50.00	+0.00			+7.50	+2.50	+7.50	+2.50

