

OFFICE OF VICE-PRESIDENT. UNIVERSITY OPERATIONS

ITEM 2b – EXECUTIVE COMMITTEE – March 28, 2013

TO: Business Board

SPONSOR: Scott Mabury, Vice-President University Operations

CONTACT INFO: (416) 978-0231, scott.mabury@utoronto.ca

DATE: February 20 for March 4, 2013

AGENDA ITEM: 1 (c.)

ITEM IDENTIFICATION:

Tuition Fee Schedule for Publicly-Funded Programs for 2013-14.

JURISDICTIONAL INFORMATION:

The Business Board recommends the schedule of tuition fees to Governing Council for approval.

PREVIOUS ACTION TAKEN:

The Report on Student Financial Support has been reported to the Committee on Academic Policy and Programs on February 26, 2013.

The Enrolment Report has been reported to the Planning and Budget Committee on February 27, 2013.

HIGHLIGHTS:

Tuition fees at the University of Toronto are determined in accordance with the University's Tuition Fee Policy, the Statement of Commitment Regarding International Students and the Provincial Government's Tuition Framework. The tuition fee policy speaks to five elements: advocacy, fee revenue, fee differentiation, fee level commitment and monitoring. In presenting this tuition schedule, the University reaffirms its commitment to student aid and to guaranteeing accessibility, which states:

"No student offered admission to a program at the University of Toronto should be unable to enter or complete the program due to lack of financial means."

The University's Tuition Fee Policy and Statement of Commitment Regarding International Students define the principles that should guide changes to tuition fees.

A provincial framework for tuition and student aid has been in place for the last seven years (2006-07 through to 2012-13) and will be expiring April 30, 2013. Over this period, domestic tuition fees have been regulated and increases allowed subject to accessibility guarantees. Under the Tuition Framework, tuition fees for entering students in Arts and Science and selected other undergraduate programs have been permitted to increase by a maximum of 4.5%. Tuition fees for entering students in graduate and high-cost professional programs could be increased by a maximum of 8%. Increases in tuition fees for continuing students in any program could not exceed 4%. Overall, the average increase in tuition for all domestic students in any institution could not exceed 5%.

In the absence of a new framework the University will assume a continuation of the parameters mandated in the expiring Framework.

Tuition revenues increase annually as a result of higher enrolments and as a result of (i) modest increases for domestic students and (ii) moderate increases in international tuition fees. The provincial tuition framework allows for modest annual increases on domestic tuition of no more than 5% on average; the actual average increase at the University of Toronto over the past six years under the framework has been approximately 4.3% when measured on a gross basis. When increases in student financial aid are taken into consideration, net tuition increases average about 3%. We assume in this report that the Tuition Framework will continue for the coming year.

Domestic Tuition Fees

The increase in tuition fees in 2013-14 for most domestic programs will be 4.5% for entering students and 4% for continuing students. Tuition for all doctoral stream graduate programs will increase by 4%. Tuition for many professional undergraduate and graduate programs will rise by 8%, because of the resource requirements of these programs. Full details on tuition in all programs are given in the report.

There are some programs in which students move from a first-year general program to a more resource-intensive upper-year specialized program (Commerce, Business Administration, Management, Computer Science, Bioinformatics, Communication, Culture and Information Technology (CCIT), Visual Studies, and Interactive Digital Media.) Students pay the Arts and Science fee in first year and then a higher fee in the upper years of these programs. Second Year tuition in these programs for 2013-14 was listed and approved in last year's tuition report so as to provide advance notice to first-year students considering these second-year entry programs.

The average tuition fee increase for all domestic students in the University is 4.30% (gross). This is within the maximum of 5% allowed by the expiring Tuition Framework. About 94% of domestic students will experience fee increases of 4.5% (gross) or less. About 56% percent of domestic students will experience gross fee increases of \$250 or less. When student aid is taken into consideration, the average net increase is about 3%.

Net Tuition

Net tuition is the amount that domestic students actually pay after taking into account the contribution of both the Province, through OSAP grants, and the University, through its various non-repayable grant and scholarships programs. Although of assistance to students, OSAP loans are excluded from net tuition calculations given loans must be repaid.

The University recently updated its net tuition analysis for the full-time 2011-12 domestic undergraduate population. On average, OSAP recipients paid just over half of their total

tuition and fees. When the new Ontario Tuition Grant (OTG) program is factored in, net tuition for OSAP recipients dropped to 48% on average.

International Tuition Fees

In the 2012 Ontario Budget the provincial government announced two International Student Recovery (ISR) operating grant deductions in anticipation that most institutions will likely recover the reduced level of funding through the charging of higher international tuition fees. The proposed international fees for 2013-14 include \$825 of ISR increases for the incoming 2013-14 cohort, excluding doctoral stream students, and a \$75 ISR increase for the 2012-13 cohort excluding the doctoral stream students. The cohorts who entered the University prior to 2012-13 will not have their fees further increased beyond the 5% maximum increases per the University's commitment that was made to them at the time of entry.

Although the provincial government will reduce the University's operating grant funding for international doctoral stream masters students, the University is not proposing to recover the lost tuition revenue via higher tuition. The University will continue to have a common doctoral stream fee for its PhD and doctoral stream masters (MA, MSc) programs.

Tuition increases for entering students have been limited to 5% plus the \$825 of ISR increases in most programs. However, due to higher resource requirements, tuition fees will increase by 8-10% plus the \$825 of ISR increases for some programs. As a result, international tuition fees will increase by an average of 7.2%.

In order to provide potential applicants with information regarding tuition fee levels, the attached schedule also includes proposed tuition fees for international students in 2014-15.

Comparison of tuition fees to other jurisdictions

Domestic and international tuition fees are monitored relative to peer institutions within Canada and internationally and results continue to indicate that we remain competitive. Student applications and yield rates are also monitored each year across all programs to ensure that tuition fees are not adversely impacting the University's commitment to high academic standards. Applications from international students across all programs remain very strong, and in fact are increasing each year. The University also continues to attract high quality domestic students in ever greater numbers.

FINANCIAL AND/OR PLANNING IMPLICATIONS:

The proposed tuition schedule will increase tuition revenue in 2013-14 by \$91.6M. This is the total increase due to the combined effect of the increase in tuition levels and increases in enrolment. In contrast, there is no net increase in revenue from provincial operating grants projected for 2013-14 despite growing enrolments. There is no per student increase in grant revenue.

RECOMMENDATION:

Be it Recommended to the Governing Council

THAT the Tuition Fee Schedule for Publicly-Funded Programs in 2013-14 as described in *Tuition Fee Schedule for Publicly-Funded Programs 2013-14 (February 20, 2013)* and

THAT the tuition fees in 2013-14 and 2014-15 for the special programs identified in Tables B2 and C2 of Appendices B and C of the aforementioned report be approved.

Tuition Fee Schedule for Publicly-Funded Programs 2013-14



February 20, 2013

Tuition Fees at the University of Toronto

Tuition fees at the University of Toronto are determined in accordance with the University's Tuition Fee Policy, the Statement of Commitment Regarding International Students and the Provincial Government's Tuition Framework. In presenting this tuition schedule, the University reaffirms its commitment to student aid and to guaranteeing accessibility, which states:

"No student offered admission to a program at the University of Toronto should be unable to enter or complete the program due to lack of financial means."

The University's Tuition Fee Policy and Statement of Commitment Regarding International Students (Appendix A) define the principles that should guide changes to tuition fees.

A provincial framework for tuition and student aid has been in place for the last seven years (2006-07 through to 2012-13) and will be expiring April 30, 2013. Over this period, domestic tuition fees have been regulated and increases allowed subject to accessibility guarantees. Under the Tuition Framework, tuition fees for entering students in Arts and Science and selected other undergraduate programs were permitted to increase by a maximum of 4.5%. Tuition fees for entering students in graduate and high-cost professional programs could be increased by a maximum of 8%. Increases in tuition fees for continuing students in any program could not exceed 4%. Overall, the average increase in tuition for all domestic students in any institution could not exceed 5%.

The Framework is accompanied by an accessibility guarantee. The Tuition Set Aside formula requires a specific amount to be set aside by universities for student aid. The Framework requires universities to ensure accessibility, regardless of the students' financial means. When the Framework was extended in the in 2009, there were also some improvements to OSAP funding at the same time. In January 2012 the provincial government introduced the Ontario Tuition Grant (OTG) program. The OTG initially awarded eligible students with family incomes below \$160,000 up to \$800 per term of non-repayable grant support up to a maximum of two terms per academic year. The OTG value was increased to \$840 per term up to a maximum of two terms for 2012-13, with the indication from MTCU that the OTG value will continue to be adjusted in future years in line with the Tuition Framework. With the introduction of the OTG program, MTCU cancelled funding for other programs such as the OTSS matching program, the Queen Elizabeth II Reaching for the Top Scholarships, the Textbook and Technology Grant, the OSAP Work-Study Bursary, and the OSAP Special Bursary.

In the absence of a new framework the University will assume a continuation of the parameters mandated in the expiring Framework.

Tuition revenues increase annually as a result of higher enrolments and as a result of (i) modest increases for domestic students and (ii) moderate increases in international tuition fees. The provincial tuition framework allows for modest annual increases on domestic tuition of no more than 5% on average; the actual average increase at the University of Toronto over the past six years under the framework has been approximately 4.3% when measured on a gross basis. When increases in student financial aid are taken into consideration, net tuition increases average about 3%. We assume in this report that the Tuition Framework will continue for the coming year.

Each year the University returns a portion of tuition revenues to domestic students as bursary support. New tuition revenues from international enrolments require significant investment in services to ensure a high-quality experience and the success of our international students. New tuition revenues from graduate students and increases in international enrolments come at significant cost once graduate student funding packages and other supports are taken into consideration. Doctoral stream tuition increases are often a net zero or a net loss to the institution, once graduate student funding packages and other supports are taken into consideration.

The total proposed increase in tuition revenue in 2013-14 is \$91.6M. Of this, the increment resulting from tuition fee increases is \$43.4M, and \$48.2M is attributable to both the flow through of prior year decisions and enrolment growth.

Significant increased expenditures are planned for next year, including allocations to student aid, faculty hiring, enriched student services, a new student information system, improved wireless internet connection across all three campuses, additional staff at the library, library acquisitions, and deferred maintenance. Total operating expenditures in 2013-14 are projected to rise by approximately \$120M. With no net increase in revenue from provincial operating grants projected for 2013-14, new revenues are critically necessary to fund initiatives and enhancements across academic, student, and shared service divisions.

The University continues to monitor the impact of tuition fee increases on enrolment to ensure that enrolment is unaffected by tuition, as required by the University's Fee Policy. In recent years, the University's Enrolment Reports have consistently shown that demand for University programs continues to be very strong and, indeed, we are seeing increased pressure for spaces in programs across the University. The following chart displays increasing applications and steady yield rates over the past several years.

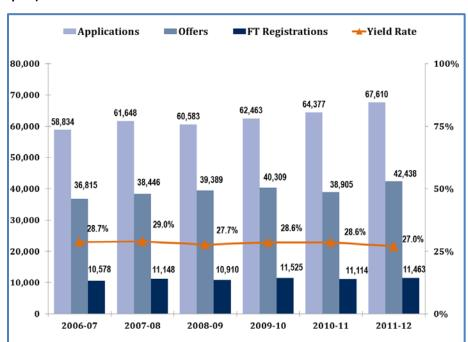


Figure 1: Direct Entry Undergraduate Programs (source: University of Toronto Performance Indicators Report)

The University also reports annually on student financial support, outlining expenditures on need-based student aid, support for international, graduate and part-time students as well as merit-based funding. The Annual Report on Student Financial Support for 2011-12 will accompany this Tuition Fee Report through the governance process.

Models for Assessing Tuition Fees

Program Fees and Course Fees

Full-time undergraduate student fees are levied in one of two ways: program fees or course fees. Under a program fee structure, students pay a single fee for study classified as full-time for fee purposes. Under a course fee structure, students pay a fee for each course in which they are registered. Most University of Toronto programs collect fees under the program fee model.

Programs with higher fees in upper year

In some undergraduate programs students pay a lower tuition fee in the first year and a higher fee starting in second year. This structure reflects the move from a first-year general program to a second-year specialized program. These programs include: Commerce,

Business Administration, Management, Computer Science, Bioinformatics, Visual Studies, Communication, Culture and Information Technology (CCIT), and Interactive Digital Media.

Programs with fees set at beginning of program (Cohort Fees)

There are a few programs in which tuition fees are set for the duration of the program at the point of entry and remain the same for all years of the program. These programs include the MD/PhD, the MBA 3-Year, the MHSc in Medical Radiation Sciences 3-Year, and the Extended MEng. The tuition fees given in Appendix B for these programs will apply to all years of the program for the 2013-14 entering cohort.

Combined and Concurrent Program Fees

The University has an increasing number of combined and concurrent program offerings. In order to improve communications with potential applicants and existing students, Schedules B3 & C3 have been developed. The proposed fees by year of study for the combined and concurrent programs for almost all cases are based on the fees proposed in Schedules B1 & C1.

Net Tuition

Net tuition is the amount that students actually pay after taking into account the contribution of both the Province, through OSAP grants, and the University, through its various non-repayable grant and scholarship programs. Although of assistance to students, OSAP loans are excluded from net tuition calculations given that loans must be repaid.

The University recently updated its net tuition analysis for the full-time 2011-12 undergraduate population. On average, OSAP recipients paid just over half of their total tuition and fees. When the new Ontario Tuition Grant (OTG) program is factored in, net tuition for OSAP recipients dropped to 48% on average.

Figure 2 shows the average percentage of tuition and fees that OSAP-eligible undergraduate students paid in 2011-12.

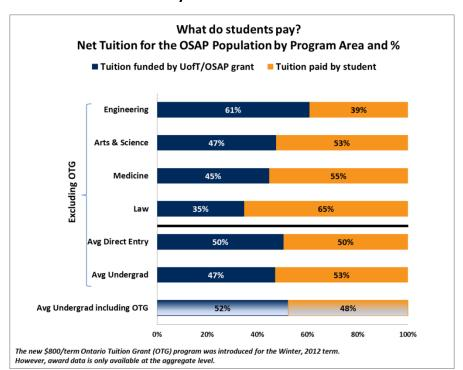


Figure 2: Net Tuition at the University of Toronto 2011-12

For a comprehensive overview of the University's financial support programs, please refer to the *Annual Report on Student Financial Support* that has been reported to the Committee on Academic Policy and Programs on February 26, 2013.

Tuition Fees for Domestic Students

The University's Fee Policy states that public funding be supplemented as necessary to offer students an educational experience of a quality that ranks with that of the finest public research universities in the world. Appendix B shows the proposed tuition fees for domestic students, by program and entering cohort. This schedule is applicable to students entering the University in May 2013 or later. According to this schedule, and consistent with the Fee Policy and within the expiring Provincial Framework, which in this Report we are assuming will be continued for the coming year, tuition fees will increase by an average of 4.3% (gross) for domestic students, which is well below the 5% maximum stipulated by the expiring Framework. It is important to note that when student aid is taken into account, the net increase in tuition for domestic students is approximately 3%. The following are the main features of the proposed tuition fee schedule for domestic students in 2013-14. Full details are given in Appendix B. Fee increases are not the same for all programs, consistent with the University's Fee Policy which calls for a differentiated fee

structure. According to this Policy, tuition fees should reflect individual program goals, resource requirements, program costs, etc.

Entering Domestic Students – Undergraduate

Tuition fees for students entering first year in most undergraduate programs will increase by 4.5% relative to the 2012-13 levels. Students entering first year in 2013-14 in Arts and Science programs, at all three campuses, Architecture, Music and Kinesiology and Physical Education will pay a tuition fee of \$5,951. Entering Applied Science and Engineering students will pay a tuition fee of \$12,717.

Table 1: Domestic Undergraduate Direct-Entry Programs			
Program	Year 1 Tuition	% Increase	
Arts & Science, 3 campuses	\$5,951	4.5%	
Music	\$5,951	4.5%	
Architecture	\$5,951	4.5%	
Kinesiology	\$5,951	4.5%	
Engineering	\$12,717	8%	

Tuition fees for the programs in Table 2 have been set to meet the special needs and circumstances of these programs, specifically more intensive resource requirements, and therefore increases for entering students are higher than 4.5%. Students moving into year 2 of these programs will continue to see tuition rise at 4%.

Table 2: Domestic Undergraduate Special Cases				
Program	Year 1 Tuition	% Increase		
Pharmacy: Post-Bacc PharmD, Combined BScPharm/PharmD	\$38,339	5%		
Pharmacy: PharmD	\$16,193	8%		
Engineering: BASc	\$12,717	8%		
Dentistry: DDS	\$33,224	8%		
Law: JD	\$29,613	8%		

Entering Domestic Students – Graduate

Tuition fees for most graduate programs will rise by 4%. Tuition fees for some doctoral, Professional Master's and diploma programs have more resource-intensive program structures and therefore will increase by 6% or 8%.

Continuing Domestic Students – Undergraduate and Graduate

Fee increases for most students continuing in their programs have been limited to 4% as per the expiring Provincial Framework.

Entering and Continuing Domestic Students – Medicine MD

The Faculty of Medicine proposes that fees for both entering and continuing students in the MD program will increase by 3%, to \$20,132.

Entering and Continuing Domestic Students – UTM MMPA and MMI

UTM proposes that fees for both entering and Year 2 students in the MMPA program be held at the 2012-13 level of \$30,194 for 2013-14 and the Year 3 MMPA fee to be held at the 2012-13 level of \$29,076. UTM also proposes that fees for all students in the MMI program be held constant at \$26,923. Both programs have higher fees than most of their comparators.

Programs with higher fees in upper year

Tuition recommendations for students entering second year of the Commerce, Business Administration, Management, Computer Science, Bioinformatics, Visual Studies, Communication, Culture and Information Technology (CCIT), and Interactive Digital Media programs in 2013-14 were approved as part of the 2012-13 Tuition Fee schedule—each will increase by 8%.

Students in the 2013 entering cohort will be moving to second year in 2014-15. The proposed increase for second year in 2014-15 is 8% for each of the Commerce, Business Administration, Management, Computer Science, Bioinformatics, and Visual Studies programs over the 2013-14 second-year cohort. The proposed increase for second year in 2014-15 is 5% for the CCIT and Interactive Digital Media programs over the 2013-14 second-year cohort. For clarity, and to ensure that students are properly informed at the time they enter the University, tuition fees in second year of these programs are given separately in Schedule B2 of Appendix B for 2012-13, 2013-14 and 2014-15. Approval of the tuition schedule proposed in this report will constitute an approval of second year tuition in these programs for 2014-15 as well as 2013-14. Tuition fees in 2014-15 for all other programs and years of study will be submitted to Governing Council for approval in the spring of 2014, as per usual practice.

Domestic tuition fee comparisons

Domestic tuition fees at the University of Toronto remain competitive with peer institutions. A comparison of Arts and Science undergraduate tuition is a useful example. Arts and Science domestic undergraduate tuition (including incidental fees) at the University of Toronto (\$6,853) is slightly above the median tuition (\$6,638) of our Canadian U15 peers (range of \$3,874-\$7,728). Tuition fees have been raised over the last two years to the maximum £9000 (~\$14,000 Cdn.) permitted for domestic undergraduate students at most research-intensive UK universities. Tuition fees for undergraduate in-state Arts and Science students for the AAU public universities in the United States ranged last year from \$6,143 to \$16,590 US, with a mean of \$10,885. Domestic tuition fees at the University of Toronto thus remain not only competitive but, in fact, of good value when compared to other jurisdictions.

The University carefully monitors applications, offers and yields. Applications continue to rise each year while yield rates for most programs are stable or increasing. That is, the University continues to attract high quality students in ever greater numbers.

Tuition Fees for International Students

The University of Toronto is committed to maintaining and strengthening its international enrolment as expressed in the Statement of Commitment Regarding International Students given in Appendix A. The University has invested in, and will continue to invest in, services to enhance the success of our international students. The proposed tuition fee schedule for international students is given in Appendix C.

International fees are set at a level to more closely reflect the true cost of educating students, whereas revenue from grants and tuition fees for domestic students remains well below the true cost.

International Student Recovery

In the 2012 Ontario Budget the provincial government announced two International Student Recovery (ISR) operating grant reductions. The first reduction eliminates the previous subsidies for non-PhD international students that were provided to institutions to pay their municipal taxes. The second ISR is a reduction, in the words of the government, of the "indirect support through operating grants" that it provides to non-PhD international students.

The current \$75 grant/subsidy for each non-PhD international student to assist with the payment of municipal taxes will be discontinued. The phase-in will be immediate in 2013-14 for non-PhD international students in all years of study.

Each non-PhD international student will also trigger a deduction of \$750 from the institution's operating grant allocation. The \$750 ISR will be phased-in over multiple years starting with the incoming 2013-14 cohort.

Many institutions, including the University of Toronto, will recover this reduced level of operating grant funding through the charging of higher international tuition fees. Although the provincial decisions are regrettable, the proposed international fees (see section below) for 2013-14 include \$825 of ISR increases for the incoming 2013-14 cohort, excluding doctoral stream students, and a \$75 ISR increase for the 2012-13 cohort, excluding the doctoral stream students. The international student cohorts who entered the University prior to 2012-13 will not have their fees further increased beyond the 5% maximum increases per the University's Fee Level Commitment (see section below) that was made to them at the time of entry.

Although the provincial government will reduce the University's operating grant funding for international doctoral stream masters students, the University is not proposing to recover the lost revenue via higher tuition. The University will continue to have a common doctoral stream tuition fee for its PhD and doctoral stream masters (MA, MSc) programs.

Tuition Fee Increases for 2013-14

Tuition increases for entering students have been limited to 5% plus the \$825 of ISR increases in some programs. In other programs, due to higher resource requirements, tuition fees will increase by 8-10% plus the \$825 of ISR increases. As a result, international tuition fees will increase by an average of 7.2%.

The University's 2012-13 international fees for undergraduate Arts and Science and Applied Science and Engineering are the highest amongst our U15 peers; however demand from international students continues to increase in strength. International fees for Commerce and Medicine (MD) are close to the median of our U15 peers. The University's 2013-14 international tuition fees in most programs remain below the average tuition fees of the AAU public universities.

Tuition fees for international students entering the Information Museum studies MMST program will increase by 6% plus the \$825 of ISR increases. The Rotman School of Management is proposing to increase its Year 1 international tuition fees by only the \$825 of ISR adjustments for the 2-Year MBA. The Rotman School is also proposing that the fees for both the entering and continuing Master of Finance students be increased by 4% over

last year's levels. UTM is proposing that the fees for both the entering and continuing Master of Management Innovation students be increased by 4%. Comparative tuition fee levels and/or the current strength of the Canadian dollar were the primary considerations for these programs. Tuition fees for all other entering undergraduate and graduate students will increase by 5% plus the \$825 of ISR increases where applicable.

Tuition fees for most continuing Year 1 & 2 students will increase by 5% plus the \$75 ISR municipal tax adjustment, except in programs with cohort fees, as noted in the section above. Tuition fees for all Year 3 & 4 continuing students will increase by 5%, except in programs with cohort fees, as noted in the section above. Year 3 & 4 students will not be charged the \$75 ISR municipal tax adjustment in order to stay within the maximum 5% continuing student fee level commitments that were made by the University to the 2010 and 2011 incoming cohorts.

Programs with higher fees in upper year

Tuition recommendations for students entering second year of the Commerce, Business Administration, Management, Computer Science, Bioinformatics, Visual Studies, Communication, Culture and Information Technology (CCIT), and Interactive Digital Media programs in 2013-14 were approved as part of the 2012-13 Tuition Fee schedule.

Students in the 2013 entering cohort will be moving to second year in 2014-15. The proposed increase for second year in 2014-15 is 10% for all of these programs (Schedule B2) over the 2013-14 second-year cohort.

International tuition for the Combined and Concurrent Programs

The proposed fees by year of study for the combined and concurrent programs in almost all cases are based on the fees proposed in Schedule C1.

Most combined and concurrent programs do not currently have international students enrolled. In the event that they do in future, international tuition fees would be charged following the same practices as outlined in the domestic Schedule B3.


Tuition Fee Increases for 2014-15

The tables in Appendix C show the proposed international tuition fees for 2014-15. In most cases, tuition will increase by 5%. For some programs, further increases beyond 5% are needed to cover resource requirements. For a few programs, increases below 5% are proposed primarily due to competitive environments for new students. These fees will be brought forward for Governing Council approval next year. They are included in this report to provide potential applicants with information regarding proposed tuition fee levels.

International tuition fee comparisons

International tuition fees at the University of Toronto remain competitive with peer institutions. Once again, a comparison of the Arts and Science undergraduate tuition is a useful example. Arts and Science international undergraduate tuition (plus incidental fees) at the University of Toronto (\$29,567) is at the top of the range of our U15 peers. This is appropriate given the University of Toronto's place in the international rankings. Tuition plus fees for undergraduate out-of-state Arts and Science students for the AAU public universities in the United States ranged last year from \$18,609 to \$40,496 US, with a mean of \$28,653. Private institutions' fees remain considerably higher at \$37,500 to \$43,200. Applications from international students across all programs remain very strong, and in fact are increasing each year. Figure 3 displays the international tuition fee for Arts & Science at the University of Toronto, relative to some AAU peers, for 2012-13.

Figure 3: International tuition fee for Arts & Science at the University of Toronto, relative to some AAU peers, for 2012-13.



Fee Level Commitment

The University's Tuition Fee Policy (Appendix A) states that in establishing the tuition fee schedule, a commitment should be made to each student upon entry as to the level of fees to be charged over the normal course of the full-time program of study. From 1998-99 to 2011-12, the University of Toronto made a commitment to students in its fee schedules guaranteeing that, unless otherwise noted, no student continuing in a program will be subjected to a fee increase of more than 5% per year. For students entering as of 2012-13 onwards, the commitment was revised to be no more than 5.69% per year. This revision was made in response to the introduction of the International Student Recovery charge related to municipal taxes (see section above). The commitment will last for the normal length of the full-time program of study. For students in the doctoral stream, the commitment is in effect for two years for Master's students and for four years for PhD students. For students who participate in a Professional Experience Year or in co-op programs as part of their undergraduate program, the normal length of full-time study increases by one year. For undergraduate students entering the University via an International Foundation Program, the normal length of study also increases by one year. The normal length of a program will be determined each year and posted on the University's website.

The Government's expiring Tuition Framework for the period 2006-07 to 2012-13 limited tuition increases for domestic students who are continuing in their programs to 4%. The University will continue to adhere to this Framework and tuition fee increases for continuing full-time domestic students in publicly-funded programs have been limited to 4% in 2013-14 for the normal length of full-time study.

Partial Fees

Many students at the University of Toronto are charged partial fees based on the tuition fee for full-time study. The following formulas guide the derivation of partial fees:

1. Part-time fees for graduate programs are set at 30% of the full-time annual fee, with the exception of the Post-Masters Nurse Practitioner Diploma program, the Nursing diploma in Anaesthesia, and the Masters of Engineering Advanced Design & Manufacturing Institute (ADMI) program.

- 2. The Post-Masters Nurse Practitioner Diploma program is only offered on a part-time basis over 20 consecutive months. Domestic students entering the program in 2013-14 will be charged \$7,703 in the first year, and a projected 4% increase to \$8,011 in second year. International students will be charged \$12,759 in first year and a projected 5% increase to \$13,397 in second year.
- 3. The MEng ADMI course fee for domestic students will remain unchanged at \$2,700 for 2013-14. All the partner universities of the ADMI program (McMaster, Queens, Toronto, Western) charge the same course fee. The course fee is periodically reviewed, and was last increased by 8% in 2011-12. The ADMI program does not have international students.
- 4. In programs for which tuition fees are levied on a course-by-course basis, the course tuition fee is the tuition fee for the program divided by the normal course load for full-time study.
- 5. Part-time fees for undergraduate programs are equal to the full-time fees pro-rated on a per course basis relative to full-time course load.
- 6. When computing a partial fee, the respective fee for full-time study is the tuition fee for either domestic or international students, depending on the status of the student.
- 7. Because of the minimum costs incurred for registration in any program, no tuition fee in 2013-14, after refunds in the case of full withdrawal from the University, shall be less than \$245.

Appendix A: Tuition Fee Policy

The University of Toronto's tuition fee policy should reflect its mission as an internationally significant, public research university with undergraduate, graduate and professional programs of excellent quality. Such a goal assumes an appropriate level of funding which, for a public university, means principal support from the Provincial and Federal Governments, and from endowment funds as well as tuition fees. It also assumes the existence of programs of student aid to maintain the accessibility of the University to students of varying financial means. The effect of this policy should be neutral with regard to enrolment levels, which will be determined from time to time through the University's planning processes. Our tuition fee policy has five elements:

- **1. Advocacy.** In making the case for public policies strongly supportive of an accessible public system of university education, the University will continue to advocate ongoing and substantial public investment in the university sector.
- 2. Fee Revenue. The University of Toronto will continue to be a public university, for which ongoing and substantial support from government will always be essential. The basic principle of the tuition policy is that public funding should be supplemented as can be demonstrated to be necessary to offer students an educational experience of a quality that ranks with that of the finest public research universities in the world.
- **3. Fee Differentiation.** The University should continue to move toward a more differentiated structure of fees across programs. In setting fees for each particular program, the following factors will be taken into account:
 - fees should take into account the plans and aspirations of each academic division, and the level of resources necessary to achieve high program quality
 - program costs should be taken into account in setting fees.
 - fees should be set at a level that is competitive with programs of similar quality in institutions with which we compete or expect to compete for students.
 - fee levels should be relatively higher in programs for which the future income prospects of graduates are relatively higher.

- fee levels should reflect a justifiable balance across public and private sources of revenue per student.
- fee policy should allow for intentional, disproportionate public subsidies and intrauniversity cross-subsidies, where a case for cross-subsidization can be made.

In bringing forward the tuition fee schedule each time, the administration shall provide an explanation taking account of the above factors.

- **4. Fee Level Commitment**. The tuition fee schedule will include a commitment to be made to each student upon entry as to the level of fees to be charged over the normal course of the full-time program of study.
- **Monitoring.** In presenting the annual Report on Enrolment, the Vice-President and Provost shall include commentary regarding the effects, if any, of changes in tuition fees upon changes in enrolment.

March 25, 1998

Statement of Commitment Regarding International Students

Preamble

International students are an essential feature of the University of Toronto's participation in international scholarship. They contribute to the international character of the University's research, and provide opportunities for the international exchange of knowledge through its teaching programs. The presence of outstanding students from all parts of the world in the University's undergraduate and graduate, professional, and research programs, helps to achieve the excellence the University seeks to assure for all its activities. On the University's campuses international students also make an important and positive contribution to the cultural life of the community and create lasting relationships of benefit to individuals as well as to the institution and the country generally. And finally, by enrolling international students, the University of Toronto, as an internationally significant university, has an opportunity to share its educational resources with other countries whose institutions are still evolving.

In light of these considerations, the Governing Council has adopted the Statement of Commitment Regarding International Students that commits the University to enrolling a broad mix of international students in its programs, and that articulates the basic principles that will guide their admission to the University, arrangements for their financial support, right of access to academic courses and programs, and the provision of services to address their particular needs.

This Statement of Commitment applies to University of Toronto students in university degree, diploma and certificate programs who are not Canadian citizens, permanent residents, or convention refugees.

Statement of Principles

- 1. Within the framework of divisional academic plans, the University of Toronto welcomes international students into all of its programs.
- 2. The admission of international students will be consistent with the Policies and Principles for Admission to the University of Toronto approved by the Governing Council in 1991.
- 3. The University will broaden and strengthen its recruiting efforts abroad.
- 4. Once admitted to the University, international students will have access to the same range of courses and support services on the same basis as other students.

Financial Support

- 1. International students who are admitted and enrolled may encounter financial emergencies and the University will provide financial assistance as needed and where possible.
- 2. The University will develop a program of international admission scholarships using its own resources and support from external sources to be awarded on the basis of exceptional academic merit and financial need.
- 3. The Report of the Vice-Provost, Students on Student Financial Support, submitted annually to governance for information, will include data on the support provided to international students.

	2012-13	2013-14
APPLIED SCIENCE & ENGINEERING - UNDERGRADUATE	040.040	044.054
Bachelors, Entered 2010	\$10,918	\$11,354
Bachelors, Entered 2011	\$11,339	\$11,792
Bachelors, Entered 2012	\$11,775	\$12,246
Bachelors, Entering 2013	NA	\$12,717
Undergraduate Specials (AE NDEGP)	\$10,514	\$11,354
Undergraduate Specials (AE NDEG)	\$11,775	\$12,717
Combined Skoll BASc/MBA	SEE TAI	BLE B3
 APPLIED SCIENCE & ENGINEERING - PROFESSIONAL MASTERS		
M.Eng., Entered 2012	\$11,118	\$11,562
M.Eng., Entering 2013	NA	\$12,007
M.Eng., Advanced Design & Manufacturing Institute (ADMI) Course Fee	\$2,700	\$2,700
M.Eng. Full-Time Extended, Entering 2013	Ψ2,700 NA	\$6,083
Master of Health Science (Clinical Biomedical Engineering), Entered 2012	\$10,308	\$10,720
Master of Health Science (Clinical Biomedical Engineering), Entering 2013	\$10,308 NA	
iviaster of Health Science (Clinical Biomedical Engineering), Entering 2013	INA	\$11,132
ARCHITECTURE, LANDSCAPE, and DESIGN - UNDERGRADUATE		
HBA, Architectural Studies, Transfers from Arts & Science	SEE A&S BA	CHELORS
HBA, Architectural Studies, Entered 2012	\$5,695	\$5,922
HBA, Architectural Studies, Entering 2013	NA	\$5,95
ARCHITECTURE, LANDSCAPE, and DESIGN - PROFESSIONAL MASTERS	ФО 700	ФО 400
M. Arch., Entered 2010	\$8,788	\$9,139
M. Arch., Entered 2011	\$9,126	\$9,491
M. Arch., Entered 2012	\$9,477	\$9,856
M. Arch., Entering 2013	NA	\$10,235
M.L.A., Entered 2011	\$9,126	\$9,491
M.L.A., Entered 2012	\$9,477	\$9,856
M.L.A., Entering 2013	NA	\$10,235
M.U.D, Entered 2012	\$9,477	\$9,856
M.U.D, Entering 2013	NA	\$10,235
ARTS & SCIENCE UNDERGRADUATE incl. UTM & UTSC		
Bachelors, Entered 2010	\$5,640	\$5,865
Bachelors, Entered 2011	\$5,668	\$5,894
Bachelors, Entered 2012	\$5,695	\$5,922
Bachelors, Entering 2013	NA NA	\$5,95
Bachelors - Bioinformatics	SEE TAI	
Bachelors - Computer Science	SEE TAI	
Bachelors - Communication, Culture & Information Technology	SEE TAI	
Bachelors - Visual Studies - Visual Culture and Communication	SEE TAI	
Bachelors - Interactive Digital Media (with Information)	SEE TAI	
Bachelors - Commerce/Business Administration	SEE TAI	
Bachelors - Management UTM	SEE TAI	
Bachelors - UTSC - Joint Programs with Centennial, Entered 2010	\$5,640	\$5,865
Bachelors - UTSC - Joint Programs with Centennial, Entered 2010	\$5,668	\$5,894
Bachelors - UTSC - Joint Programs with Centennial, Entered 2011 Bachelors - UTSC - Joint Programs with Centennial, Entered 2012	\$5,695	
	\$5,095 NA	\$5,922 \$5,951
Bachelors - UTSC - Joint Programs with Centennial, Entering 2013		
Concurrent Teacher Education Program (CTEP)	SEE TAI	
Woodsworth Certificates, Entered 2012	\$5,695	\$5,922 \$5,951
Woodsworth Certificates, Entering 2013	NA	

		2012-13	2013-14
ARTS &	SCIENCE ST. GEORGE PROFESSIONAL MASTERS		
М	ScPlanning, Entered 2012	\$8,462	\$8,800
М	ScPlanning, Entering 2013	NA	\$8,800
	UDS, Entered 2012	\$8,462	\$8,800
М	UDS, Entering 2013	NA	\$8,800
М	aster of Visual Studies, Entered 2012	\$7,160	\$7,446
М	aster of Visual Studies, Entering 2013	NA	\$7,446
М	FE, Entered 2012	\$25,330	\$26,343
М	FE, Entering 2013	NA	\$27,356
М	PP-2 Year Program, Entered 2012	\$14,693	\$15,280
M	PP-2 Year Program, Entering 2013	NA	\$15,868
M	RHR (Two-Year), Entered 2012	\$8,863	\$9,217
М	IRHR (Two-Year), Entering 2013	NA	\$9,572
М	RHR (12-month Advanced Standing Option), Entered 2012	\$13,297	\$13,828
M	RHR (12-month Advanced Standing Option), Entering 2013	NA	\$14,360
	GA, Entered 2012	\$17,496	\$18,195
	GA, Entering 2013	NA	\$18,895
	ScAC (Applied Computing), Entered 2012 (Note 4)	\$9,331	\$9,704
	ScAC (Applied Computing), Entering 2013 (Note 4)	NA	\$10,077
M	A / PhD Combined Programs	SEE TAB	LE B3
UTM PR	OFESSIONAL MASTERS		
	ploma in Investigative and Forensic Accounting (DIFA), Entered 2012	\$13,330	\$13,863
Di	ploma in Investigative and Forensic Accounting (DIFA), Entering 2013	NA	\$14,396
M	MPA, Entered 2011	\$29,076	\$29,076
M	MPA, Entered 2012	\$30,194	\$30,194
M	MPA, Entering 2013	NA	\$30,194
M	. Biotechnology, Entered 2012	\$14,729	\$15,318
	. Biotechnology, Entering 2013	NA	\$15,907
M	ScBMC, Entered 2012	\$9,926	\$10,323
	ScBMC, Entering 2013	NA	\$10,720
М	aster of Management of Innovation, Entered 2012	\$26,923	\$26,923
M	aster of Management of Innovation, Entering 2013	NA	\$26,923
	ROFESSIONAL MASTERS	1	
	asters in Environmental Science, Entered 2011	\$9,841	\$10,234
	asters in Environmental Science, Entered 2012	\$10,220	\$10,628
M	asters in Environmental Science, Entering 2013	NA	\$11,037

		2012-13	2013-14
DENTI	STRY - UNDERGRADUATE		
	DDS, Entered 2010	\$28,527	\$29,668
	DDS, Entered 2011	\$29,624	\$30,808
	DDS, Entered 2012	\$30,763	\$31,993
	DDS, Entering 2013	NA	\$33,224
DENTI	STRY - GRADUATE		
	PhD with Specialty Training		
	Dental Public Health Entered 2009	\$7,841	\$8,154
	Dental Public Health Entered 2010	\$7,841	\$8,154
	Dental Public Health Entered 2011	\$8,143	\$8,468
	Dental Public Health Entered 2012	\$8,456	\$8,794
	Dental Public Health Entering 2013	NA	\$9,132
	Other Non-MOH Funded Entered 2008 ****	\$13,591	\$14,134
	Other Non-MOH Funded Entered 2009 ****	\$13,929	\$14,486
	Other Non-MOH Funded Entered 2009 Other Non-MOH Funded Entered 2010 ****	\$14,283	\$14,854
	Other Non-MOH Funded Entered 2010 Other Non-MOH Funded Entered 2011 ****	\$14,203	\$15,425
	Other Non-MOH Funded Entered 2011 Other Non-MOH Funded Entered 2012 ****	\$14,632	\$16,018
	Other Non-MOH Funded Entered 2012 Other Non-MOH Funded Entering 2013 ****	915,402 NA	\$16,634
		\$4,431	
	MOH Funded Entered 2011	. ,	\$4,608
	MOH Funded Entered 2012	\$4,601	\$4,785
	MOH Funded Entering 2013	NA	\$4,969
	M.Sc with Specialty Training - Non-MOH Funded	#0.550	# 0.044
	Dental Public Health Entered 2012 *	\$9,559	\$9,941
	Dental Public Health Entering 2013 *	NA	\$10,323
	Oral and Maxillofacial Surgery Entered 2010 ***	\$23,185	\$24,112
	Oral and Maxillofacial Surgery Entered 2011 ***	\$24,078	\$25,041
	Oral and Maxillofacial Surgery Entered 2012 ***	\$25,004	\$26,004
	Oral and Maxillofacial Surgery Entering 2013 ***	NA	\$27,004
	M.Sc with Specialty Training - Non-MOH Funded - continued		
	Oral Pathology and Oral Medicine Entered 2010 ***	\$23,185	\$24,112
	Oral Pathology and Oral Medicine Entered 2011 ***	\$24,078	\$25,041
	Oral Pathology and Oral Medicine Entered 2012 ***	\$25,004	\$26,004
	Oral Pathology and Oral Medicine Entering 2013 ***	NA	\$27,004
	Other Non-MOH Funded Entered 2011 **	\$22,227	\$23,116
	Other Non-MOH Funded Entered 2012 **	\$23,082	\$24,005
	Other Non-MOH Funded Entering 2013 **	NA	\$24,928
	M.Sc with Specialty Training - MOH Funded		<u> </u>
	Oral and Maxillofacial Surgery Entered 2010 ***	\$2,097	\$2,180
	Oral and Maxillofacial Surgery Entered 2011 ***	\$2,177	\$2,264
	Oral and Maxillofacial Surgery Entered 2012 ***	\$2,261	\$2,351
	Oral and Maxillofacial Surgery Entering 2013 ***	NA	\$2,441
	Oral Medicine and Oral Pathology Entered 2010 ***	\$2,097	\$2,180
İ	Oral Medicine and Oral Pathology Entered 2011 ***	\$2,177	\$2,264
	Oral Medicine and Oral Pathology Entered 2012 ***	\$2,261	\$2,351
	Oral Medicine and Oral Pathology Entering 2013 ***	NA	\$2,441
	Oral Pathology Entered 2011 **	\$2,762	\$2,872
	Oral Pathology Entered 2012 **	\$2,868	\$2,982
	Oral Pathology Entering 2013 **	NA	\$3,097
	Oral Medicine Entered 2011 **	\$2,762	\$2,872
	Oral Medicine Entered 2012 **	\$2,868	\$2,982
	Oral Medicine Entering 2013 **	NA	\$3,097
			,

FORESTRY - PROFESSIONAL MASTERS		2013-14
MFC, Entered 2012	\$8,228	\$8,557
MFC, Entering 2013	NA	\$8,886
INFORMATION - UNDERGRADUATE	- - 	
Bachelors - Interactive Digital Media (with UTM)	SEE TABL	E B2
•	022 17 182	
INFORMATION - PROFESSIONAL MASTERS	00.710	
MI, Entered 2012	\$8,712	\$9,060
MI, Entering 2013	NA	\$9,217
Museum Studies, Entered 2012	\$8,863	\$9,217
Museum Studies, Entering 2013	NA	\$9,217
Diploma of Advanced Study in Info. Studies, Entered 2012	\$8,712	\$9,060
Diploma of Advanced Study in Info. Studies, Entering 2013	NA	\$9,217
JD/MI Combined Program / Concurrent MI/MMST	SEE TABL	E B3
LAW - UNDERGRADUATE		
JD, Entered 2011	\$26,404	\$27,460
JD, Entered 2012	\$27,420	\$28,516
JD, Entering 2013	Ψ21,420 NA	\$29,613
JD Combined Programs	SEE TABL	
LAW - GRADUATE		
LLM, Entered 2012	\$7,722	\$8,030
LLM, Entering 2013	NA	\$8,339
GPLLM, Entered 2012	\$27,864	\$28,978
GPLLM, Entering 2013	NA	\$30,093
MSL	\$7,722	\$8,339
SJD, Entered 2010	\$7,160	\$7,446
SJD, Entered 2011	\$7,160	\$7,446
SJD, Entered 2012	\$7,160	\$7,446
SJD, Entering 2013	NA	\$7,446
 MANAGEMENT - PROFESSIONAL MASTERS	-	
MBA, 2-Year, Entered 2012	\$41,258	\$42,908
MBA, 2-Year, Entering 2013	NA	\$42,908
MBA, 3-Year, Entered 2011	\$26,976	\$26,976
MBA, 3-Year, Entered 2012	\$28,055	\$28,055
MBA, 3-Year, Entering 2013	NA	\$29,177
MF, 20-month, Entered 2012	\$38,909	\$40,465
MF, 20-month, Entering 2013	NA	\$40,465
MBA Combined Programs	SEE TABL	
MEDIOINE LINDEDODADIJATE		
MEDICINE - UNDERGRADUATE Doctor of Medicine, Entered 2010	\$19,546	\$20,132
Doctor of Medicine, Entered 2010 Doctor of Medicine, Entered 2011	\$19,546	\$20,132
Doctor of Medicine, Entered 2012	\$19,546	\$20,132
Doctor of Medicine, Entering 2013	NA	\$20,132
Doctor of Medicine Special Students	\$6,437	\$6,726
Bachelor of Health Sciences (Physician Assistant Education), Entered 2012	\$10,674	\$11,100
Bachelor of Health Sciences (Physician Assistant Education), Entering 2013	NA	\$11,154
· · · · · · · · · · · · · · · · · · ·	\$6,406	\$6,662
Bachelors Radiation Sciences Entered 2011		ψ0,002
Bachelors, Radiation Sciences, Entered 2011 Bachelors, Radiation Sciences, Entered 2012	\$6,437	\$6,694

	2012-13	2013-14
MEDICINE - GRADUATE		
Health Science Graduate Diplomas	\$8,863	\$9,217
MSc, Occupational Therapy and Physical Therapy, Entered 2012	\$8,863	\$9,217
MSc, Occupational Therapy and Physical Therapy, Entering 2013	NA	\$9,217
MSc, OT/PT, Advanced Standing Program, Entered 2012	\$8,863	\$9,217
MSc, OT/PT, Advanced Standing Program, Entering 2013	NA	\$9,217
Master of Health Science excluding Biomedical Engineering, Entered 2012	\$8,863	\$9,217
Master of Health Science excluding Biomedical Engineering, Entering 2013	NA	\$9,217
Master of Health Science in Medical Radiation Sciences, 3-Year, Entered 2012	\$6,026	\$6,026
Master of Health Science in Medical Radiation Sciences, 3-Year, Entering 2013	NA	\$6,267
Master of Health Informatics, Entered 2012	\$8,863	\$9,217
Master of Health Informatics, Entering 2013	NA	\$9,217
Master of Public Health, Entered 2012	\$8,863	\$9,217
Master of Public Health, Entering 2013	NA NA	\$9,217
MScCH, Entered 2012	\$8,863	\$9,217
MScCH, Entering 2013	NA	\$9,217
MD/PhD Combined Program	SEE TABL	
MHSc Combined Programs	SEE TABL	
MUSIC - UNDERGRADUATE		
Undergraduate, Entered 2010	\$5,640	\$5,865
Undergraduate, Entered 2011	\$5,668	\$5,894
Undergraduate, Entered 2012	\$5,695	\$5,922
Undergraduate, Entering 2013	NA	\$5,951
Concurrent Teacher Education Program (CTEP)	SEE TABL	.E B3
Operatic Perf Dip, Entered 2011	\$8,017	\$8,337
Operatic Perf Dip, Entered 2012	\$8,055	\$8,377
Operatic Perf Dip, Entering 2013	NA	\$8,417
Advanced Certificate in Performance, Entered 2012	\$8,055	\$8,377
Advanced Certificate in Performance, Entering 2013	NA	\$8,417
MUSIC - GRADUATE		
Mus.M., Entered 2012	\$8,604	\$8,948
Mus.M., Entering 2013	NA	\$9,292
Mus.D., Entered 2007 (phasing-out)	\$7,160	\$7,446
DMA, Entered 2010	\$8,328	\$8,661
DMA, Entered 2011	\$8,328	\$8,661
DMA, Entered 2012	\$8,328	\$8,661
DMA, Entering 2013	NA	\$8,994
NURSING - UNDERGRADUATE		
BScN, Entered 2012	\$7,642	\$7,947
BScN, Entering 2013	NA NA	\$7,985
NURSING - GRADUATE PROFESSIONAL		
	¢40.400	¢40 507
MN, Entered 2012 (Fall 2012 and Winter 2013)	\$10,123	\$10,527
MN, Entering 2013 (Fall 2013 and Winter 2014)	NA \$7,433	\$10,932
Post-Masters Nurse Practitioner Diploma Program (Part-time), Entered 2012	\$7,133	\$7,418
Post-Masters Nurse Practitioner Diploma Program (Part-time), Entering 2013	NA C44.554	\$7,703
Diploma in Anaesthesia	\$14,551	\$15,715
MHSc/MN Combined Program	SEE TABL	
	SEE TABL	.E B3
Concurrent Diploma in Anaesthesia/MN		
OISE/UT - UNDERGRADUATE		
	\$6,317 SEE TABL	\$6,601

	2012-13	2013-14
OISE/UT - GRADUATE		
Master of Teaching in Elementary and Secondary Education, Entered 2012	\$8,863	\$9,217
Master of Teaching in Elementary and Secondary Education, Entering 2013	NA	\$9,217
MA in Child Study, Entered 2012	\$8,863	\$9,217
MA in Child Study, Entering 2013	NA	\$9,217
M.Ed., Entered 2012	\$8,863	\$9,217
M.Ed., Entering 2013	NA	\$9,217
Ed.D., Entered 2010	\$8,375	\$8,710
Ed.D., Entered 2011	\$8,375	\$8,710
Ed.D., Entered 2012	\$8,375	\$8,710
Ed.D., Entering 2013	NA	\$8,710
PHARMACY - UNDERGRADUATE		
BScPhm, Entered 2010	\$13,904	\$14,460
PharmD, Entered 2011	\$14,439	\$15,016
PharmD, Entered 2012	\$14,994	\$15,593
PharmD, Entering 2013	NA	\$16,193
Post-baccalaureate PharmD Full-time program, Entered 2012	\$36,514	\$37,974
Post-baccalaureate PharmD Full-time program, Entering 2013	NA	\$38,339
Post-baccalaureate PharmD Part-time program Course Fee, Entered 2010	\$3,256.61	\$3,386.88
Post-baccalaureate PharmD Part-time program Course Fee, Entered 2011	\$3,013.92	\$3,419.42
Post-baccalaureate PharmD Part-time program Course Fee, Entered 2012	\$3,042.83	\$3,164.54
Post-baccalaureate PharmD Part-time program Course Fee, Entering 2013	NA	\$3,194.9
BScPhm/PharmD Combined Program	SEE TAE	BLE B3
PharmD/MBA Combined Program	SEE TAE	BLE B3
 KINESIOLOGY AND PHYSICAL EDUCATION - UNDERGRADUATE		
BPHE & BKIN, Entered 2010	\$5,640	\$5,865
BPHE & BKIN, Entered 2010 BPHE & BKIN, Entered 2011	\$5,668	\$5,894
BPHE & BKIN, Entered 2012	\$5,695	\$5,922
BPHE & BKIN, Entering 2013	NA	\$5,95
Concurrent Teacher Education Program (CTEP)	SEE TAE	
SGS		
SGS Doctoral Stream, Entered 2010	\$7,160	\$7,446
SGS Doctoral Stream, Entered 2011	\$7,160	\$7,446
SGS Doctoral Stream, Entered 2012 SGS Doctoral Stream, Entering 2013	\$7,160	\$7,446
SGS Doctoral Stream, Entering 2013	NA	\$7,446
SOCIAL WORK - PROFESSIONAL MASTERS		
MSW, Entered 2012	\$8,072	\$8,394
MSW, Entering 2013	NA	\$8,394
Diploma in Social Service Administration (DSSA), Entered 2012	\$7,160	\$7,446
Diploma in Social Service Administration (DSSA), Entering 2013	NA	\$7,446
MSW Combined Programs	SEE TAE	BLE B3
 TRANSITIONAL YEAR PROGRAM - UNDERGRADUATE		
Regular	\$4,840	\$5,05
Negulai		
Extended, Entered 2012	\$2,419	\$2,515 \$2,527

2012-13 2013-14 **General Notes:** Tuition fee increases for full-time domestic students continuing in program are limited to maximum 4% in 2013-14 for the normal length of a full-time program. The normal length of program is two to five years. Students who exceed the normal length of their program will be charged the same tuition as students in the final year of that program. 2) Tuition fee rates for each year noted above are effective May 1st. For example, the tuition fees for 2013-14 commence in the Summer 2013 session. 3) Domestic tuition fees for new programs subject to Ministry review and approval. 4) Previous up-front MScAC program fee charge will now be spread across three sessions (Fall/Winter/Fall). **Graduate Dentistry-Specific Notes:** After minimum registration, i.e., in Year 3 & onwards students are subject to prevailing SGS doctoral stream tuition fee. After minimum registration, i.e., in Year 4 & onwards students are subject to prevailing SGS doctoral stream tuition fee. After minimum registration, i.e., in Year 5 & onwards students are subject to prevailing SGS doctoral stream tuition fee. After minimum registration, i.e., in Year 7 & onwards students are subject to prevailing SGS doctoral stream tuition fee.

Appendix B TABLE B2: TUITION FEE SCHEDULE FOR DOMESTIC STUDENTS IN PROGRAMS WITH HIGHER FEES IN UPPER YEARS

	2012-13	2013-14	201
Bachelors - Bioinformatics, 2010 Cohort (see Note 10)	\$9,142	\$9,507	NA
Bachelors - Bioinformatics, 2011 Cohort (see Note 10)	\$9,494	\$9,873	\$10
Bachelors - Bioinformatics, 2012 Cohort (see Note 1&4)	\$5,695	\$10,253	\$10
Bachelors - Bioinformatics, 2013 Cohort (see Note 1&5)	NA	\$5,951	\$1
Bachelors - Computer Science, 2010 Cohort (see Note 10)	\$9,142	\$9,507	NA
Bachelors - Computer Science, 2010 Cohort (see Note 10)	\$9,142	\$9,873	\$10
Bachelors - Computer Science, 2011 Cohort (see Note 16) Bachelors - Computer Science, 2012 Cohort (see Note 1&4)	\$5,695	\$10,253	\$10
Bachelors - Computer Science, 2013 Cohort (see Note 1&5)	95,095 NA	\$5,951	\$1°
Bachelors - Computer Science, 2013 Conort (see Note 183)	INA	φ5,951	ΨΙ
Bachelors - Visual Studies - Visual Culture and Communication, 2010 Cohort (see Note 10)	\$9,142	\$9,507	NA
Bachelors - Visual Studies - Visual Culture and Communication, 2011 Cohort (see Note 10)	\$9,494	\$9,873	\$10
Bachelors - Visual Studies - Visual Culture and Communication, 2012 Cohort (see Note 1&4)	\$5,695	\$10,253	\$10
Bachelors - Visual Studies - Visual Culture and Communication, 2013 Cohort (see Note 1&5)	NA	\$5,951	\$1
Bachelors - Communication, Culture & Information Technology, 2010 Cohort (see Note 10)	\$9,142	\$9.507	NA
Bachelors - Communication, Culture & Information Technology, 2010 Cohort (see Note 10) Bachelors - Communication, Culture & Information Technology, 2011 Cohort (see Note 10)	\$9,142	\$9,873	\$1
Bachelors - Communication, Culture & Information Technology, 2011 Cohort (see Note 10) Bachelors - Communication, Culture & Information Technology, 2012 Cohort (see Note 187)	\$5,695	\$10,253	\$10
Bachelors - Communication, Culture & Information Technology, 2012 Cohort (see Note 1&7) Bachelors - Communication, Culture & Information Technology, 2013 Cohort (see Note 1&8)	φ5,695 NA	\$5,951	\$10
Bachelors - Communication, Culture & Information Technology, 2013 Conort (see Note 146)	INA	φ5,951	ال
Bachelors - Interactive Digital Media, 2011 Cohort (see Note 10)	\$9,494	\$9,873	\$1
Bachelors - Interactive Digital Media, 2012 Cohort (see Note 1&7)	\$5,695	\$10,253	\$1
Bachelors - Interactive Digital Media, 2013 Cohort (see Note 1&8)	NA	\$5,951	\$10
Bachelors - Commerce/Business Administration, 2010 Cohort (See Note 10)	\$12,714	\$13,222	NA
Bachelors - Commerce/Business Administration, 2011 Cohort (See Note 10)	\$13,203	\$13,731	\$14
Bachelors - Commerce/Business Administration, 2012 Cohort (See Note 1&2)	\$5,695	\$14,259	\$1 ₄
Bachelors - Commerce/Business Administration, 2013 Cohort (See Note 1&3)	NA	\$5,951	\$1:
Bachelors - Management UTM, 2010 Cohort (See Note 10)	\$10,173	\$10,579	NA
Bachelors - Management UTM, 2011 Cohort (See Note 10)	\$10,564	\$10,986	\$1
Bachelors - Management UTM, 2012 Cohort (See Note 1&8)	\$5,695	\$11,409	\$1
Bachelors - Management UTM, 2013 Cohort (See Note 1&9)	NA	\$5,951	\$1:

Notes:

- 1) Students entering these programs pay the Arts and Science tuition fee in Year 1. They begin to pay the program fee in Year 2.
- 2) For the 2012 Cohort, the tuition fee for students in Year 2 of the Commerce/BBA program in 2013-14 will be \$14,259, which represents an 8% increase over the 2012-13 Year 2 fee of \$13,203.
- 3) For the 2013 Cohort, the tuition fee for students in Year 2 of the Commerce/BBA program in 2014-15 will be \$15,399, which represents an 8% increase over the 2013-14 Year 2 fee of \$14,259.
- 4) For the 2012 Cohort, the tuition fee for students in Yr 2 of the CSC, Bioinformatics, and Visual Studies programs in 2013-14 will be \$10,253, which represents an 8% increase over the 2012-13 Yr 2 fee of \$9,494.
- 5) For the 2013 Cohort, the tuition fee for students in Yr 2 of the CSC, Bioinformatics, and Visual Studies programs in 2014-15 will be \$11,073, which represents an 8% increase over the 2013-14 Yr 2 fee of \$10,253.
- 6) For the 2012 Cohort, the tuition fee for students in Yr 2 of the CCIT and Interactive Digital Media programs in 2013-14 will be \$10,253, which represents an 8% increase over the 2012-13 Yr 2 fee of \$9,494.
- 7) For the 2013 Cohort, the tuition fee for students in Yr 2 of the CCIT and Interactive Digital Media programs in 2014-15 will be \$10,765, which represents a 5% increase over the 2013-14 Yr 2 fee of \$10,253.
- 8) For the 2012 Cohort, the tuition fee for students in Year 2 of the Management (UTM) program in 2013-14 will be \$11,409, which represents an 8% increase over the 2012-13 Year 2 fee of \$10,564.
- 9) For the 2013 Cohort, the tuition fee for students in Year 2 of the Management (UTM) program in 2014-15 will be \$12,321, which represents an 8% increase over the 2013-14 Year 2 fee of \$11,409.
- 10) For the 2010 and 2011 Cohorts, tuition fees will increase by 4% relative to the previous year.
- 11) Tuition fee rates for each year noted above are effective May 1st. For example, the tuition fees for 2013-13 commence in the Summer 2013 session.

TABLE B3: TUITION FEE SCHEDULE FOR DOMESTIC STUDENTS IN COMBINED AND CONCURRENT PROGRAMS, 2013-14

	2012-13	2013-14	Applicable Fee
	2012-13	2013-14	Applicable ree
COMBINED PROGRAMS:			
COMBINED FROGRAMS.			
Skoll BASc/MBA, Entered 2007	\$41,258	\$42,908	MBA
Skoll BASc/MBA, Entered 2007 Skoll BASc/MBA, Entered 2008	\$10,124	\$42,908	MBA
Skoll BASc/MBA, Entered 2009	PEY fees	\$10,934	APSC
Skoll BASc/MBA, Entered 2009 Skoll BASc/MBA, Entered 2010	\$10,918	PEY fees	PEY
Skoll BASc/MBA, Entered 2010 Skoll BASc/MBA, Entered 2011	\$11,339	\$11,792	APSC
Skoll BASc/MBA, Entered 2012	\$11,775	\$12,246	APSC
Skoll BASc/MBA, Entering 2013	NA	\$12,717	APSC
OKOII BAOGINIBA, Efficility 2010	11/4	Ψ12,717	Ai OO
BSc Environmental Science (UTSC)/MEng, Entering 2013 (Note 4)	NA	\$5,951	BSc
Boc Environmental Science (0.130)/MEng, Entening 2013 (Note 4)	INA	ψυ,9υ1	D00
BScPhm/PharmD, Entered 2009	\$36,514	\$37.07/	Post-Bacc PharmD
BScPhm/PharmD, Entered 2010	NA		Post-Bacc PharmD
Boci filligi flamib, Efficied 2010	INA	ψ50,555	1 03t-Dacc i HaiiiiD
PharmD/MBA, Entered 2012 (Note 3)	\$14,994	\$15,593	PharmD
PharmD/MBA, Entering 2013 (Note 3)	NA	\$16,193	PharmD
The state of the s		4 10,100	
JD/MA Criminology, Entered 2011	\$26,404	\$27,460	JD
JD/MA Criminology, Entered 2012	\$27,420	\$28,516	JD
JD/MA Criminology, Entering 2013	NA	\$29,613	JD
		Ψ=0,0:0	
JD/MA Economics, Entered 2011	\$26,404	\$27,460	JD
JD/MA Economics, Entered 2012	\$27,420	\$28,516	JD
JD/MA Economics, Entering 2013	NA	\$29,613	JD
		Ψ=0,0.0	
JD/MA English, Entered 2011	\$26,404	\$27,460	JD
JD/MA English, Entered 2012	\$27,420	\$28,516	
JD/MA English, Entering 2013	NA	\$29,613	JD
		Ψ=0,0.0	
JD/MA European, Russian and Eurasian Studies, Entered 2010	\$26,404	\$27,460	JD
JD/MA European, Russian and Eurasian Studies, Entered 2011	\$7,160	\$28,516	JD
JD/MA European, Russian and Eurasian Studies, Entered 2012	\$27,420	\$7,446	SGS
JD/MA European, Russian and Eurasian Studies, Entering 2013	NA NA	\$29,613	JD
g =		+ ==,=:=	
JD/MBA, Entered 2010	\$41,258	\$42,908	MBA
JD/MBA, Entered 2011	\$41,258	\$42,908	MBA
JD/MBA, Entered 2012	\$27,420	\$42,908	MBA
JD/MBA, Entering 2013	NA	\$29,613	JD
, - · · · · · · · · · · · · · · · · · ·		+==,= 10	
	1		
JD/MGA, Entered 2010	\$26,404	\$27,460	JD
JD/MGA, Entered 2011	\$17,496	\$28,516	JD
JD/MGA, Entered 2012	\$27,420	\$18,895	MGA
JD/MGA, Entering 2013	Ψ27,420 NA	\$29,613	JD
1 02or i, 2or ii	1771	Ψ20,010	<u> </u>

TABLE B3: TUITION FEE SCHEDULE FOR DOMESTIC STUDENTS IN COMBINED AND CONCURRENT PROGRAMS, 2013-14

	2012-13	2013-14	Applicable Fee
MBINED PROGRAMS - continued			
JD/MI Pathway One, Entered 2010	\$26,404	\$27,460	JD
JD/MI Pathway One, Entered 2011	\$27,420	\$28,516	JD
JD/MI Pathway One, Entered 2012	\$8,712	\$29,613	JD
JD/MI Pathway One, Entering 2013	NA	\$9,217	MI
JD/MI Pathway Two, Entered 2010	\$26,404	\$27,460	JD
JD/MI Pathway Two, Entered 2011	\$8,712	\$28,516	JD
JD/MI Pathway Two, Entered 2012	\$27,420	\$9,217	MI
JD/MI Pathway Two, Entering 2013	NA	\$29,613	JD
JD/MPP, Entered 2011	\$14,693	\$28,516	JD
JD/MPP, Entered 2012	\$27,420	\$15,868	MPP
JD/MPP, Entering 2013	NA NA	\$29,613	JD
JD/MSW, Entered 2010	\$25,425	\$26,442	JD
JD/MSW, Entered 2011	\$8,072	\$27,460	JD
JD/MSW, Entered 2012	\$27,420	\$8,394	MSW
JD/MSW, Entering 2013 (Note 5)	NA NA	\$29,613	JD
MGA/MBA, Entered 2011	\$41,258	\$42,908	MBA
MGA/MBA, Entered 2012	\$17,496	\$42,908	MBA
MGA/MBA, Entering 2013	NA NA	\$18,895	MGA
MHSc/MN, Entered 2011	\$8,863	\$9,217	MHSc
MHSc/MN, Entered 2012	\$10,123	\$9,217	MHSc
MHSc/MN, Entering 2013	NA	\$10,932	MN
	42.222	**	
MHSc/MSW 2.5-Year Program, Entered 2011	\$8,863	\$9,217	MHSc
MHSc/MSW 2.5-Year Program, Entered 2012 MHSc/MSW 2.5-Year Program, Entered 2013	\$8,863 NA	\$9,217 \$9,217	MHSc MHSc
MINSC/MSW 2.5-Year Program, Emered 2013	NA NA	φ9,21 <i>1</i>	IVINGC
MHSc/MSW 3-Year Program, Entered 2011	\$8,863	\$9,217	MHSc
MHSc/MSW 3-Year Program, Entered 2012	\$8,072	\$9,217	MHSc
MHSc/MSW 3-Year Program, Entered 2013	NA	\$8,394	MSW
JD/PhD Economics, Entered 2010	\$7,160	\$26,442	JD
JD/PhD Economics, Entered 2011	\$7,160	\$7,446	SGS
JD/PhD Economics, Entered 2012	\$27,420	\$7,446	SGS
JD/PhD Economics, Entering 2013	NA	\$29,613	JD

TABLE B3: TUITION FEE SCHEDULE FOR DOMESTIC STUDENTS IN COMBINED AND CONCURRENT PROGRAMS, 2013-14

Diploma in Anaesthesia/MN, Entered 2012 (Fall/Winter MN) \$10,123 \$10,527 Diploma in Anaesthesia/MN, Entering 2013 NA \$10,932 MI/MMST Pathway One, Entered 2011 (Part-time MMST) NA \$2,765.10 Fall/MMST Pathway One, Entered 2011 (Full-time MI) \$8,863 \$9,060 MI/MMST Pathway One, Entered 2012 \$8,712 \$9,217 MI/MMST Pathway One, Entering 2013 NA \$9,217 MI/MMST Pathway One, Entering 2013 NA \$9,217		2012-13	2013-14	Applicable Fee
JD/PhD Philosophy, Entered 2012 \$27,420 \$28,516 JD/PhD Philosophy, Entering 2013 NA \$29,613	ROGRAMS - continued			
JD/PhD Philosophy, Entered 2012 \$27,420 \$28,516 JD/PhD Philosophy, Entering 2013 NA \$29,613				
JD/PhD Philosophy, Entered 2012 \$27,420 \$28,516 JD/PhD Philosophy, Entering 2013 NA \$29,613 JD/PhD Philosophy, Entering 2013 NA \$29,613 JD/PhD Political Science, Entered 2008 \$7,160 \$7,446 JD/PhD Political Science, Entered 2008 \$7,160 \$7,446 JD/PhD Political Science, Entered 2009 \$25,425 \$7,446 JD/PhD Political Science, Entered 2010 \$26,404 \$27,460 JD/PhD Political Science, Entered 2011 \$7,160 \$28,516 JD/PhD Political Science, Entered 2011 \$7,460 \$28,516 JD/PhD Political Science, Entering 2013 (Note 5) NA \$29,613 JD/PhD Political Science, Entering 2013 (Note 5) NA \$29,613 MD/PhD, Entered 2006 \$11,096 \$11,096 MD/PhD, Entered 2007 \$11,374 \$11,374 MD/PhD, Entered 2008 \$11,660 \$11,660 MD/PhD, Entered 2008 \$11,660 \$11,660 MD/PhD, Entered 2009 \$12,127 \$12,127 MD/PhD, Entered 2011 \$12,523 \$12,523 MD/PhD, Entered 2011 \$12,932 \$12,932 MD/PhD, Entered 2012 \$13,353 \$13,353 MD/PhD, Entered 2014 \$12,932 \$12,932 MD/PhD, Entered 2015 \$12,523 \$12,523 MD/PhD, Entered 2016 \$12,932 \$13,353 MD/PhD, Entered 2017 \$12,932 \$13,353 MD/PhD, Entered 2018 \$13,353 \$13,353 MD/PhD, Entered 2011 \$12,932 \$13,353 MD/PhD, Entered 2012 \$13,353 \$13,353 MD/PhD, Entered 2012 \$13,353 \$13,353 MD/PhD, Entered Education Program (CTEP), Entered 2010 \$5,886 \$6,121 Concurrent Teacher Education Program (CTEP), Entered 2011 \$5,915 \$6,151 Concurrent Teacher Education Program (CTEP), Entered 2012 \$5,943 \$6,180 Concurrent Teacher Education Program (CTEP), Entered 2012 \$5,943 \$6,180 Concurrent Teacher Education Program (CTEP), Entered 2012 \$5,943 \$6,180 Diploma in Anaesthesia/MN, Entered 2012 (Winter diploma) NA \$10,123 \$10,527 Diploma in Anaesthesia/MN, Entered 2014		\$7,160	\$7,446	SGS
JD/PhD Political Science, Entered 2007 \$7,160 \$7,446 JD/PhD Political Science, Entered 2008 \$7,160 \$7,446 JD/PhD Political Science, Entered 2009 \$25,425 \$7,446 JD/PhD Political Science, Entered 2010 \$26,404 \$27,460 JD/PhD Political Science, Entered 2010 \$26,404 \$27,460 JD/PhD Political Science, Entered 2011 \$7,160 \$28,516 JD/PhD Political Science, Entered 2012 \$27,420 \$7,446 JD/PhD Political Science, Entered 2012 \$7,446 JD/PhD Political Science, Entered 2012 \$27,420 \$7,446 JD/PhD Political Science, Entered 2012 \$7,446 JD/PhD Political Science, Entering 2013 (Note 5) NA \$29,613 \$7,446 JD/PhD, Entered 2006 \$11,096 \$11,096 \$11,096 \$11,096 \$11,374 \$11,37	hilosophy, Entered 2011	\$26,404	\$7,446	SGS
JD/PhD Political Science, Entered 2007 \$7,160 \$7,446 JD/PhD Political Science, Entered 2008 \$7,160 \$7,446 JD/PhD Political Science, Entered 2009 \$25,425 \$7,446 JD/PhD Political Science, Entered 2010 \$26,404 \$27,460 JD/PhD Political Science, Entered 2011 \$7,160 \$28,516 JD/PhD Political Science, Entered 2012 \$27,420 JD/PhD Political Science, Entered 2012 \$27,420 JD/PhD Political Science, Entering 2013 (Note 5) NA \$29,613 MD/PhD, Entered 2006 \$11,096 \$11,096 MD/PhD, Entered 2007 \$11,374 \$11,374 MD/PhD, Entered 2008 \$11,660 MD/PhD, Entered 2009 \$12,127 \$12,127 MD/PhD, Entered 2010 \$12,523 \$12,523 MD/PhD, Entered 2011 \$12,932 \$12,523 MD/PhD, Entered 2011 \$12,932 \$12,932 MD/PhD, Entered 2012 \$13,353 \$13,353 MD/PhD, Entered 2012 \$13,353 \$13,353 MD/PhD, Entered 2013 NA \$13,789 ONCURRENT PROGRAMS: Concurrent Teacher Education Program (CTEP), Entered 2010 \$5,886 \$6,092 Concurrent Teacher Education Program (CTEP), Entered 2011 \$5,915 \$6,151 Concurrent Teacher Education Program (CTEP), Entered 2011 \$5,915 \$6,151 Concurrent Teacher Education Program (CTEP), Entered 2012 \$5,943 \$6,180 Concurrent Teacher Education Program (CTEP), Entered 2011 \$5,915 \$6,151 Concurrent Teacher Education Program (CTEP), Entered 2011 \$5,915 \$6,151 Concurrent Teacher Education Program (CTEP), Entered 2011 \$5,915 \$6,151 Concurrent Teacher Education Program (CTEP), Entered 2011 \$5,915 \$6,151 Diploma in Anaesthesia/MN, Entered 2012 (Winter diploma) NA \$10,123 \$10,527 Diploma in Anaesthesia/MN, Entered 2012 (Winter diploma) NA \$10,123 \$10,527 Diploma in Anaesthesia/MN, Entered 2011 (Part-time MMST) NA \$2,765.10 \$10,00000000000000000000000000000000000	hilosophy, Entered 2012	\$27,420	\$28,516	JD
JDJ/PhD Political Science, Entered 2008 \$7,160 \$7,446 JD/PhD Political Science, Entered 2019 \$25,425 \$7,446 JD/PhD Political Science, Entered 2010 \$26,404 \$27,460 JD/PhD Political Science, Entered 2011 \$7,160 \$28,516 JD/PhD Political Science, Entered 2011 \$7,160 \$28,516 JD/PhD Political Science, Entered 2012 \$27,420 \$7,446 JD/PhD Political Science, Entering 2013 (Note 5) NA \$29,613 S29,613	hilosophy, Entering 2013	NA	\$29,613	JD
JDJ/PhD Political Science, Entered 2008 \$7,160 \$7,446 JD/PhD Political Science, Entered 2019 \$25,425 \$7,446 JD/PhD Political Science, Entered 2010 \$26,404 \$27,460 JD/PhD Political Science, Entered 2011 \$7,160 \$28,516 JD/PhD Political Science, Entered 2012 \$7,446 JD/PhD Political Science, Entered 2012 \$27,420 \$7,446 JD/PhD Political Science, Entered 2012 \$27,420 \$7,446 JD/PhD Political Science, Entered 2013 NA \$29,613 MD/PhD Political Science, Entering 2013 (Note 5) NA \$29,613 MD/PhD, Entered 2006 \$11,096 \$11,096 MD/PhD, Entered 2007 \$11,374 \$11,374 MD/PhD, Entered 2009 \$11,27 \$12,127 MD/PhD, Entered 2009 \$12,127 \$12,127 MD/PhD, Entered 2010 \$12,523 \$12,523 MD/PhD, Entered 2011 \$12,932 \$13,353 \$13,353 MD/PhD, Entered 2012 \$13,353 \$13,353 MD/PhD, Entered 2012 \$13,353 \$13,353 MD/PhD, Entering 2013 NA \$13,789 ONCURRENT PROGRAMS: Concurrent Teacher Education Program (CTEP), Entered 2010 \$5,886 \$6,121 Concurrent Teacher Education Program (CTEP), Entered 2011 \$5,915 Concurrent Teacher Education Program (CTEP), Entered 2012 \$5,943 \$6,180 Concurrent Teacher Education Program (CTEP), Entered 2012 \$5,943 \$6,180 Concurrent Teacher Education Program (CTEP), Entered 2012 \$5,943 \$6,180 Concurrent Teacher Education Program (CTEP), Entered 2013 NA \$6,210 Diploma in Anaesthesia/MN, Entered 2012 (Winter diploma) NA \$10,527 Diploma in Anaesthesia/MN, Entered 2014 (Part-time MMST) NA \$2,765.10 MI/MMST Pathway One, Entered 2011 (Part-time MMST) NA \$2,765.10 MI/MMST Pathway One, Entered 2011 (Part-time MMST) NA \$2,765.10 MI/MMST Pathway One, Entered 2011 (Part-time MMST) NA \$2,765.10 MI/MMST Pathway One, Entered 2011 (Part-time MMST) NA \$2,765.10 MI/MMST Pathway One, Entered 2011 (Part-time MMST) NA \$2,765.10 MI/MMST Pathway One, Entered 2011 (Part-time MMST) NA \$2,765.10 MI/MMST Pathway One,				
JDJ/PhD Political Science, Entered 2008 \$7,160 \$7,446 JD/PhD Political Science, Entered 2019 \$25,425 \$7,446 JD/PhD Political Science, Entered 2010 \$26,404 \$27,460 JD/PhD Political Science, Entered 2011 \$7,160 \$28,516 JD/PhD Political Science, Entered 2011 \$7,160 \$28,516 JD/PhD Political Science, Entered 2012 \$27,420 \$7,446 JD/PhD Political Science, Entering 2013 (Note 5) NA \$29,613 S29,613	olitical Science, Entered 2007	\$7,160	\$7,446	SGS
JD/PhD Political Science, Entered 2009 \$25,425 \$7,446 JD/PhD Political Science, Entered 2010 \$26,404 \$27,460 JD/PhD Political Science, Entered 2011 \$7,160 \$28,516 JD/PhD Political Science, Entered 2012 \$27,420 \$7,446 JD/PhD Political Science, Entered 2012 \$27,420 \$7,446 JD/PhD Political Science, Entered 2013 NA \$29,613 MD/PhD, Entered 2006 \$11,096 \$11,096 MD/PhD, Entered 2007 \$11,374 \$11,374 MD/PhD, Entered 2008 \$11,660 \$11,660 MD/PhD, Entered 2009 \$12,127 \$12,127 MD/PhD, Entered 2010 \$12,523 MD/PhD, Entered 2011 \$12,523 \$12,932 MD/PhD, Entered 2011 \$12,932 \$12,932 MD/PhD, Entered 2012 \$13,353 \$13,353 MD/PhD, Entered 2013 NA \$13,789 ONCURRENT PROGRAMS:			•	SGS
JD/PhD Political Science, Entered 2010 \$26,404 \$27,460 JD/PhD Political Science, Entered 2011 \$7,160 \$28,516 \$28,516 JD/PhD Political Science, Entered 2012 \$27,420 \$7,446 JD/PhD Political Science, Entering 2013 (Note 5) NA \$29,613	olitical Science, Entered 2009		\$7,446	SGS
JDJ/PhD Political Science, Entered 2011 \$7,160 \$28,516 JD/PhD Political Science, Entered 2012 \$27,420 \$7,446 JD/PhD Political Science, Entering 2013 (Note 5) NA \$29,613 MD/PhD, Entered 2006 \$11,096 \$11,096 MD/PhD, Entered 2007 \$11,374 \$11,374 MD/PhD, Entered 2008 \$11,660 \$11,660 MD/PhD, Entered 2009 \$12,127 \$12,127 MD/PhD, Entered 2010 \$12,523 \$12,523 MD/PhD, Entered 2011 \$12,523 \$12,523 MD/PhD, Entered 2011 \$12,932 \$12,932 MD/PhD, Entered 2012 \$13,353 \$13,353 MD/PhD, Entered 2012 \$13,353 \$13,353 MD/PhD, Entering 2013 NA \$13,789 ONCURRENT PROGRAMS: Concurrent Teacher Education Program (CTEP), Entered 2009 \$5,886 \$6,121 Concurrent Teacher Education Program (CTEP), Entered 2011 \$5,915 \$6,151 Concurrent Teacher Education Program (CTEP), Entered 2012 \$5,943 \$6,180 Concurrent Teacher Education Program (CTEP), Entered 2012 \$5,943 \$6,180 Concurrent Teacher Education Program (CTEP), Entered 2012 \$5,943 \$6,180 Concurrent Teacher Education Program (CTEP), Entered 2012 \$5,943 \$6,180 Concurrent Teacher Education Program (CTEP), Entered 2012 \$5,943 \$6,180 Concurrent Teacher Education Program (CTEP), Entered 2012 \$5,943 \$6,180 Concurrent Teacher Education Program (CTEP), Entered 2013 NA \$6,210 Diploma in Anaesthesia/MN, Entered 2012 (Winter diploma) NA \$10,123 \$10,527 Diploma in Anaesthesia/MN, Entered 2012 (Fall/Winter MN) \$10,123 \$10,527 Diploma in Anaesthesia/MN, Entered 2011 (Part-time MMST) NA \$2,765.10 MI/MMST Pathway One, Entered 2011 (Full-time MI) \$8,863 \$9,060 MI/MMST Pathway One, Entered 2011 (Part-time MMST) NA \$9,217 MI/MMST Pathway One, Entered 2011 (Part-time MMST) NA \$9,217 MI/MMST Pathway One, Entered 2011 (Part-time MMST) NA \$9,217 MI/MMST Pathway One, Entered 2011 (Part-time MMST) NA \$9,217 MI/MMST Pathway One, Entered 2011 (Part-time MMST) NA \$9,217				JD
JD/PhD Political Science, Entered 2012 \$27,420 \$7,446 JD/PhD Political Science, Entering 2013 (Note 5) NA \$29,613			•	JD
MD/PhD, Entered 2006				SGS
MD/PhD, Entered 2007 \$11,374 \$11,374 MD/PhD, Entered 2008 \$11,660 \$11,660 \$11,660 MD/PhD, Entered 2019 \$12,127 \$12,127 MD/PhD, Entered 2010 \$12,523 \$12,523 MD/PhD, Entered 2011 \$12,932 \$12,932 MD/PhD, Entered 2011 \$12,932 \$12,932 MD/PhD, Entered 2012 \$13,353 \$13,353 MD/PhD, Entered 2013 NA \$13,789 MD/PhD, Entering 2013 S5,886 \$6,092 Concurrent Teacher Education Program (CTEP), Entered 2010 \$5,886 \$6,121 Concurrent Teacher Education Program (CTEP), Entered 2011 \$5,915 \$6,151 Concurrent Teacher Education Program (CTEP), Entered 2012 \$5,943 \$6,180 Concurrent Teacher Education Program (CTEP), Entering 2013 NA \$6,210 MD/PhD/PhD/PhD/PhD/PhD/PhD/PhD/PhD/PhD/Ph			•	JD
MD/PhD, Entered 2007				
MD/PhD, Entered 2007	Entered 2006	\$11.096	\$11.096	MD
MD/PhD, Entered 2008 \$11,660 \$11,660 MD/PhD, Entered 2009 \$12,127 \$12,127 MD/PhD, Entered 2010 \$12,523 \$12,523 \$12,523 MD/PhD, Entered 2011 \$12,932 \$12,932 MD/PhD, Entered 2012 \$13,353 \$13,353 MD/PhD, Entered 2012 \$13,353 \$13,353 MD/PhD, Entering 2013 NA \$13,789 MD/PhD, Entering 2013 \$5,886 \$6,092 Concurrent Teacher Education Program (CTEP), Entered 2010 \$5,886 \$6,121 Concurrent Teacher Education Program (CTEP), Entered 2011 \$5,915 \$6,151 Concurrent Teacher Education Program (CTEP), Entered 2012 \$5,943 \$6,180 Concurrent Teacher Education Program (CTEP), Entering 2013 NA \$6,210 MD/PhD/PhD/PhD/PhD/PhD/PhD/PhD/PhD/PhD/Ph				MD
MD/PhD, Entered 2009				MD
MD/PhD, Entered 2010				MD
MD/PhD, Entered 2012 \$12,932 \$12,932 MD/PhD, Entered 2012 \$13,353 \$13,353 MD/PhD, Entering 2013 NA \$13,789 S13,789 S13,788 S13,789 S				MD
MD/PhD, Entered 2012			. ,	MD
MD/PhD, Entering 2013 NA \$13,789				MD
Concurrent Teacher Education Program (CTEP), Entered 2009 \$5,858 \$6,092				MD
Concurrent Teacher Education Program (CTEP), Entered 2009 \$5,858 \$6,092				
Concurrent Teacher Education Program (CTEP), Entered 2010 Concurrent Teacher Education Program (CTEP), Entered 2011 Concurrent Teacher Education Program (CTEP), Entered 2012 Concurrent Teacher Education Program (CTEP), Entered 2012 Concurrent Teacher Education Program (CTEP), Entering 2013 NA \$6,180 Concurrent Teacher Education Program (CTEP), Entering 2013 NA \$6,210 Diploma in Anaesthesia/MN, Entered 2012 (Winter diploma) Diploma in Anaesthesia/MN, Entered 2012 (Fall/Winter MN) Diploma in Anaesthesia/MN, Entering 2013 NA \$10,123 \$10,527 NA \$10,932 MI/MMST Pathway One, Entered 2011 (Part-time MMST) MI/MMST Pathway One, Entered 2011 (Full-time MI) \$8,863 \$9,060 MI/MMST Pathway One, Entered 2012 \$8,712 \$9,217 MI/MMST Pathway One, Entering 2013 NA \$2,765.10 If MI/MMST Pathway One, Entering 2013 NA \$2,765.10	T PROGRAMS:			
Concurrent Teacher Education Program (CTEP), Entered 2010 \$5,886 \$6,121 Concurrent Teacher Education Program (CTEP), Entered 2011 \$5,915 \$6,151 Concurrent Teacher Education Program (CTEP), Entered 2012 \$5,943 \$6,180 Concurrent Teacher Education Program (CTEP), Entering 2013 NA \$6,210 Diploma in Anaesthesia/MN, Entered 2012 (Winter diploma) NA \$15,715 P7 Diploma in Anaesthesia/MN, Entered 2012 (Fall/Winter MN) \$10,123 \$10,527 Diploma in Anaesthesia/MN, Entering 2013 NA \$10,932 MI/MMST Pathway One, Entered 2011 (Part-time MMST) NA \$2,765.10 If MI/MMST Pathway One, Entered 2012 \$8,712 \$9,217 MI/MMST Pathway One, Entered 2013 NA \$9,217 MI/MMST Pathway One, Entered 2013 NA \$9,217	at Tanahar Education Dragram (CTED) Entered 2000	ΦE 0E0	<u></u>	CTEP
Concurrent Teacher Education Program (CTEP), Entered 2011 \$5,915 \$6,151 Concurrent Teacher Education Program (CTEP), Entered 2012 \$5,943 \$6,180 Concurrent Teacher Education Program (CTEP), Entering 2013 NA \$6,210 Diploma in Anaesthesia/MN, Entered 2012 (Winter diploma) NA \$15,715 PT Diploma in Anaesthesia/MN, Entered 2012 (Fall/Winter MN) \$10,123 \$10,527 Diploma in Anaesthesia/MN, Entering 2013 NA \$10,932 MI/MMST Pathway One, Entered 2011 (Part-time MMST) NA \$2,765.10 IMI/MMST Pathway One, Entered 2012 \$8,712 \$9,217 MI/MMST Pathway One, Entered 2013 NA \$9,217 MI/MMST Pathway One, Entering 2013 NA \$9,217	at Teacher Education Program (CTEP), Entered 2009		•	CTEP
Concurrent Teacher Education Program (CTEP), Entered 2012 \$5,943 \$6,180 Concurrent Teacher Education Program (CTEP), Entering 2013 NA \$6,210 Diploma in Anaesthesia/MN, Entered 2012 (Winter diploma) NA \$15,715 PT Diploma in Anaesthesia/MN, Entered 2012 (Fall/Winter MN) \$10,123 \$10,527 Diploma in Anaesthesia/MN, Entering 2013 NA \$10,932 MI/MMST Pathway One, Entered 2011 (Part-time MMST) NA \$2,765.10 MI/MMST Pathway One, Entered 2011 (Full-time MI) \$8,863 \$9,060 MI/MMST Pathway One, Entered 2012 \$8,712 \$9,217 MI/MMST Pathway One, Entering 2013 NA \$9,217 MI/MMST Pathway One, Entered 2011 (Part-time MMST) NA \$9,217	t Teacher Education Program (CTEP), Entered 2010		•	CTEP
Concurrent Teacher Education Program (CTEP), Entering 2013 NA \$6,210 Diploma in Anaesthesia/MN, Entered 2012 (Winter diploma) Diploma in Anaesthesia/MN, Entered 2012 (Fall/Winter MN) Diploma in Anaesthesia/MN, Entering 2013 NA \$10,123 \$10,527 NA \$10,932 MI/MMST Pathway One, Entered 2011 (Part-time MMST) MI/MMST Pathway One, Entered 2011 (Full-time MI) MI/MMST Pathway One, Entered 2012 MI/MMST Pathway One, Entered 2013 MI/MMST Pathway One, Entering 2013 MI/MMST Pathway Two, Entered 2011 (Part-time MMST) MI/MMST Pathway Two, Entered 2011 (Part-time MMST) NA \$2,765.10			•	CTEP
Diploma in Anaesthesia/MN, Entered 2012 (Winter diploma) Diploma in Anaesthesia/MN, Entered 2012 (Fall/Winter MN) Diploma in Anaesthesia/MN, Entering 2013 NA \$10,527 NA \$10,932 MI/MMST Pathway One, Entered 2011 (Part-time MMST) MI/MMST Pathway One, Entered 2011 (Full-time MI) MI/MMST Pathway One, Entered 2012 MI/MMST Pathway One, Entered 2012 MI/MMST Pathway One, Entered 2013 MI/MMST Pathway One, Entering 2013 NA \$9,217 MI/MMST Pathway One, Entering 2013 NA \$2,765.10				CTEP
Diploma in Anaesthesia/MN, Entered 2012 (Fall/Winter MN) \$10,123 \$10,527 Diploma in Anaesthesia/MN, Entering 2013 NA \$10,932 MI/MMST Pathway One, Entered 2011 (Part-time MMST) NA \$2,765.10 Fall/MMST Pathway One, Entered 2011 (Full-time MI) \$8,863 \$9,060 MI/MMST Pathway One, Entered 2012 \$8,712 \$9,217 MI/MMST Pathway One, Entering 2013 NA \$9,217 MI/MMST Pathway One, Entering 2013 NA \$9,217	it Teacher Education Flogram (CTEF), Entening 2013	INA	φ0,210	CIEF
Diploma in Anaesthesia/MN, Entered 2012 (Fall/Winter MN) \$10,123 \$10,527 Diploma in Anaesthesia/MN, Entering 2013 NA \$10,932 MI/MMST Pathway One, Entered 2011 (Part-time MMST) NA \$2,765.10 Fall/MMST Pathway One, Entered 2011 (Full-time MI) \$8,863 \$9,060 MI/MMST Pathway One, Entered 2012 \$8,712 \$9,217 MI/MMST Pathway One, Entering 2013 NA \$9,217 MI/MMST Pathway One, Entering 2013 NA \$9,217	Appenthosis/MAN Entered 2012 (Minter dislams)	NA	¢15 715	DT DID! OMA
Diploma in Anaesthesia/MN, Entering 2013 MI/MMST Pathway One, Entered 2011 (Part-time MMST) MI/MMST Pathway One, Entered 2011 (Full-time MI) MI/MMST Pathway One, Entered 2012 MI/MMST Pathway One, Entered 2012 MI/MMST Pathway One, Entering 2013 MI/MMST Pathway One, Entering 2013 MI/MMST Pathway One, Entered 2011 (Part-time MMST) MI/MMST Pathway Two, Entered 2011 (Part-time MMST) NA \$2,765.10				PT DIPLOMA FT MN
MI/MMST Pathway One, Entered 2011 (Part-time MMST) NA \$2,765.10 I MI/MMST Pathway One, Entered 2011 (Full-time MI) \$8,863 \$9,060 MI/MMST Pathway One, Entered 2012 \$8,712 \$9,217 MI/MMST Pathway One, Entering 2013 NA \$9,217 MI/MMST Pathway Two, Entered 2011 (Part-time MMST) NA \$2,765.10			•	MN
MI/MMST Pathway One, Entered 2011 (Full-time MI) \$8,863 \$9,060 MI/MMST Pathway One, Entered 2012 \$8,712 \$9,217 MI/MMST Pathway One, Entering 2013 NA \$9,217 MI/MMST Pathway Two, Entered 2011 (Part-time MMST) NA \$2,765.10	TAllaesthesia/Ivin, Effering 2013	INA	\$10,932	IVIIN
MI/MMST Pathway One, Entered 2011 (Full-time MI) \$8,863 \$9,060 MI/MMST Pathway One, Entered 2012 \$8,712 \$9,217 MI/MMST Pathway One, Entering 2013 NA \$9,217 MI/MMST Pathway Two, Entered 2011 (Part-time MMST) NA \$2,765.10	Pathway One Entered 2011 (Part-time MMST)	NΛ	\$2.76F.10	PT MMST
MI/MMST Pathway One, Entered 2012 \$9,217 MI/MMST Pathway One, Entering 2013 NA \$9,217 MI/MMST Pathway Two, Entered 2011 (Part-time MMST) NA \$2,765.10				FT MI
MI/MMST Pathway One, Entering 2013 NA \$9,217 MI/MMST Pathway Two, Entered 2011 (Part-time MMST) NA \$2,765.10				MMST
MI/MMST Pathway Two, Entered 2011 (Part-time MMST) NA \$2,765.10				MI
	- damay One, Entering 2010	11/7	ψυ,ΔΙΙ	
	Pathway Two Entared 2011 (Part time MMCT)	NA	¢2 765 10	PT MMST
I MI/MMST Dathway Two Entared 2014 /Eull time MIN PO 740 PO 740 PO 000				
MI/MMST Pathway Two, Entered 2011 (Full-time MI) \$8,712 \$9,060				FT MI
MI/MMST Pathway Two, Entered 2012 \$8,863 \$9,217 MI/MMST Pathway Two, Entering 2013 NA \$9,217				MI MMST

TABLE B3: TUITION FEE SCHEDULE FOR DOMESTIC STUDENTS IN COMBINED AND **CONCURRENT PROGRAMS, 2013-14**

		2012-13	2013-14	Applicable Fee
\mathbf{C}	eneral Notes			

- Tuition fee increases for full-time domestic students continuing in program are limited to maximum 4% in 2013-14 for the normal length of a full-time program. The normal length of program is two to five years. Students who exceed the normal length of their program will be charged the same tuition as students in the final year of that program.
- 2) Tuition fee rates for each year noted above are effective May 1st. For example, the tuition fees for 2013-14 commence in the Summer 2013 session.
- 3) PharmD/MBA students will be selected and pursue a modified Year 3 PharmD curriculum to be followed by Years 4 & 5 MBA curriculum. In the first three years of the five years, students will pay the PharmD tuition fees.
- 4) Students will apply to the combined BSc/MEng program during the Fall term of the third year of the BSc program. In the first four years of the five years, students will pay the BSc tuition fees.
- 5) Effective with the 2013 cohorts, JD/MSW and JD/PhD students will pay the Year 2 and Year 3 fees listed in the current year such that they will be aligned with all the other JD combined programs.

	2012-13	2013-14	2014-15
APPLIED SCIENCE & ENGINEERING - UNDERGRADUATE			
Bachelors, Entered 2010	\$29,122	\$30,578	NA
Bachelors, Entered 2010 Bachelors, Entered 2011	\$30,508	\$30,378	
Bachelors, Entered 2012	\$30,300	\$33,634	
Bachelors, Entering 2013	Ψ31,901 NA	\$35,034 \$35,982	\$37,781
Bachelors, Entering 2013 Bachelors, Entering 2014	NA NA	φ35,962 NA	\$39,580
, and the second		\$30,578	
Undergraduate Specials (AE NDEGP)	\$27,799		
Undergraduate Specials (AE NDEG)	\$31,961	\$35,982	\$39,580
APPLIED SCIENCE & ENGINEERING - PROFESSIONAL MASTERS			
M.Eng., Entered 2012	\$31,961	\$33,634	NA
M.Eng., Entering 2013	NA	\$35,982	\$37,781
M.Eng., Entering 2014	NA	NA	\$39,580
M.Eng. Full-Time Extended, Entering 2013	NA	\$18,291	\$18,291
M.Eng. Full-Time Extended, Entering 2014	NA	NA	\$20,120
Master of Health Science (Clinical Biomedical Engineering), Entered 2012	\$27,117	\$28,548	\$29,975
Master of Health Science (Clinical Biomedical Engineering), Entering 2013	NA	\$30,654	\$32,187
Master of Health Science (Clinical Biomedical Engineering), Entering 2014	NA	NA	\$33,719
ADOLUTECTURE LANDSCARE and REGION LINDERGRADUATE			
ARCHITECTURE, LANDSCAPE, and DESIGN - UNDERGRADUATE	CEE	A O C D A CLIEL OF	00
HBA, Architectural Studies, Transfers from Arts & Science		A&S BACHELOF	
HBA, Architectural Studies, Entered 2012	\$28,409	\$29,904	
HBA, Architectural Studies, Entering 2013	NA	\$32,075	\$33,679
HBA, Architectural Studies, Entering 2014	NA	NA	\$35,283
ARCHITECTURE, LANDSCAPE, and DESIGN - PROFESSIONAL MASTERS			
M. Arch., Entered 2010	\$26,534	\$27,861	NA
M. Arch., Entered 2011	\$27,798	\$29,188	\$30,647
M. Arch., Entered 2012	\$29,121	\$30,652	\$32,185
M. Arch., Entering 2013	NA NA	\$32,858	\$34,501
M. Arch., Entering 2014	NA	NA	\$36,144
M.L.A., Entered 2011	\$27,798	\$29,188	NA
M.L.A., Entered 2012	\$29,121	\$30,652	\$32,185
M.L.A., Entering 2013	NA	\$32,858	\$34,501
M.L.A., Entering 2014	NA	NA	\$36,144
M.U.D, Entered 2012	\$29,121	\$30,652	ΨΟΟ, 14 NA
M.U.D, Entering 2013	Ψ23,121 NA	\$32,858	\$34,501
M.U.D, Entering 2014	NA NA	Ψ32,030 NA	\$36,144
-			. ,
ARTS & SCIENCE UNDERGRADUATE incl. UTM & UTSC	A = = = =		
Bachelors, Entered 2010	\$25,885	\$27,179	NA Table 202
Bachelors, Entered 2011	\$27,117	\$28,473	\$29,897
Bachelors, Entered 2012	\$28,409	\$29,904	
Bachelors, Entering 2013	NA	\$32,075	\$33,679
Bachelors, Entering 2014	NA	NA	\$35,283
Bachelors - Bioinformatics		SEE TABLE C2	
Bachelors - Computer Science	SEE TABLE C2		
Bachelors - Communication, Culture & Information Technology	SEE TABLE C2		
Bachelors - Visual Studies - Visual Culture and Communication	SEE TABLE C2		
Bachelors - Interactive Digital Media (with Information)	SEE TABLE C2		
Bachelors - Commerce/Business Administration	SEE TABLE C2		
Bachelors - Management UTM	SEE TABLE C2		

	2012-13	2013-14	2014-15
ARTS & SCIENCE UNDERGRADUATE incl. UTM & UTSC - continued			
Bachelors - UTSC - Joint Programs with Centennial, Entered 2010	\$25,885	\$27,179	NA
Bachelors - UTSC - Joint Programs with Centennial, Entered 2011	\$27,117	\$28,473	\$29,897
Bachelors - UTSC - Joint Programs with Centennial, Entered 2012	\$28,409	\$29,904	\$31,399
Bachelors - UTSC - Joint Programs with Centennial, Entering 2013	NA	\$32,075	\$33,679
Bachelors - UTSC - Joint Programs with Centennial, Entering 2014	NA	NA	\$35,283
Woodsworth Certificates	\$28,409	\$32,075	\$35,283
Concurrent Teacher Education Program (CTEP)	S	EE TABLE C3	
ARTS & SCIENCE ST. GEORGE PROFESSIONAL MASTERS			
MScPlanning, Entered 2012	\$22,513	\$23,714	NA
MScPlanning, Entering 2013	NA	\$24,464	\$25,687
MScPlanning, Entering 2014	NA	NA	\$25,687
MUDS, Entered 2012	\$22,513	\$23,714	NA
MUDS, Entering 2013	NA	\$24,464	\$25,687
MUDS, Entering 2014	NA	NA	\$25,687
Master of Visual Studies, Entered 2012	\$22,513	\$23,714	NA
Master of Visual Studies, Entering 2013	NA	\$24,464	\$25,687
Master of Visual Studies, Entering 2014	NA	NA	\$25,687
MFE, Entered 2012	\$34,672	\$36,481	NA
MFE, Entering 2013	NA	\$37,231	\$39,093
MFE, Entering 2014	NA	NA	\$39,093
MPP-2 Year Program, Entered 2012	\$28,715	\$30,226	NA
MPP-2 Year Program, Entering 2013	NA	\$30,976	\$32,525
MPP-2 Year Program, Entering 2014	NA	NA	\$32,525
MIRHR (Two-Year), Entered 2012	\$25,328	\$26,669	NA
MIRHR (Two-Year), Entering 2013	NA	\$27,419	\$28,790
MIRHR (Two-Year), Entering 2014	NA	NA	\$28,790
MIRHR (12-month Advanced Standing Option)	\$37,992	\$40,717	\$42,753
MGA, Entered 2012	\$27,563	\$29,016	NA
MGA, Entering 2013	NA	\$29,766	\$31,254
MGA, Entering 2014	NA	NA	\$31,254
MScAC (Applied Computing), Entered 2012 (Note 3)	\$19,845	\$20,912	NA
MScAC (Applied Computing), Entering 2013 (Note 3)	NA	\$21,662	\$22,745
MScAC (Applied Computing), Entering 2014 (Note 3)	NA	NA	\$22,745
UTM PROFESSIONAL MASTERS			
Diploma in Investigative and Forensic Accounting (DIFA), Entered 2011	\$14,177	\$14,886	NA
Diploma in Investigative and Forensic Accounting (DIFA), Entered 2012	\$14,582	\$15,386	\$16,155
Diploma in Investigative and Forensic Accounting (DIFA), Entering 2013	Ψ14,302 NA	\$16,574	\$17,403
Diploma in Investigative and Forensic Accounting (DIFA), Entering 2014	NA NA	Ψ10,574 NA	\$17,900
MMPA, Entered 2011	\$35,743	\$37,530	Ψ17,900 NA
MMPA, Entered 2012	\$36,764	\$38,677	\$40,611
MMPA, Entering 2013	Ψ30,704 NA	\$40,530	\$42,557
MMPA, Entering 2014	NA NA	Ψ+0,330 NA	\$43,772
M. Biotechnology, Entered 2012	\$27,561	\$29,014	Ψ 4 5,772
M. Biotechnology, Entering 2013	Ψ27,501 NA	\$30,591	\$32,121
M. Biotechnology, Entering 2013 M. Biotechnology, Entering 2014	NA NA	Ψ30,391 NA	\$33,038
MScBMC, Entered 2012	\$24,499	\$25,799	Ψ33,030 NA
MScBMC, Entered 2012 MScBMC, Entering 2013	Ψ24,499 NA		\$28,648
MScBMC, Entering 2013 MScBMC, Entering 2014	NA NA	\$27,284 NA	\$28,646
	\$37,914		
Master of Management of Innovation, Entered 2012		\$39,506 \$40,356	NA \$41.966
Master of Management of Innovation, Entering 2013	NA NA	\$40,256	\$41,866
Master of Management of Innovation, Entering 2014	NA	NA	\$41,866

	2012-13	2013-14	2014-15	
UTSC PROFESSIONAL MASTERS				
Masters in Environmental Science, Entered 2011	\$27,117	\$28,473	NA	
Masters in Environmental Science, Entered 2012	\$28,409	\$29,904	\$31,399	
Masters in Environmental Science, Entering 2013	NA	\$32,075	\$33,679	
Masters in Environmental Science, Entering 2014	NA	NA	\$35,283	
DENTISTRY - UNDERGRADUATE				
DDS, Entered 2010	\$58,710	\$61,646	NA	
DDS, Entered 2011	\$58,710	\$61,646	\$64,728	
DDS, Entered 2012	\$58,710	\$61,721	\$64,807	
DDS, Entering 2013	NA	\$62,471	\$65,595	
DDS, Entering 2014	NA	NA	\$65,595	
DENTISTRY - GRADUATE				
PhD with Specialty Training				
Dental Public Health Entered 2009	\$18,296	\$19,211	NA	
Dental Public Health Entered 2010	\$18,296	\$19,211	\$20,172	
Dental Public Health Entered 2011	\$18,296	\$19,211	\$20,172	
Dental Public Health Entered 2012	\$18,296	\$19,211	\$20,172	
Dental Public Health Entering 2013	Ψ10,290 NA	\$19,211	\$20,172	
Dental Public Health Entering 2014	NA NA	NA	\$20,172	
Other Non-MOH Funded Entered 2008 ****	\$30,828	\$32,369	\$33,987	
Other Non-MOH Funded Entered 2009 ****	\$30,828	\$32,369	\$33,987	
Other Non-MOH Funded Entered 2009 Other Non-MOH Funded Entered 2010 ****	\$30,828	\$32,369	\$33,987	
Other Non-MOH Funded Entered 2010 Other Non-MOH Funded Entered 2011 ****	\$30,828	\$32,369	\$33,987	
Other Non-MOH Funded Entered 2012 ****	\$30,828	\$32,369	\$33,987	
Other Non-MOH Funded Entered 2012 Other Non-MOH Funded Entering 2013 ****	\$30,626 NA	\$32,369	\$33,987	
Other Non-MOH Funded Entering 2013 Other Non-MOH Funded Entering 2014 ****	NA NA	φ32,309 NA	\$33,987	
M.Sc with Specialty Training - Non-MOH Funded	INA	INA	φ55,967	
Dental Public Health Entered 2012 *	\$20,413	\$21,509	NA	
Dental Public Health Entering 2013 *	Ψ20,413 NA	\$21,309 \$22,259	\$23,372	
Dental Public Health Entering 2014 *	NA NA	φ22,239 NA	\$23,372	
Oral and Maxillofacial Surgery Entered 2010 ***	\$48,253	\$50,666	φ23,372 NA	
Oral and Maxillofacial Surgery Entered 2010 Oral and Maxillofacial Surgery Entered 2011 ***	\$48,253	\$50,666	\$53,199	
Oral and Maxillofacial Surgery Entered 2011 Oral and Maxillofacial Surgery Entered 2012 ***		\$50,666 \$50,741	\$53,278	
Oral and Maxillofacial Surgery Entered 2012 Oral and Maxillofacial Surgery Entering 2013 ***	\$48,253 NA			
	NA NA	\$51,491 NA	\$54,066	
Oral and Maxillofacial Surgery Entering 2014 *** Oral Pathology and Oral Medicine Entered 2011 ***			\$54,066	
Oral Pathology and Oral Medicine Entered 2011 Oral Pathology and Oral Medicine Entered 2012 ***	\$48,253	\$50,666 \$50,741	NA \$53,278	
Oral Pathology and Oral Medicine Entered 2012 Oral Pathology and Oral Medicine Entering 2013 ***	\$48,253	·	\$53,276	
Oral Pathology and Oral Medicine Entering 2013 Oral Pathology and Oral Medicine Entering 2014 ***	NA NA	\$51,491		
Other Non-MOH Funded Entered 2011 **		NA \$47,006	\$54,066 NA	
Other Non-MOH Funded Entered 2011 Other Non-MOH Funded Entered 2012 **	\$44,768 \$44,768	·		
Other Non-MOH Funded Entered 2012 Other Non-MOH Funded Entering 2013 **	\$44,768	\$47,081	\$49,435	
Other Non-MOH Funded Entering 2013 Other Non-MOH Funded Entering 2014 **	NA NA	\$47,831	\$50,223	
Utilet Noti-Wor Fullded Effelling 2014	NA	NA	\$50,223	
FORESTRY - PROFESSIONAL MASTERS				
MFC, Entered 2012	\$25,328	\$26,669	NA	
MFC, Entering 2013	Ψ25,526 NA	\$27,419	\$28,790	
MFC, Entering 2014	NA NA	Ψ27, 4 15 NA	\$28,790	
1 0, Linoling 2011	IVA	14/7	Ψ20,100	
INFORMATION - UNDERGRADUATE				
Bachelors - Interactive Digital Media (with UTM)	S	EE TABLE C2	1	
, , ,		011 ::::211 01		

JD, Entered 2011		2012-13	2013-14	2014-15
MI. Entering 2013	INFORMATION PROFESSIONAL MASTERS			
MI, Entering 2013		\$25,220	\$26.660	NΙΛ
Mil. Entering 2014	,			
Museum Studies, Entered 2012 \$23,384 \$24,628 NA \$25,612 \$26,88 Museum Studies, Entering 2013 NA \$25,612 \$26,88 Museum Studies, Entering 2014 NA NA \$27,14 Diploma of Advanced Study in Info. Studies, Entering 2013 NA \$27,419 \$28,73 Diploma of Advanced Study in Info. Studies, Entering 2014 NA NA \$27,419 \$28,73 Diploma of Advanced Study in Info. Studies, Entering 2014 NA NA \$28,79 Diploma of Advanced Study in Info. Studies, Entering 2014 NA NA \$28,79 Diploma of Advanced Study in Info. Studies, Entering 2014 NA NA \$28,79 NA \$28,79 NA \$28,79 NA \$28,79 NA \$35,980 \$37,779 NA \$36,64 \$46,53 A46,53 A46,				
Museum Studies, Entering 2013				
Museum Studies, Entering 2014 NA NA \$27,14				
Diploma of Advanced Study in Info. Studies, Entered 2012 \$25,328 \$26,669 N NA \$27,419 \$28,79 S28,79 S2				
Diploma of Advanced Study in Info. Studies, Entering 2014				
Diploma of Advanced Study in Info. Studies, Entering 2014 NA				
AW - UNDERGRADUATE				
JD, Entered 2011	Diploma of Advanced Study III IIIIO. Studies, Entering 2014	INA	INA	Ψ20,7 90
JD, Enteriang 2013	LAW - UNDERGRADUATE			
JD, Entering 2013				NA
JD, Entering 2014		\$35,980		\$39,747
LLM, Entered 2012 \$25,328 \$26,669 N LLM, Entering 2013 NA \$27,419 \$28,79 LLM, Entering 2014 NA NA \$22,749 \$28,79 LLM, Entering 2014 NA NA \$28,79 GPLLM, Entering 2012 \$39,218 \$41,254 N GPLLM, Entering 2013 NA \$42,004 \$44,10 GPLLM, Entering 2014 NA NA NA \$42,004 \$44,10 GPLLM, Entering 2014 NA NA NA \$44,00 MSL \$16,886 \$18,555 \$19,48 SJD, Entered 2010 \$16,886 \$17,730 \$18,61 SJD, Entered 2011 \$16,886 \$17,730 \$18,61 SJD, Entering 2013 NA \$17,730 \$18,61 SJD, Entering 2013 NA \$17,730 \$18,61 SJD, Entering 2013 NA \$17,730 \$18,61 SJD, Entering 2014 NA NA \$17,730 \$18,61 SJD, Entering 2014 NA NA \$17,730 \$18,61 MANAGEMENT - PROFESSIONAL MASTERS MBA, 2-Year, Entering 2014 NA \$49,118 NA NA \$49,118 NA NA \$50,50 MBA, 2-Year, Entering 2014 NA NA NA \$50,20 MBA, 3-Year, Entering 2014 NA NA NA \$50,20 MBA, 3-Year, Entering 2014 NA NA NA \$32,37 MBA, 3-Year, Entering 2014 NA NA NA \$33,237 MBA, 3-Year, Entering 2014 NA NA NA \$33,237 MBA, 3-Year, Entering 2014 NA NA NA \$33,237 MBA, 3-Year, Entering 2014 NA NA NA \$30,20 MBA, 3-Year, Entering 2014 NA NA NA \$33,237 MBA, 3-Year, Entering 2014 NA NA NA \$33,237 MBA, 3-Year, Entering 2014 NA NA NA \$33,237 MBA, 3-Year, Entering 2014 NA NA NA \$35,00 MBA, 3-Year, Entering 2014 NA NA S50,00 MBA, 3-Year, Entering 2014 NA NA NA \$35,00 MBA, 3-Year, Entering 2014 NA NA NA \$35,00 MBA, 3-Year, Entering 2014 NA NA \$35,00 MBA, 3-Year, Entering 2014 NA NA NA \$35,00 MBA, 3-Year, Entering 2014 NA NA NA \$35,00 MBA, 3-Year, Entering 2014 NA NA NA \$35,00 MBC, 20-month, Entering 2014 NA NA NA \$50,01 MCDICINE - UNDERGRADUATE Doctor of Medicine, Entered 2011 \$56,284 \$59,098 N Doctor of Medicine, Entered 2011 \$56,284 \$59,098 S62,05 Doctor of Medicine, Entered 2011 \$56,284 \$59,098 S62,05 Doctor of Medicine, Entered 2011 \$23,270 \$24,434 N R ARadiation Sciences, Entering 2013 NA \$25,259 \$26,52 Radiation Sciences, Entered 2012 \$23,270 \$24,434 N R ARadiation Sciences, Entered 2012 \$25,73 Radiation Sciences, Entered 2012				\$40,534
LLM, Entered 2012	JD, Entering 2014	NA	NA	\$40,534
LLM, Entered 2012	I AW - GRADUATE			
LLM, Entering 2013		\$25,328	\$26,669	NA
LLM, Entering 2014	,			
GPLLM, Entering 2013				
GPLLM, Entering 2013				NA
GPLLM, Entering 2014				
MSL				
SJD, Entered 2010 \$16,886 \$17,730 \$18,61 SJD, Entered 2011 \$16,886 \$17,730 \$18,61 SJD, Entered 2012 \$16,886 \$17,730 \$18,61 SJD, Entering 2013 NA \$17,730 \$18,61 SJD, Entering 2013 NA \$17,730 \$18,61 SJD, Entering 2014 NA NA \$18,61 WANAGEMENT - PROFESSIONAL MASTERS MBA, 2-Year, Entering 2013 NA \$49,118 NA NA \$18,61 MBA, 2-Year, Entering 2014 NA NA \$18,61 MBA, 2-Year, Entering 2014 NA NA \$49,118 \$50,59 MBA, 3-Year, Entering 2014 NA NA \$52,06 MBA, 3-Year, Entering 2014 NA NA \$32,195 NA \$32,195 NA \$32,195 NA \$33,237 MBA, 3-Year, Entering 2013 NA \$33,237 \$33,23 MBA, 3-Year, Entering 2013 NA \$33,237 \$33,23 MBA, 3-Year, Entering 2014 NA NA \$35,40 MF, 20-month, Entering 2014 NA NA \$48,863 \$50,81 MF, 20-month, Entering 2014 NA NA \$50,81 MF, 20-month, Entering 2014 NA NA \$50,81 MF, 20-month, Entering 2014 NA NA \$50,81 MEDICINE - UNDERGRADUATE Doctor of Medicine, Entered 2010 \$56,284 \$59,098 NA Doctor of Medicine, Entered 2011 \$56,284 \$59,917 \$62,13 Doctor of Medicine, Entered 2011 \$56,284 \$59,923 \$62,91 Doctor of Medicine, Entered 2011 \$56,284 \$59,923 \$62,91 Doctor of Medicine, Entering 2013 NA \$59,923 \$62,91 Doctor of Medicine, Entered 2011 \$23,270 \$24,434 NA Radiation Sciences, Entered 2011 \$23,270 \$24,434 NA Radiation Sciences, Entering 2013 NA \$25,259 \$25,73 Radiation Sciences, Entering 2013 NA \$25,259 \$25,75 Radiation Sciences, Entering 2013 NA \$25,259 \$25,75 Radiation Sciences, Entering 2013 NA \$25,259 \$25,75 Radiation Sciences, Entering 2013 NA \$25,259 \$26,55 Radiation Sciences, E				
SJD, Entered 2011 \$16,886 \$17,730 \$18,61 SJD, Entered 2012 \$16,886 \$17,730 \$18,61 SJD, Entering 2013 NA \$17,730 \$18,61 SJD, Entering 2014 NA \$17,730 \$18,61 SJD, Entering 2014 NA NA \$18,61 WANAGEMENT - PROFESSIONAL MASTERS MBA, 2-Year, Entered 2012 \$48,293 \$49,118 N MBA, 2-Year, Entering 2013 NA \$49,118 \$50,59 MBA, 2-Year, Entering 2014 NA NA \$52,06 MBA, 3-Year, Entered 2011 \$32,195 \$32,195 N MBA, 3-Year, Entered 2012 \$32,839 \$32,839 \$32,83 MBA, 3-Year, Entering 2013 NA \$33,237 MBA, 3-Year, Entering 2014 NA NA \$33,237 MBA, 3-Year, Entering 2014 NA NA \$33,237 MBA, 3-Year, Entering 2014 NA NA \$33,431 MF, 20-month, Entered 2012 \$46,190 \$48,113 N MF, 20-month, Entering 2014 NA NA \$48,863 \$50,81 MF, 20-month, Entering 2014 NA NA \$50,81 MEDICINE - UNDERGRADUATE Doctor of Medicine, Entered 2011 \$56,284 \$59,098 N Doctor of Medicine, Entered 2012 \$56,284 \$59,098 \$62,05 Doctor of Medicine, Entered 2011 \$56,284 \$59,098 \$62,05 Doctor of Medicine, Entered 2011 \$56,284 \$59,098 \$62,05 Doctor of Medicine, Entered 2011 \$56,284 \$59,098 \$62,05 Doctor of Medicine, Entering 2013 NA \$59,923 \$62,91 Doctor of Medicine, Entering 2014 NA NA \$62,91 Radiation Sciences, Entered 2011 \$23,270 \$24,434 N Radiation Sciences, Entered 2012 \$23,270 \$24,434 N Radiation Sciences, Entering 2013 NA \$25,559 \$26,52 Radiation Sciences, Entered 2011 \$23,270 \$24,509 \$25,73 Radiation Sciences, Entered 2013 NA \$25,559 \$26,52 Radiation Sciences, Entered 2013 NA \$25,559 \$26,52 Radiation Sciences, Entered 2013 NA \$25,559 \$26,52 Radiation Sciences, Entered 2013 NA				
SJD, Entering 2013 \$16,886 \$17,730 \$18,61 SJD, Entering 2014 NA \$17,730 \$18,61 SJD, Entering 2014 NA NA \$17,730 \$18,61 SJD, Entering 2014 NA NA \$18,61 MANAGEMENT - PROFESSIONAL MASTERS MBA, 2-Year, Entered 2012 \$48,293 \$49,118 N MBA, 2-Year, Entering 2013 NA \$49,118 \$50,59 MBA, 2-Year, Entering 2014 NA NA \$52,05 MBA, 3-Year, Entering 2014 S32,195 \$32,195 N MBA, 3-Year, Entered 2012 \$32,839 \$32,839 \$32,839 MBA, 3-Year, Entering 2013 NA \$33,237 \$33,23 MBA, 3-Year, Entering 2014 NA NA \$33,40 MF, 20-month, Entered 2012 \$46,190 \$48,113 N MF, 20-month, Entering 2013 NA \$48,863 \$50,81 MF, 20-month, Entering 2014 NA NA \$50,81 MEDICINE - UNDERGRADUATE Doctor of Medicine, Entered 2011 \$56,284 \$59,098 \$62,05 Doctor of Medicine, Entered 2012 \$56,284 \$59,098 \$62,05 Doctor of Medicine, Entered 2012 \$56,284 \$59,098 \$62,05 Doctor of Medicine, Entered 2011 \$56,284 \$59,098 \$62,05 Doctor of Medicine, Entered 2011 \$56,284 \$59,098 \$62,05 Doctor of Medicine, Entered 2012 \$56,284 \$59,098 \$62,05 Doctor of Medicine, Entering 2013 NA \$59,923 \$62,91 Doctor of Medicine, Entering 2014 NA NA \$62,91 Radiation Sciences, Entered 2011 \$23,270 \$24,434 NA Radiation Sciences, Entered 2012 \$25,73 Radiation Sciences, Entering 2013 NA \$25,259 \$26,52 Radiation Sciences, Entering 2013 NA \$25,259 \$26,652 Radiation Sciences, Entering 2013 NA \$25,259 \$26,652 Radiation Sciences, Entering 2013 NA \$25,259 \$26,52				
SJD, Entering 2013 NA \$17,730 \$18,61				\$18,617
SJD, Entering 2014				\$18,617
MBA, 2-Year, Entered 2012 \$48,293 \$49,118 N MBA, 2-Year, Entering 2013 NA \$49,118 \$50,59 MBA, 2-Year, Entering 2014 NA NA \$52,06 MBA, 3-Year, Entered 2011 \$32,195 \$32,195 N MBA, 3-Year, Entering 2013 NA \$32,839 \$32,839 \$32,839 \$32,839 MBA, 3-Year, Entering 2013 NA \$33,237 \$33,23 \$32,83 \$32,83 \$32,83 \$32,83				\$18,617
MBA, 2-Year, Entered 2012 \$48,293 \$49,118 N MBA, 2-Year, Entering 2013 NA \$49,118 \$50,59 MBA, 2-Year, Entering 2014 NA NA \$52,06 MBA, 3-Year, Entered 2011 \$32,195 \$32,195 N MBA, 3-Year, Entering 2013 NA \$32,839 \$32,839 \$32,839 \$32,839 MBA, 3-Year, Entering 2013 NA \$33,237 \$33,23 \$32,83 \$32,83 \$32,83 \$32,83	MANAGEMENT, PROFESSIONAL MAGTERS			
MBA, 2-Year, Entering 2013 NA \$49,118 \$50,59 MBA, 2-Year, Entering 2014 NA NA \$52,06 MBA, 3-Year, Entered 2011 \$32,195 \$32,195 N MBA, 3-Year, Entering 2012 \$32,839 \$32,839 \$32,839 MBA, 3-Year, Entering 2013 NA \$33,237 \$33,23 MBA, 3-Year, Entering 2014 NA NA \$35,40 MF, 20-month, Entered 2012 \$46,190 \$48,113 N MF, 20-month, Entering 2013 NA \$48,863 \$50,81 MF, 20-month, Entering 2014 NA NA \$50,81 MEDICINE - UNDERGRADUATE Doctor of Medicine, Entered 2010 \$56,284 \$59,098 N Doctor of Medicine, Entered 2011 \$56,284 \$59,098 \$62,05 Doctor of Medicine, Entered 2012 \$56,284 \$59,173 \$62,13 Doctor of Medicine, Entering 2013 NA \$59,923 \$62,91 Doctor of Medicine, Entering 2014 NA NA \$59,923 \$62,91 Radiation Sciences, Entered 2011 \$23,270 \$24,434 N Radiation Sciences, Entere		Ф40 000	£40.440	NIA
MBA, 2-Year, Entering 2014 NA NA \$52,06 MBA, 3-Year, Entered 2011 \$32,195 NA				
MBA, 3-Year, Entered 2011 \$32,195 \$32,195 N MBA, 3-Year, Entered 2012 \$32,839 \$32,839 \$32,839 MBA, 3-Year, Entering 2013 NA \$33,237 \$33,23 MBA, 3-Year, Entering 2014 NA NA \$35,40 MF, 20-month, Entered 2012 \$46,190 \$48,113 N MF, 20-month, Entering 2013 NA \$48,863 \$50,81 MF, 20-month, Entering 2014 NA NA \$50,81 MEDICINE - UNDERGRADUATE Doctor of Medicine, Entered 2010 \$56,284 \$59,098 N Doctor of Medicine, Entered 2011 \$56,284 \$59,098 \$62,05 Doctor of Medicine, Entered 2012 \$56,284 \$59,173 \$62,13 Doctor of Medicine, Entering 2013 NA \$59,923 \$62,91 Doctor of Medicine, Entering 2014 NA NA \$62,91 Radiation Sciences, Entered 2011 \$23,270 \$24,434 N Radiation Sciences, Entered 2012 \$23,270 \$24,509 \$25,73 Radiation Sciences, Entering 2013 NA \$25,259 \$26,52				
MBA, 3-Year, Entered 2012 \$32,839 \$32,839 \$32,839 MBA, 3-Year, Entering 2013 NA \$33,237 \$33,23 MBA, 3-Year, Entering 2014 NA NA \$35,40 MF, 20-month, Entered 2012 \$46,190 \$48,113 N MF, 20-month, Entering 2013 NA \$48,863 \$50,81 MF, 20-month, Entering 2014 NA NA \$50,81 MEDICINE - UNDERGRADUATE S56,284 \$59,098 N Doctor of Medicine, Entered 2010 \$56,284 \$59,098 N Doctor of Medicine, Entered 2011 \$56,284 \$59,098 \$62,05 Doctor of Medicine, Entered 2012 \$56,284 \$59,173 \$62,13 Doctor of Medicine, Entering 2013 NA \$59,923 \$62,91 Doctor of Medicine, Entering 2014 NA NA \$62,91 Radiation Sciences, Entered 2011 \$23,270 \$24,434 N Radiation Sciences, Entered 2012 \$23,270 \$24,509 \$25,73 Radiation Sciences, Entering 2013 NA \$25,259 \$26,52				\$52,U65
MBA, 3-Year, Entering 2013 NA \$33,237 \$33,237 MBA, 3-Year, Entering 2014 NA NA \$35,40 MF, 20-month, Entered 2012 \$46,190 \$48,113 N MF, 20-month, Entering 2013 NA \$48,863 \$50,81 MF, 20-month, Entering 2014 NA NA \$50,81 MEDICINE - UNDERGRADUATE Doctor of Medicine, Entered 2010 \$56,284 \$59,098 N Doctor of Medicine, Entered 2011 \$56,284 \$59,098 \$62,05 Doctor of Medicine, Entered 2012 \$56,284 \$59,173 \$62,13 Doctor of Medicine, Entering 2013 NA \$59,923 \$62,91 Doctor of Medicine, Entering 2014 NA NA \$62,91 Radiation Sciences, Entered 2011 \$23,270 \$24,434 N Radiation Sciences, Entered 2012 \$23,270 \$24,509 \$25,73 Radiation Sciences, Entering 2013 NA \$25,259 \$26,52				
MBA, 3-Year, Entering 2014 NA NA \$35,40 MF, 20-month, Entered 2012 \$46,190 \$48,113 N MF, 20-month, Entering 2013 NA \$48,863 \$50,81 MF, 20-month, Entering 2014 NA NA NA \$50,81 MEDICINE - UNDERGRADUATE Doctor of Medicine, Entered 2010 \$56,284 \$59,098 N Doctor of Medicine, Entered 2011 \$56,284 \$59,098 \$62,05 Doctor of Medicine, Entered 2012 \$56,284 \$59,173 \$62,13 Doctor of Medicine, Entering 2013 NA \$59,923 \$62,91 Doctor of Medicine, Entering 2014 NA NA \$62,91 Radiation Sciences, Entered 2011 \$23,270 \$24,434 N Radiation Sciences, Entered 2012 \$23,270 \$24,509 \$25,73 Radiation Sciences, Entering 2013 NA \$25,259 \$26,52				
MF, 20-month, Enteried 2012 \$46,190 \$48,113 N MF, 20-month, Entering 2013 NA \$48,863 \$50,81 MF, 20-month, Entering 2014 NA NA \$50,81 MEDICINE - UNDERGRADUATE Doctor of Medicine, Entered 2010 \$56,284 \$59,098 N Doctor of Medicine, Entered 2011 \$56,284 \$59,098 \$62,05 Doctor of Medicine, Entered 2012 \$56,284 \$59,173 \$62,13 Doctor of Medicine, Entering 2013 NA \$59,923 \$62,91 Doctor of Medicine, Entering 2014 NA NA \$62,91 Radiation Sciences, Entered 2011 \$23,270 \$24,434 N Radiation Sciences, Entered 2012 \$23,270 \$24,509 \$25,73 Radiation Sciences, Entering 2013 NA \$25,259 \$26,52				
MF, 20-month, Entering 2013 NA \$48,863 \$50,81 MF, 20-month, Entering 2014 NA NA \$50,81 MEDICINE - UNDERGRADUATE Doctor of Medicine, Entered 2010 \$56,284 \$59,098 N Doctor of Medicine, Entered 2011 \$56,284 \$59,098 \$62,05 Doctor of Medicine, Entered 2012 \$56,284 \$59,173 \$62,13 Doctor of Medicine, Entering 2013 NA \$59,923 \$62,91 Doctor of Medicine, Entering 2014 NA NA \$62,91 Radiation Sciences, Entered 2011 \$23,270 \$24,434 N Radiation Sciences, Entered 2012 \$23,270 \$24,509 \$25,73 Radiation Sciences, Entering 2013 NA \$25,259 \$26,52	ů –			
MF, 20-month, Entering 2014 NA NA \$50,81 MEDICINE - UNDERGRADUATE Doctor of Medicine, Entered 2010 \$56,284 \$59,098 N Doctor of Medicine, Entered 2011 \$56,284 \$59,098 \$62,05 Doctor of Medicine, Entered 2012 \$56,284 \$59,173 \$62,13 Doctor of Medicine, Entering 2013 NA \$59,923 \$62,91 Doctor of Medicine, Entering 2014 NA NA \$62,91 Radiation Sciences, Entered 2011 \$23,270 \$24,434 N Radiation Sciences, Entered 2012 \$23,270 \$24,509 \$25,73 Radiation Sciences, Entering 2013 NA \$25,259 \$26,52				
MEDICINE - UNDERGRADUATE Doctor of Medicine, Entered 2010 \$56,284 \$59,098 N. Doctor of Medicine, Entered 2011 \$56,284 \$59,098 \$62,05 Doctor of Medicine, Entered 2012 \$56,284 \$59,173 \$62,13 Doctor of Medicine, Entering 2013 NA \$59,923 \$62,91 Doctor of Medicine, Entering 2014 NA NA \$62,91 Radiation Sciences, Entered 2011 \$23,270 \$24,434 N Radiation Sciences, Entered 2012 \$23,270 \$24,509 \$25,73 Radiation Sciences, Entering 2013 NA \$25,259 \$26,52				
Doctor of Medicine, Entered 2010 \$56,284 \$59,098 N Doctor of Medicine, Entered 2011 \$56,284 \$59,098 \$62,05 Doctor of Medicine, Entered 2012 \$56,284 \$59,173 \$62,13 Doctor of Medicine, Entering 2013 NA \$59,923 \$62,91 Doctor of Medicine, Entering 2014 NA NA \$62,91 Radiation Sciences, Entered 2011 \$23,270 \$24,434 N Radiation Sciences, Entered 2012 \$23,270 \$24,509 \$25,73 Radiation Sciences, Entering 2013 NA \$25,259 \$26,52	IMF, 20-MONUM, Entering 2014	NA NA	INA	φου,οτο
Doctor of Medicine, Entered 2011 \$56,284 \$59,098 \$62,05 Doctor of Medicine, Entered 2012 \$56,284 \$59,173 \$62,13 Doctor of Medicine, Entering 2013 NA \$59,923 \$62,91 Doctor of Medicine, Entering 2014 NA NA \$62,91 Radiation Sciences, Entered 2011 \$23,270 \$24,434 N Radiation Sciences, Entered 2012 \$23,270 \$24,509 \$25,73 Radiation Sciences, Entering 2013 NA \$25,259 \$26,52	MEDICINE - UNDERGRADUATE			
Doctor of Medicine, Entered 2012 \$56,284 \$59,173 \$62,13 Doctor of Medicine, Entering 2013 NA \$59,923 \$62,91 Doctor of Medicine, Entering 2014 NA NA \$62,91 Radiation Sciences, Entered 2011 \$23,270 \$24,434 N Radiation Sciences, Entered 2012 \$23,270 \$24,509 \$25,73 Radiation Sciences, Entering 2013 NA \$25,259 \$26,52	Doctor of Medicine, Entered 2010	\$56,284	\$59,098	NA
Doctor of Medicine, Entered 2012 \$56,284 \$59,173 \$62,13 Doctor of Medicine, Entering 2013 NA \$59,923 \$62,91 Doctor of Medicine, Entering 2014 NA NA \$62,91 Radiation Sciences, Entered 2011 \$23,270 \$24,434 N Radiation Sciences, Entered 2012 \$23,270 \$24,509 \$25,73 Radiation Sciences, Entering 2013 NA \$25,259 \$26,52	Doctor of Medicine, Entered 2011			\$62,053
Doctor of Medicine, Entering 2013 NA \$59,923 \$62,91 Doctor of Medicine, Entering 2014 NA NA \$62,91 Radiation Sciences, Entered 2011 \$23,270 \$24,434 N Radiation Sciences, Entered 2012 \$23,270 \$24,509 \$25,73 Radiation Sciences, Entering 2013 NA \$25,259 \$26,52	Doctor of Medicine, Entered 2012			\$62,132
Doctor of Medicine, Entering 2014 NA NA \$62,91 Radiation Sciences, Entered 2011 \$23,270 \$24,434 N Radiation Sciences, Entered 2012 \$23,270 \$24,509 \$25,73 Radiation Sciences, Entering 2013 NA \$25,259 \$26,52	Doctor of Medicine, Entering 2013			\$62,919
Radiation Sciences, Entered 2012 \$23,270 \$24,509 \$25,73 Radiation Sciences, Entering 2013 NA \$25,259 \$26,52	Doctor of Medicine, Entering 2014		NA	\$62,919
Radiation Sciences, Entered 2012 \$23,270 \$24,509 \$25,73 Radiation Sciences, Entering 2013 NA \$25,259 \$26,52		\$23,270	\$24,434	NA
			\$24,509	\$25,734
Radiation Sciences, Entering 2014 NA \$26,52		NA		\$26,522
	Radiation Sciences, Entering 2014	NA	NA	\$26,522

	2012-13	2013-14	2014-15
MEDICINE - GRADUATE			
Health Science Graduate Diplomas	\$20,413	\$22,259	\$23,372
MSc, Occupational Therapy and Physical Therapy, Entered 2012	\$22,513	\$23,714	NA
MSc, Occupational Therapy and Physical Therapy, Entering 2013	NA	\$24,464	\$25,687
MSc, Occupational Therapy and Physical Therapy, Entering 2014	NA	NA	\$25,687
Master of Health Science excluding Biomedical Engineering, Entered 2012	\$22,513	\$23,714	NA
Master of Health Science excluding Biomedical Engineering, Entering 2013	NA	\$24,464	\$25,687
Master of Health Science excluding Biomedical Engineering, Entering 2014	NA	NA	\$25,687
Master of Health Science in Medical Radiation Sciences, 3-Year, Entered 2012	\$15,384	\$15,459	\$16,232
Master of Health Science in Medical Radiation Sciences, 3-Year, Entering 2013	NA	\$16,717	\$17,553
Master of Health Science in Medical Radiation Sciences, 3-Year, Entering 2014	NA	NA	\$17,553
Master of Health Informatics, Entered 2012	\$22,513	\$23,714	NA
Master of Health Informatics, Entering 2013	NA.	\$24,464	\$25,687
Master of Health Informatics, Entering 2014	NA	NA	\$25,687
Master of Public Health, Entered 2012	\$22,513	\$23,714	NA
Master of Public Health, Entering 2013	NA	\$24,464	\$25,687
Master of Public Health, Entering 2014	NA NA	Ψ2 1, 10 1 NA	\$25,687
MScCH, Entered 2012	\$22,513	\$23,677	Ψ20,007 NA
MScCH, Entering 2013	NA	\$24,464	\$25,687
MScCH, Entering 2014	NA NA	Ψ2+,+0+ NA	\$25,687
MD/PhD Combined Program		SEE TABLE C3	Ψ20,007
WiD/I IID Combined Frogram		DEL TABLE 03	
MUSIC - UNDERGRADUATE			
Undergraduate, Entered 2010	\$24,709	\$25,944	NA
Undergraduate, Entered 2011	\$24,709	\$25,944	\$27,241
Undergraduate, Entered 2012	\$24,709	\$26,019	\$27,320
Undergraduate, Entering 2013	NA	\$26,769	\$28,107
Undergraduate, Entering 2014	NA	NA	\$28,107
Concurrent Teacher Education Program (CTEP)		SEE TABLE C3	. ,
Operatic Perf Dip, Entered 2011	\$24,709	\$25,944	NA
Operatic Perf Dip, Entered 2012	\$24,709	\$26,019	\$27,320
Operatic Perf Dip, Entering 2013	NA	\$26,769	\$28,107
Operatic Perf Dip, Entering 2014	NA	NA	\$28,107
Advanced Certificate in Performance, Entered 2012	\$24,709	\$26,019	NA
Advanced Certificate in Performance, Entering 2013	NA	\$26,769	\$28,107
Advanced Certificate in Performance, Entering 2014	NA	NA	\$28,107
MUSIC - GRADUATE			
Mus.M., Entered 2012	\$22,513	\$23,714	NA
Mus.M., Entering 2013	NA	\$24,464	\$25,687
Mus.M., Entering 2014	NA	NA	\$25,687
Mus.D., Entered 2007 (phasing-out)	\$16,886	\$17,730	\$18,617
DMA, Entered 2010	\$16,886	\$17,730	NA
DMA, Entered 2011	\$16,886	\$17,730	\$18,617
DMA, Entered 2012	\$16,886	\$17,730	\$18,617
DMA, Entering 2013	NA	\$17,730	\$18,617
DMA, Entering 2014	NA	NA	\$18,617
NURSING - UNDERGRADUATE			
BScN, Entered 2012	\$28,409	\$29,904	NA
BScN, Entering 2013	NA	\$32,075	\$33,679
BScN, Entering 2014	NA	NA	\$35,283

	2012-13	2013-14	2014-15
NURSING - GRADUATE PROFESSIONAL			
MN, Entered 2012 (Fall 2012 and Winter 2013)	\$28,409	\$29,904	NA
MN, Entered 2013 (Fall 2013 and Winter 2014)	NA	\$32,075	\$33,679
MN, Entered 2014 (Fall 2014 and Winter 2015)	NA	NA	\$35,282
Post-Masters Nurse Practitioner Diploma Program (Part-time), Entered 2012	\$10,849	\$11,466	NA
Post-Masters Nurse Practitioner Diploma Program (Part-time), Entering 2013	NA	\$12,759	\$13,397
Post-Masters Nurse Practitioner Diploma Program (Part-time), Entering 2014	NA	NA	\$14,035
Diploma in Anaesthesia	\$22,240	\$25,289	\$27,818
Concurrent Diploma in Anaesthesia/MN	Ç	SEE TABLE C3	
OISE/UT - UNDERGRADUATE			
Bachelor of Education; Tech. & Voc. Diplomas or Certificates	\$28,409	\$32,075	\$35,283
Concurrent Teacher Education Program (CTEP)		SEE TABLE C3	+ ,
OISE/UT - GRADUATE			
Master of Teaching in Elementary and Secondary Education, Entered 2012	\$22,513	\$23,714	NA
Master of Teaching in Elementary and Secondary Education, Enterior 2013	Ψ22,515 NA	\$25,589	\$26,868
Master of Teaching in Elementary and Secondary Education, Entering 2013 Master of Teaching in Elementary and Secondary Education, Entering 2014	NA NA	Ψ25,369 NA	\$28,148
MA in Child Study, Entered 2012	\$22,513	\$23,714	φ20, 140 NA
MA in Child Study, Entered 2012 MA in Child Study, Entering 2013	·	\$25,589	\$26,868
	NA NA	φ25,569 NA	\$28,148
MA in Child Study, Entering 2014 M.Ed., Entered 2012			
	\$22,513	\$23,714	NA Coc oco
M.Ed., Entering 2013	NA NA	\$25,589	\$26,868
M.Ed., Entering 2014	NA	NA Coo coo	\$28,148
Ed.D., Entered 2010	\$22,513	\$23,639	NA COA COA
Ed.D., Entered 2011	\$22,513	\$23,639	\$24,821
Ed.D., Entered 2012	\$22,513	\$23,639	\$24,821
Ed.D., Entering 2013	NA NA	\$24,764	\$26,002
Ed.D., Entering 2014	NA	NA	\$27,240
PHARMACY - UNDERGRADUATE			
BScPhm, Entered 2010	\$28,143	\$29,550	NA
PharmD, Entered 2011	\$28,143	\$29,550	\$31,028
PharmD, Entered 2012	\$28,143	\$29,625	
PharmD, Entering 2013	NA	\$30,375	
PharmD, Entering 2014	NA	NA	
Post-baccalaureate PharmD Full-time program, Entered 2012	\$36,514	\$37,974	NA
Post-baccalaureate PharmD Full-time program, Entering 2013	NA	\$38,339	
Post-baccalaureate PharmD Full-time program, Entering 2014	NA	NA	\$40,255
Post-baccalaureate PharmD Part-time program Course Fee, Entered 2010	\$3,211.90	\$3,340.37	NA
Post-baccalaureate PharmD Part-time program Course Fee, Entered 2011	\$3,013.92	\$3,419.42	\$3,556.20
Post-baccalaureate PharmD Part-time program Course Fee, Entered 2012	\$3,042.83	\$3,164.54	
Post-baccalaureate PharmD Part-time program Course Fee, Entering 2013	NA	\$3,194.91	\$3,322.71
Post-baccalaureate PharmD Part-time program Course Fee, Entering 2014	NA	NA	\$3,354.88
BScPhm/PharmD, Entered 2012	\$36,514	\$37,974	NA
BScPhm/PharmD, Entering 2013	NA	\$38,339	
BScPhm/PharmD, Entering 2014	NA	NA	\$40,255
VINESIGN COV AND DIVINOIS TO THE TOTAL THE TOT			
KINESIOLOGY AND PHYSICAL EDUCATION - UNDERGRADUATE	#04.700	ФОГ О 4.4	N I A
BPHE & BKIN, Entered 2010	\$24,709	\$25,944	NA \$27.244
BPHE & BKIN, Entered 2011	\$24,709	\$25,944	\$27,241
BPHE & BKIN, Entered 2012	\$24,709	\$26,019	
BPHE & BKIN, Entering 2013	NA NA	\$26,769	•
BPHE & BKIN, Entering 2014	NA	NA NA	\$28,107
Concurrent Teacher Education Program (CTEP)		SEE TABLE C3	

	2012-13	2013-14	2014-15
SGS			
SGS Doctoral Stream, Entered 2010	\$16,886	\$17,730	NA
SGS Doctoral Stream, Entered 2011	\$16,886	\$17,730	\$18,617
SGS Doctoral Stream, Entered 2012	\$16,886	\$17,730	\$18,617
SGS Doctoral Stream, Entering 2013	NA	\$17,730	\$18,617
SGS Doctoral Stream, Entering 2014	NA	NA	\$18,617
SOCIAL WORK - PROFESSIONAL MASTERS			
MSW, Entered 2012	\$22,513	\$23,714	NA
MSW, Entering 2013	NA	\$24,464	\$25,687
MSW, Entering 2014	NA	NA	\$25,687
Diploma in Social Service Administration (DSSA), Entered 2012	\$16,886	\$17,805	NA
Diploma in Social Service Administration (DSSA), Entering 2013	NA	\$18,555	\$19,483
Diploma in Social Service Administration (DSSA), Entering 2014	NA	NA	\$19,483
TRANSITIONAL YEAR PROGRAM - UNDERGRADUATE			
Regular	NA	NA	NA
Extended	NA	NA	NA

General Notes:

- 1) Tuition fee increases for full-time international students continuing in program are limited to maximum 5% in 2013-14 for the normal length of a full-time program. The normal length of program is two to five years. Students who exceed the normal length of their program will be charged the same tuition as students in the final year of that program.
- 2) Tuition fee rates for each year noted above are effective May 1st. For example, the tuition fees rates for 2013-14 commence in the Summer 2013 session.
- 3) MScAC Year 2 students will pay 50% of annual fee listed above as only registered in the Fall session.

Graduate Dentistry-Specific Notes:

- * After minimum registration, i.e. in Year 3 & onwards, students are subject to the SGS doctoral stream tuition fee.
- ** After minimum registration, i.e. in Year 4 & onwards, students are subject to the SGS doctoral stream tuition fee.
- *** After minimum registration, i.e. in Year 5 & onwards, students are subject to the SGS doctoral stream tuition fee.
- *** After minimum registration, i.e. in Year 7 & onwards, students are subject to the SGS doctoral stream tuition fee.

Appendix C

TABLE C2: TUITION FEE SCHEDULE FOR INTERNATIONAL STUDENTS IN PROGRAMS WITH HIGHER FEES IN UPPER YEARS

	2012-13	2013-14	2014-15
Bachelors - Bioinformatics, 2010 Cohort (see Note 10)	\$26,534	\$27,861	NA
Bachelors - Bioinformatics, 2011 Cohort (see Note 10)	\$27,797	\$29,187	\$30,646
Bachelors - Bioinformatics, 2012 Cohort (see Note 1&4)	\$28,409	\$31,402	\$32,972
Bachelors - Bioinformatics, 2013 Cohort (see Note 1,5,11)	NA	\$32,075	\$34,542
Bachelors - Bioinformatics, 2014 Cohort (see Note 1)	NA	NA	\$35,283
Bachelors - Computer Science, 2010 Cohort (see Note 10)	\$26,534	\$27,861	NA
Bachelors - Computer Science, 2011 Cohort (see Note 10)	\$27,797	\$29,187	\$30,646
Bachelors - Computer Science, 2012 Cohort (see Note 1&4)	\$28,409	\$31,402	\$32,972
Bachelors - Computer Science, 2013 Cohort (see Note 1,5,11)	NA	\$32,075	\$34,542
Bachelors - Computer Science, 2014 Cohort (see Note 1)	NA	NA	\$35,283
Bachelors - Visual Studies - Visual Culture and Communication, 2010 Cohort (see Note 10)	\$26,534	\$27,861	NA
Bachelors - Visual Studies - Visual Culture and Communication, 2011 Cohort (see Note 10)	\$27,797	\$29,187	\$30,646
Bachelors - Visual Studies - Visual Culture and Communication, 2012 Cohort (see Note 1,4)	\$28,409	\$31,402	\$32,972
Bachelors - Visual Studies - Visual Culture and Communication, 2013 Cohort (see Note 1,5,11)	NA	\$32,075	\$34,542
Bachelors - Visual Studies - Visual Culture and Communication, 2014 Cohort (see Note 1)	NA	NA	\$35,283
Bachelors - Communication, Culture & Information Technology, 2010 Cohort (see Note 10)	\$26,534	\$27,861	NA
Bachelors - Communication, Culture & Information Technology, 2011 Cohort (see Note 10)	\$27,797	\$29,187	\$30,646
Bachelors - Communication, Culture & Information Technology, 2012 Cohort (see Note 1&7)	\$28,409	\$31,402	\$32,972
Bachelors - Communication, Culture & Information Technology, 2013 Cohort (see Note 1,8,11)	NA	\$32,075	\$34,542
Bachelors - Communication, Culture & Information Technology, 2014 Cohort (see Note 1)	NA	NA	\$35,283
Bachelors - Interactive Digital Media, 2011 Cohort (see Note 10)	\$27,797	\$29,187	\$30,646
Bachelors - Interactive Digital Media, 2012 Cohort (see Note 1&7)	\$28,409	\$31,402	\$32,972
Bachelors - Interactive Digital Media, 2013 Cohort (see Note 1,8,11)	NA	\$32,075	\$34,542
Bachelors - Interactive Digital Media, 2014 Cohort (see Note 1)	NA	NA	\$35,283
Bachelors - Commerce/Business Administration, 2010 Cohort (see Note 10)	\$29,773	\$31,262	NA
Bachelors - Commerce/Business Administration, 2011 Cohort (see Note 10)	\$30,623	\$32,154	\$33,762
Bachelors - Commerce/Business Administration, 2012 Cohort (see Note 1&2)	\$28,409	\$34,510	\$36,236
Bachelors - Commerce/Business Administration, 2013 Cohort (see Note 1,3,11)	NA	\$32,075	\$37,961
Bachelors - Commerce/Business Administration, 2014 Cohort (see Note 1)	NA	NA	\$35,283
Bachelors - Management UTM, 2010 Cohort (see Note 10)	\$26,534	\$27,861	NA
Bachelors - Management UTM, 2011 Cohort (see Note 10)	\$27,797	\$29,187	\$30,646
Bachelors - Management UTM, 2012 Cohort (see Note 1&8)	\$28,409	\$31,402	\$32,972
Bachelors - Management UTM, 2013 Cohort (see Note 1,9,11)	NA	\$32,075	\$34,542
Bachelors - Management UTM, 2014 Cohort (see Note 1)	NA	NA	\$35,283

Notes:

- 1) Students entering these programs pay the Arts & Science tuition fee in Year 1. They begin to pay the program fee in Year 2.
- 2) For the 2012 Cohort, the tuition fee for students in Year 2 of the Commerce/BBA program in 2013-14 will be \$34,510, which represents an 12.69% increase (10% plus the \$825 of international recoveries) over the 2012-13 Year 2 fee of \$30,623.
- 3) For the 2013 Cohort, the tuition fee for students in Year 2 of the Commerce/BBA program in 2014-15 will be \$37,961, which represents a 10% increase over the 2013-14 Year 2 fee of \$34,510.
- 4) For the 2012 Cohort, the tuition fee for students in Yr 2 of the CSC/Visual Studies/Bioinformatics programs in 2013-14 will be \$31,402, which represents a 12.97% increase (10% plus \$825) over the 2012-13 Yr 2 fee of \$27,797.
- 5) For the 2013 Cohort, the tuition fee for students in Yr 2 of the CSC/Visual Studies/Bioinformatics programs in 2014-15 will be \$34,542, which represents a 10% increase over the 2013-14 Yr 2 fee of \$31,402.
- 6) For the 2012 Cohort, the tuition fee for students in Yr 2 of the CCIT/Interactive Digital Media programs in 2013-14 will be \$31,402, which represents a 12.97% increase (10% plus \$825) over the 2012-13 Yr 2 fee of \$27,797.
- 7) For the 2013 Cohort, the tuition fee for students in Yr 2 of the CCIT/Interactive Digital Media programs in 2014-15 will be \$34,542, which represents a 10% increase over the 2013-14 Yr 2 fee of \$31,402.
- 8) For the 2012 Cohort, the tuition fee for students in Year 2 of the Management (UTM) program in 2013-14 will be \$31,402, which represents an 12.97% increase (10% plus \$825 international recoveries) over the 2012-13 Year 2 fee of \$27,797.
- 9) For the 2013 Cohort, the tuition fee for students in Year 2 of the Management (UTM) program in 2014-15 will be \$34,542, which represents an 10% increase over the 2012-13 Year 2 fee of \$31,402.
- 10) For the 2010 and 2011 Cohorts, tuition fees will increase by 5% relative to the previous year.
- 11) For the 2013 Cohorts, tuition fees for students in Year 1 will increase by 12.9% (10% plus the \$825 of international recoveries).
- 12) Tuition fee rates for each year noted above are effective May 1st. For example, the tuition fees for 2013-14 commence in the Summer 2013

Appendix C TABLE C3: TUITION FEE SCHEDULE FOR INTERNATIONAL STUDENTS IN COMBINED AND CONCURRENT PROGRAMS, 2013-14 and 2014-15

	2012-13	2013-14	2014-15
COMBINED PROGRAMS:			
	***	***	
BScPhm/PharmD, Entered 2012	\$36,514	\$37,974	NA
BScPhm/PharmD, Entering 2013	NA	\$38,339	\$39,872
BScPhm/PharmD, Entering 2014	NA	NA	\$40,255
Combined MD/PhD, Entered 2006	\$27,300	\$27,300	NA
Combined MD/PhD, Entered 2007	\$28,665	\$28,665	\$28,665
Combined MD/PhD, Entered 2008	\$30,098	\$30,098	\$30,098
Combined MD/PhD, Entered 2009	\$31,604	\$31,604	\$31,604
Combined MD/PhD, Entered 2010	\$33,184	\$33,184	\$33,184
Combined MD/PhD, Entered 2011	\$34,843	\$34,843	\$34,843
Combined MD/PhD, Entered 2012	\$36,585	\$36,660	
Combined MD/PhD, Entering 2013	NA	\$38,827	\$38,827
Combined MD/PhD, Entering 2014	NA	NA	\$40,768
CONCURRENT PROGRAMS:			
Concurrent Teaching Education Program (CTEP), Entered 2009	\$24,709	\$25,944	NA
Concurrent Teaching Education Program (CTEP), Entered 2010	\$25,885	\$27,179	
Concurrent Teaching Education Program (CTEP), Entered 2011	\$27,117	\$28,473	
Concurrent Teaching Education Program (CTEP), Entered 2012	\$28,409	\$29,904	
Concurrent Teaching Education Program (CTEP), Entering 2013	NA	\$32,075	\$33,679
Concurrent Teaching Education Program (CTEP), Entering 2014	NA	NA	\$35,283
Diploma in Anaesthesia/MN, Entered 2012 (Winter Diploma)	NA	\$25,289	NA
Diploma in Anaesthesia/MN, Entered 2012 (Fall/Winter MN)	\$28,409	\$29,904	NA
Diploma in Anaesthesia/MN, Entering 2013 (Winter Diploma)	NA	NA	\$27,818
Diploma in Anaesthesia/MN, Entering 2013 (Fall/Winter MN)	NA	\$32,075	\$33,679
Diploma in Anaesthesia/MN, Entering 2014 (Fall/Winter MN)	NA	NA	\$35,283

General Notes:

¹⁾ Most of the combined and concurrent programs do not currently have international students enrolled in them. In the event that they do in future, international tuition fees will be charged following the same practices as outlined in the domestic Schedule B3.